Renewable Energy: Photovoltaic Modules



210 Watts

Surpass Performance Single (Mono) - crystalline PV module

Ekarat Solar's 210 Watts PV module is produced under a stage of the art automatic assembly machines to ensure a consistency and reliability of production quality. The 210 Watts PV module is commonly used for wide range applications such as commercial building, solar power plant, telecommunication station, particularly with grid-connected systems.

High efficiency module, 14.5%, is a result of solar cell's superior power out put, which has been developed by our own solar cell factory. Moreover, other component materials are also selected to comply with international standards such as IEC 61215 and Safety Standard IEC 61730. These create a customer's confidence ensured with a manufacturing based 20 years limited warranty.



- EVA encapsulate sheet, back-sheet, and clear anodized aluminum frame are technically equipped to protect the module against all weather condition.
- Junction box with IP65 to ensure water proof and prolong lifetime operation.
- Special cable with connectors is offered as option for easy interconnection in grid-connected systems as well as stand-alone systems.
- Bypass diode included in promptly provided junction box is to prevent the power dropped by partial shading.

Electrical Characteristics

Model No.	ES1210
Maximum power (Pmax)	210 W
Power tolerance	± 3%
No. of connected cells	54
Voltage of Pmax (Vmp)	26.2 V
Current at Pmax (Imp)	8 A
Short - Circuit current (Isc)	8.5 A
Open - Circuit voltage (Voc)	33.65 V
Determination of NOCT	48.0 °C
Temperature Coefficient of Voc	-0.0968 V / °C
Temperature Coefficient of Isc	+ 2.4 mA / °C
Temperature Coefficient of power	-0.4507 % / °C
Maximum series fuse rating	15 A
Maximum voltage system	1,000 V

9/291 U.M. Tower 28th Fl., Ramkhamhaeng Rd., Suanluang, Bangkok 10250 Thailand

Renewable Energy: Photovoltaic Modules



Mechanical Characteristics

Dimension 1489 x 978 x 38 mm.

Weight 17 kg.

Dimension tolerance ± 1 mm.

Junction Box Degree of protection: IP65 and compatibility with

2.5 - 4.0 mm cross section cable size.

Diode Silicon or Schottky By - pass diode for every 18 cells connection.

Frame Anodized Aluminum.

Construction structure Front: High light transmission tempered glass with 3.20 mm thickness.

Back: Weather proof back sheet material.

Laminated Material: EVA.

Qualification and testing

ISO 9001 for qualify management system.

IEC 61215 : Crystalline silicon terrestrial PV modules— Design qualification and type approval.

IEC 61730: PV module safety qualification. To ensure a safety for users and installing operator of our products.

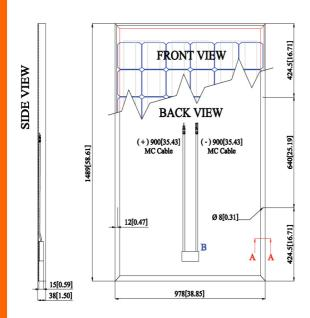
TIS 1843: Thailand Industrial Standard equivalents to IEC 61215.

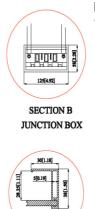




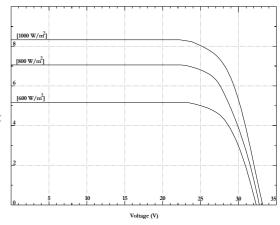


Module drawing diagram





IV - curves Irradiance 1,000 W/m 2 , 800 W/m 2 , and 600 W/m 2



Model: 210W

These data represent the performance of typical modules as measured at their out put terminals, and do not include the effect of such additional equipment as diodes or cables. The data are based on measurements made in accordance with ASTME1036-85 corrected to SRC (Standard Reporting Conditions, also known as STC or Standard Test Conditions), which are:

SECTION A-A

- Illumination of 1kW/m² (1sun) at spectral distribution of AM1.5 (ASTME892-87 global spectral irradiance);
- Cell temperature of 25°C.

9/291 U.M. Tower 28th Fl., Ramkhamhaeng Rd., Suanluang, Bangkok 10250 Thailand