

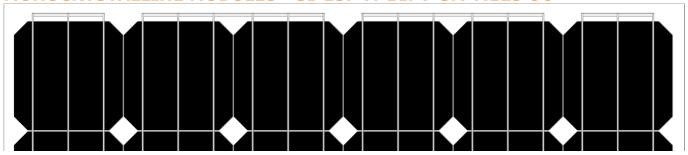
N.I.F.: ESB-54.627.278 Paseo de los Molinos, 12, Bajo 03660 – NOVELDA (Alicante) SPAIN Tel./Fax: +34 965075767

E-mail: info@solarinnova.net Website: www.solarinnova.net



### PHOTOVOLTAIC SOLAR ENERGY

#### MONOCRYSTALLINE MODULES - SI-ESF-M-BIPV-SM-M125-96





Solar Innova uses the latest materials to manufacture photovoltaic modules. Our modules are ideal for any application that uses the photoelectric effect as a clean energy source because of its minimal chemical pollution and no noise pollution. Thanks to its design, can be integrated easily into any installation.

The front of the module contains a tempered solar glass with high transmissivity, low reflectivity and low iron content.

These PV modules use high-efficiency monocrystalline silicon cells (the cells are made of a single crystal of high purity silicon) to transform the energy of sunlight into electric energy. Each cell is electrically rated to optimize the behavior of the module.

The cell circuit is laminated using EVA (Ethylene-Vinyl Acetate) as a encapsulant in combination with a tempered glass on its front and a plastic polymer (Tedlar) on the back which provides complete protection and seals against environmental agents and electrical insulation.

The junction boxes with IP67, are made from high temperature resistant plastics and containing terminals, connection terminals and protection diodes (by-pass). These modules are supplied with

symmetric lengths of cable, with a diameter of copper section of 4 mm and an extremely low contact resistance, all designed to achieve the minimum voltage drop losses.

Our modules comply with all safety requirements not only flexibility but also double insulation and high resistance to UV rays, all are suitable for use in outdoor applications. The design of these modules makes their integration in both industrial and residential buildings (one of the most emerging sectors in the photovoltaic market), and other infrastructure, simple and aesthetic.

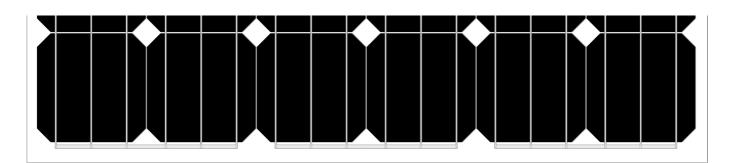
#### **WARRANTIES**

Our manufacturing plants have been prepared in accordance with the ISO 9001:2008, ISO 14001:2004 and OHSAS 18001:2007.

We have quality control divided into three elements:

- √ Regular inspections allow us to guarantee the quality of the raw material.
- ✓ Quality control in the process of our manufacturing procedures.
- ✓ Quality control of finished products, we conduct through inspections and tests of reliability and performance.

Our PV modules are certified by internationally recognized laboratories and are proof of our strict adherence to international safety standards, long term performance and overall quality of products.





Paseo de los Molinos, 12, Bajo 03660 – NOVELDA (Alicante) SPAIN Tel./Fax: +34 965075767 E-mail: info@solarinnova.net



Website: www.solarinnova.net

# PHOTOVOLTAIC SOLAR ENERGY

# **MONOCRYSTALLINE MODULES - SI-ESF-M-BIPV-SM-M125-96**

ELECTRICAL CHARACTERISTICS (STC)							
Maximum power (Pmpp)	Wp	255	260	265	270	275	
Tolerance	Wp			0 ~ + 5			
Voltage at maximum power (Vmpp)	Volts	48.91	48.99	49.07	49.46	49.54	
Current at maximum power (Impp)	Amperes	5.21	5.31	5.40	5.46	5.55	
Open circuit voltage (Voc)	Volts	60.38	60.48	60.58	61.06	61.16	
Short circuit current (Isc)	Amperes	5.59	5.63	5.64	5.72	5.75	
Maximum system Voltage (Vsyst)	Volts	600 (UL) / 1,000 (IEC)					
Diodes (By-pass)	Quantity	4					
Maximum series fuse	Amperes	15					
Efficiency (ηm)	%	15.10	15.39	15.69	15.99	16.28	
Form Factor	%		·	≥ 73	<u> </u>		

STC:		Irradiance: 1.000 W/m²	Į.	Module temperature: 25° C		Air quality: 1,5	J
------	--	------------------------	----	---------------------------	--	------------------	---

ELECTRICAL CHARACTERISTICS (NOCT)							
Maximum power (Pmpp)         Wp         188         182         185         199         202							
Voltage at maximum power (Vmpp)	Volts	44.53	44.61	45.2	45.5	45.8	
Current at maximum power (Impp)	Amperes	4.23	4.31	4.31	4.38	4.42	
Open circuit voltage (Voc)	Volts	55.19	55.28	55.3	55.4	55.5	
Short circuit current (Isc)	Amperes	4.53	4.57	4.62	4.67	4.71	

NOCT:	Irradiance: 800 W/m <sup>2</sup>	I	Air temperature: 20° C	Air quality: 1,5	ভুঙ্গ Wind speed: 1 m/s
	indulance out m/m	(4)		7 quanty 1 2/5	

	MECHANICAL CH	IARACTERISTICS		
Size	Height	1,574 mm	61.97 inches	
	Width	1,063 mm	41.85 inches	
	Thickness	30 mm	1.18 inches	
Weight	Net	20 kg	44.1 lbs	
Front	Material	High transmissivity tou	ighened glass	
	Thickness	4 ± 0.2 mm	0.16 inches	
Cells	Туре	Monocrystalline		
	Quantity	8 x 12 units		
	Size	125 x 125 mm	5 inches	
Serial connection	Quantity	96 units		
Parallel connection	Quantity	1 unit		
Encapsulation	Material	EVA		
	Grosor	0.50 ± 0.03 mm	$0.020 \pm 0.0012$ inches	
Lámina posterior	Material	TPT		
	Grosor	$0.32 \pm 0.03 \text{ mm}$	$0.013 \pm 0.0012$ inches	
Junction box	Material	PVC		
	Protección	IP67		
	Aislamiento	Frente a humedad e in	clemencias meteorológicas	
Cables	Туре	Polarized and symmetr	ric in length	
	Length	900 mm	35.4 inches	
	Section	4 mm <sup>2</sup>	0.006 inches <sup>2</sup>	
	Fastures	Low contact resistance		
	Features	Minimal losses for volta	age drop	
Connectors	Material	PVC		
	Tipo	MC4		
	Protección	IP67		

THERMAL CHARACTERISTICS					
Temperature coefficient of short circuit current a (Icc)	%/° C	+ 0.0814			
Temperature coefficient of open circuit voltage β (Voc)	%/º C	- 0.3910			
Temperature coefficient of maximum power γ (Pmpp)	%/° C	- 0.5141			
Temperature coefficient of current at maximum power (Impp)	%/º C	+ 0.10			
Temperature coefficient of voltage at maximum power (Vmpp)	%/° C	- 0.38			
NOCT (Nominal Operating Cell Temperature)	° C	+ 47 ± 2			



N.I.F.: ESB-54.627.278 Paseo de los Molinos, 12, Bajo 03660 – NOVELDA (Alicante) SPAIN Tel./Fax: +34 965075767

Tel./Fax: +34 965075767 E-mail: info@solarinnova.net Website: www.solarinnova.net



## PHOTOVOLTAIC SOLAR ENERGY

## **MONOCRYSTALLINE MODULES - SI-ESF-M-BIPV-SM-M125-96**

TOLERANCES						
Working temperature	о С	0 F	- 40 ~ + 85	- 40 ~ + 185		
Dielectric Isolation Voltage	Volt	S	3.000			
Relative humidity	% 0 ~ 100					
Wind resistance	m/s 60					
	kg/m²	Pa	245	2.400		
	lbs/feet <sup>2</sup> 491,56					
Mechanical load-bearing capacity	kg/m²	Pa	551	5.400 (IEC)		
	lbs/feet <sup>2</sup>	Pa	75,2	3.600 (UL)		
Fire resistance	Clas	е	С			

MEASUREMENTS PERFORMED IN ACCORDANCE WITH STANDARD TEST METHODS EN 60904-3 AND ASTM E1036, CORRECTED TO STANDARD TEST CONDITIONS (STC)					
Air quality/Spectral distribution AM 1.5 ASTM G173-03e1 (2,008)					
Luminous intensity/Radiation W/m <sup>2</sup> 1,000					
Cell temperature	о С	25			

MEASUREMENTS PERFORMED IN SOLAR SIMULATOR				
Class	AAA (according to IEC 60904-4)			
Power measurement uncertainty is within	± 3 %			

STRUCTURAL CHARACTERISTICS						
Cells	High efficiency cells with anti-reflective layer of Silicon Nitride.					
Electric conductors	Flat Copper (Cu) bath in a Tin (Sn) and Silver (Ag) alloy, which improves weldability.					
Welding	Of cells and drivers in sections for stress relief.					
Laminate	Composed of ultra-clear tempered glass on the front, thermostable, EVA encapsulant embedding cells and electrical insulation on the rear formed by a tedlar and polyester compound.					
Junction box	Hoses and quick connectors with anti-error. Include bypass diodes, interchangeables thanks to the wiring system has no welds, all electrical contacts are made by pressure, thus avoiding the possibility of cold welding.					

## CHARACTERISTICS OF WORK

- The power of solar cells vary in the output of the production process. The different power specifications of these modules reflect this dispersion.
- Cells during the early months of light exposure, may experience a degradation photonics could decrease the value of the maximum power of the module up to 3 %.
- The cells, in normal, operating conditions, reach a temperature above the standard measurement conditions of the laboratory. The NOCT is a quantitative measure of the increase. NOCT measurement is performed under the following conditions: radiation of  $0.8 \text{ kW/m}^2$ , temperature  $20^{\circ}$  C and wind speed of 1 m/s.
- The electrical data reflects typical values of the modules and laminates as measured at the output terminals at the end of the manufacturing process.

WARRANTIES						
Manufacturing defects	Years	12				
Dorformanco	Minimal Rated Power	90 % at 10 years,				
Performance	%/Years	80 % at 25 years.				

CERTIFICATES						
ISO	C€					
IEC	C		UL 1703			

#### **JTER SURFACE**

pid solidification



#### SOLAR INNOVA GREEN TECHNOLOGY, S.L.

N.I.F.: ESB-54.627.278
Paseo de los Molinos, 12, Bajo
03660 - NOVELDA (Alicante) SPAIN
Tel./Fax: +34 965075767
E-mail: info@solarinnova.net
Monocrystalline

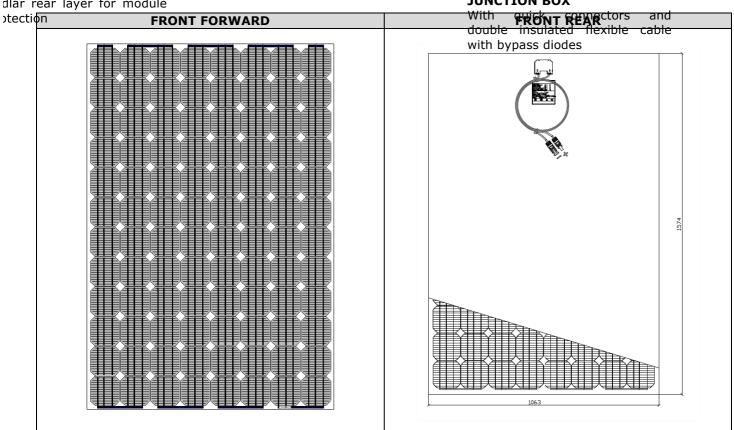
Website: www.solarinnova.net

Monocrystalline

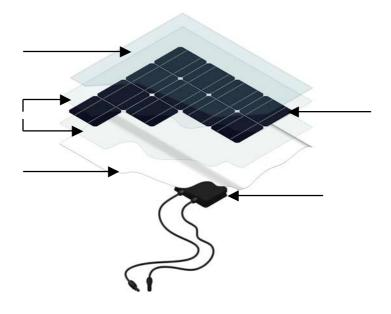


### PHOTOVOLTAIC SOLAR ENERGY

dlar rear layer for module



## **CONSTRUCTION DETAILS**





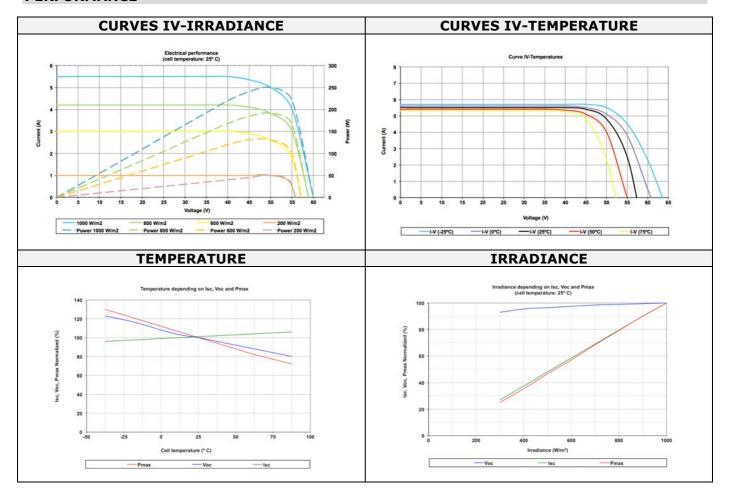
N.I.F.: ESB-54.627.278
Paseo de los Molinos, 12, Bajo
03660 – NOVELDA (Alicante) SPAIN
Tel./Fax: +34 965075767
E-mail: info@solarinnova.net



Website: www.solarinnova.net

# PHOTOVOLTAIC SOLAR ENERGY **MONOCRYSTALLINE MODULES - SI-ESF-M-BIPV-SM-M125-96**

### **PERFORMANCE**





Paseo de los Molinos, 12, Bajo 03660 – NOVELDA (Alicante) SPAIN Tel./Fax: +34 965075767 E-mail: info@solarinnova.net

Website: www.solarinnova.net



# PHOTOVOLTAIC SOLAR ENERGY

# **MONOCRYSTALLINE MODULES - SI-ESF-M-BIPV-SM-M125-96**

### **PACKAGING AND TRANSPORT**



Box (each big pallet add 16 pieces solar modules by 8 boxes)	Size	1,625 x 1,150 x 2,110 mm (20' GP) 1,625 x 1,150 x 2,500 mm (40' HC)
	Panels	38 pcs/pallet (20' GP) 44 pcs/pallet (40' HC)
	Weight (Empty)	145 kg (20' GP) 240 kg (40' HC)



Container 20' GP	Size	5.898 x 2.352 x 2.393 m 20' x 8' x 8'6"
	Panels	228 pcs
	Pallets	6 pcs
	Weight (Net)	25 kg x 38 pcs + 145 kg = 1,095 kg
	Weight (Gross)	1,095 kg x 6 pallets = 6,570 kg



Container 40' GP	Size	12.025 x 2.352 x 2.393 m 40' x 8' x 8'6"
	Panels	616 pcs
	Pallets	14 pcs
	Weight (Net)	25 kg x 44 pcs + 240 kg = 1,340 kg
	Weight (Gross)	1,340 kg x 14 pallets = 18,760 kg