WE MAKE SOLAR ENERGYMORE EFFICIENTAND SIMPLE!



ESM60-156 POLYCRYSTALLINE SOLAR MODULE



High module conversion efficiency, through superior manufacturing technology




Easy installation and handling for various applications



Entire module certified to withstand high wind loads (2400 Pa) and snow loads (5400 Pa)



ISO9001,OHSAS18001, ISO14001





An EverExceed high-power residential solar module isan aesthetic addition to most roofs

ENGINEERING EXCELLENCE

The perfect combination of high performance and design

ADVANCEDAESTHETICS

Has an elegant appearance that blends beautifully with your home roof line

DURABLE

Provides long life and enhanced cell performance

HIGH PERFORMANCE

Uses advanced surface texturing to improve efficiency



EverExceed PV modules offer BTS-leading performance for a variety of applications

Power your application

When you choose EverExceed ,you get more well-engineered products, you also get our proven reliability, outstanding customer service and the assurance of our 25-year limited warranty

ESM60-156



60 Watt

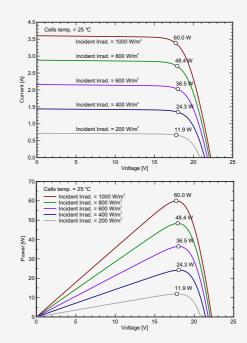
Electrical	Characteristics
LICCUICA	onaracteristics

Type of Cell	Polycrystalline silicon
Cell Size(mm)	156mm
Module Efficiency	14.21%
Cell Configuration	36(4x9)
Size of module (mm)	630x670x30mm
Weight per piece (Kg)	4.7Kg
Maximum power (Wp)	60W
Maximum power voltage (V)	18.2V
Maximum power current (A)	3.3A
Open circuit voltage (V)	22.2V
Short circuit current (A)	3.56A
Tolerance of Pmax	0~+5W

Standard Operating Conditions

Maximum system voltage (V)	1000V
Temperature coefficients of Isc (%)	0.053%/°C
Temperature coefficients of Voc (%)	-0.33%/°C
Temperature coefficients of Pm (%)	-0.42%/°C
NOCT(°C)	45°C±2℃
Temperature range	-40°C to +85°C
Surface maximum load capacity	60m/s (200kg/sq.m)
Series fuse rating	6A

Characteristics(Module I-V Graph 60W)



STC: Irradiance 1000W/m²,Module temperature 25°C,AM1.5 spectrum.

Other	Characteristics
Junction	box type

Junction box type	lp65 rated	
Connectors and cables type	2.5mm ²	
Length of cables (mm)	450mm	
Frame (material, corners, etc.)	Anodized aluminum alloy	
Glass High transmissivity 3.2 mm toughened		
FF (%)	≥75.99%	

QUALIFICATIONS

IEC.	4	VE
CE	EMC	150 1911

IEC 61215 IEC 61730 RoHS



10 years material and workmanship guarantee

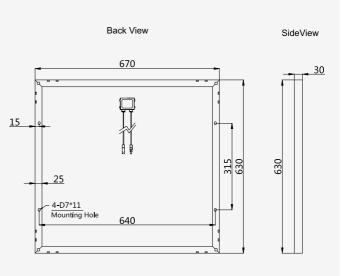
95% power output guarantee for 5 years 90% power output guarantee for 10 years 80% power output guarantee for 25 years

EverExceed will not accept responsibility for damage caused to other equipment

Contact EverExceed to receive our latest product information

5 -year
95% power
10 -year
90% output
25 -year
80% power

Dimension



©Copyright 2017 EverExceed Corporation

www.everexceed.com