Q.PEAK-G4.1 290-310

LITTLE LITTLE

Q.ANTUM SOLAR MODULE

The new high-performance module Q.PEAK-G4.1 is the ideal solution for all applications thanks to its innovative cell technology Q.ANTUM. The world-record cell design was developed to achieve the best performance under real conditions – even with low radiation intensity and on clear, hot summer days.



LOW ELECTRICITY GENERATION COSTS

Higher yield per surface area, lower BOS costs, higher power classes, and an efficiency rate of up to 18.9%.

INNOVATIVE ALL-WEATHER TECHNOLOGY

Optimal yields, whatever the weather with excellent low-light and temperature behavior.



ENDURING HIGH PERFORMANCE

Long-term yield security with Anti LID technology, Anti PID Technology¹, Hot-Spot Protect and Traceable Quality Tra.Q[™].



EXTREME WEATHER RATING

High-tech aluminum alloy frame, certified for high snow (5400 Pa) and wind loads (4000 Pa) regarding IEC.



MAXIMUM COST REDUCTIONS

Up to 10% lower logistics costs due to higher module capacity per box.



A RELIABLE INVESTMENT

Inclusive 12-year product warranty and 25-year linear performance guarantee².

THE IDEAL SOLUTION FOR:



Rooftop arrays on residential buildings



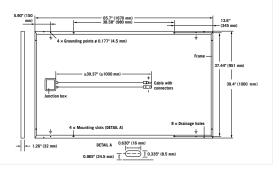


- APT test conditions according to IEC/TS 62804-1:2015, method B (-1500V, 168h)
 See data short on more
- ² See data sheet on rear for further information.



MECHANICAL SPECIFICATION

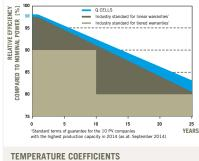
Format	65.7 in × 39.4 in × 1.26 in (including frame) (1670 mm × 1000 mm × 32 mm)
Weight	40.8 lbs (18.5 kg)
Front Cover	0.13in (3.2 mm) thermally pre-stressed glass with anti-reflection technology
Back Cover	Composite film
Frame	Black anodised aluminum
Cell	6×10 monocrystalline Q.ANTUM solar cells
Junction box	2.60-3.03 in × 3.54-4.53 in × 0.59-0.75 in (66-77 mm × 90-115 mm × 15-20 mm), Protection class ≥ IP67, with bypass diodes
Cable	4 mm ² Solar cable; (+) \geq 39.37 in (1000 mm), (-) \geq 39.37 in (1000 mm)
Connector	Multi-Contact MC4, IP68



ELECTRICAL CHARACTERISTICS POWER CLASS 290 295 300 305 310 MINIMUM PERFORMANCE AT STANDARD TEST CONDITIONS, STC1 (POWER TOLERANCE +5W / -0W) Power at MPP¹ P_{MPP} 290 295 300 305 310 [W] 9.91 Short Circuit Current¹ [A] 9.63 9.70 9.77 9.84 Isc Minimum **Open Circuit Voltage**¹ V_{oc} [V] 39.19 39.48 39.76 40.05 40.33 **Current at MPP** [A] 9.07 9.17 9.26 9.35 9.44 IMPP Voltage at MPP V_{MPP} [V] 31.96 32.19 32.41 32.62 32.83 Efficiency¹ [%] ≥17.4 ≥17.7 ≥18.0 ≥18.3 ≥18.6 η MINIMUM PERFORMANCE AT NORMAL OPERATING CONDITIONS, NMOT² [W] Power at MPP 216.4 220.1 223.9 227.6 231.3 P_{MPP} **Short Circuit Current** [A] 7.76 7.82 7.87 7.93 7.99 Isc **Open Circuit Voltage** [V] V_{oc} 36.87 37.14 37.41 37.68 37.95 Mini **Current at MPP** [A] 7.12 7.20 7.28 7.35 7.43 I_{MPP} [V] Voltage at MPP V_{MPP} 30.39 30.58 30.76 30.94 31.12

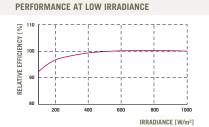
¹Measurement tolerances P_{MPP} ± 3%; I_{SC}, V_{OC} ± 5% at STC: 1000 W/m², 25 ± 2 °C, AM 1.5G according to IEC 60904-3 · ²800 W/m², NMOT, spectrum AM 1.5G

Q CELLS PERFORMANCE WARRANTY



At least 98 % of nominal power during first year. Thereafter max. 0.6 % degradation per year. At least 92.6 % of nominal power up to 10 years. At least 83.6 % of nominal power up to 25 years.

All data within measurement tolerances. Full warranties in accordance with the warranty terms of the Q CELLS sales organization of your respective country.



Typical module performance under low irradiance conditions in comparison to STC conditions (25°C, 1000 W/m2).

Temperature Coefficient of Isc	α	[%/K]	+0.04	Temperature Coefficient of V_{oc}	β	[%/K]	-0.28	
Temperature Coefficient of \mathbf{P}_{MPP}	Y	[%/K]	-0.39	Normal Module Operating Temperature	NMOT	[° F]	109 ±5.4 (43 ±3°C)	
PROPERTIES FOR SYSTEM	DESIGN							
Maximum System Voltage V _{sys}	[V]	1000 (IE	C) / 1000 (UL)	Safety Class	П			
Maximum Series Fuse Rating	[A DC]		20	Fire Rating	C (IEC) / TYPE 1 (UL)			
Max. Design Load, Push / Pull ²	[lbs/ft²]	75 (3600 Pa)	/ 55 (2667 Pa)	Permitted module temperature on continuous duty	ature -40°F up to +185°F (-40°C up to +85°C)			
Max. Test Load, Push / Pull ²	[lbs/ft²]	113 (5400 Pa)	/ 84 (4000 Pa)	² see installation manual				
QUALIFICATIONS AND CERTIFICATES				PACKAGING INFORMATION				
UL 1703; VDE Quality Tested; CE-compliant; IEC 61215:2016; IEC 61730:2016, application class A				Number of Modules per Pallet			32	
				Number of Pallets per 53' Container	30			
\wedge cc				Number of Pallets per 40' Container			26	
		S		Pallet Dimensions ($L \times W \times H$)		68	.7 in × 45.3 in × 46.1 in	

Pallet Weight 1396 lbs (633 kg) NOTE: Installation instructions must be followed. See the installation and operating manual or contact our technical service department for further information on approved installation and use of this product.

Hanwha Q CELLS America Inc.

300 Spectrum Center Drive, Suite 1250, Irvine, CA 92618, USA | TEL +1 949 748 59 96 | EMAIL inquiry@us.q-cells.com | WEB www.q-cells.us

 $68.7 \text{ in} \times 45.3 \text{ in} \times 46.1 \text{ in}$ $(1745 \,\text{mm} \times 1150 \,\text{mm} \times 1170 \,\text{mm})$