YLM 60 CELL



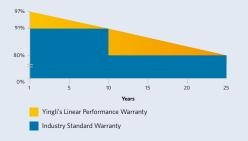


19.9% CELL EFFICIENCY

10 YEAR PRODUCT WARRANTY

O-5W POWER TOLERANCE

25 Years Linear Warranty



IMPROVED POWER NEVER SETTLE FOR LESS

Choosing the best P-type monocrystalline cells, YLM series modules are making the best out of your system. Trust in the expertise of Yingli and well proven technology.

High Power Density

High conversion efficiency and more power output per square meter.

Durability

Durable PV modules, independently tested for harsh environmental conditions such as exposure to salt mist, ammonia and known PID risk factors.



Advanced Glass

Our high-transmission glass features a unique anti-reflective coating that directs more light on the solar cells, resulting in a higher energy yield.



PID Resistant

Tested in accordance to the standard IEC 62804, our PV modules have demonstrated resistance against PID (Potential Induced Degradation), which translates to security for your investment.

Performance Modelling

For those interested in obtaining panel performance modeling files for system energy yield simulation, please contact Yingli at simulation@yingliamericas.com.

Qualifications & Certificates

UL1703, ISO 9001:2008, ISO 14001:2004, BS OHSAS 18001:2007, PV Cycle, SA 8000









YINGLISOLAR.COM

YLM 60 CELL

ELECTRICAL PERFORMANCE

Electrical parameters at Standard Test Conditions (STC)							
Module type			YLxxxD-30b (xxx=P _{max})				
Power output	P _{max}	w	290	285	280	275	270
Power output tolerances	ΔP_{max}	w	0/+5				
Module efficiency	η"	%	17.7	17.4	17.1	16.8	16.5
Voltage at P _{max}	V _{mpp}	v	31.9	31.7	31.4	31.2	30.9
Current at P _{max}	I _{mpp}	А	9.08	9.00	8.91	8.82	8.73
Open-circuit voltage	V _{oc}	v	39.9	39.6	39.3	38.9	38.6
Short-circuit current	I _{sc}	А	9.45	9.41	9.38	9.34	9.31

STC: 1000W/m² irradiance, 25°C cell temperature, AM1.5g spectrum according to EN 60904-3. Average relative efficiency reduction of 3.0% at 200W/m² according to EN 60904-1.

Electrical parameters at Nominal Operating Cell Temperature (NOCT)							
Power output	P _{max}	w	211.5	207.9	204.2	200.6	196.9
Voltage at P _{max}	V _{mpp}	v	29.1	28.9	28.7	28.4	28.2
Current at P _{max}	I mpp	А	7.26	7.20	7.13	7.06	6.98
Open-circuit voltage	V _{oc}	v	36.8	36.6	36.3	35.9	35.6
Short-circuit current	I _{sc}	А	7.64	7.61	7.58	7.55	7.53

NOCT: open-circuit module operation temperature at 800W/m² irradiance, 20°C ambient temperature, 1m/s wind speed.

THERMAL CHARACTERISTICS

Nominal operating cell temperature	NOCT	°C	46 +/- 2	
Temperature coefficient of P _{max}	Y	%/°C	-0.42	
Temperature coefficient of V_{oc}	β _{voc}	%/°C	-0.32	
Temperature coefficient of I _{sc}	α_{lsc}	%/°C	0.05	

OPERATING CONDITIONS

Max. system voltage	1000V _{DC}
Max. series fuse rating	15A
Limiting reverse current	15A
Operating temperature range	-40°C to 85°C
Max. static load, front (e.g., snow)	5400Pa
Max. static load, back (e.g., wind)	2400Pa
Max. hailstone impact (diameter / velocity)	25mm / 23m/s
Moudle fire performance	Туре 1

CONSTRUCTION MATERIALS

Front cover (material / thickness)	low-iron tempered glass / 3.2mm		
Cell (quantity / material / dimensions / number of busbars)	60 / monocrystalline silicon / 156.75mm x 156.75mm(+/-0.25) / 4 or 5		
Frame (material)	anodized aluminum alloy		
Junction box (protection degree)	≥ IP67		
Cable (length / cross-sectional area)	1000mm / 4mm ²		
Plug connector (type / protection degree)	MC4 / IP68 or YT08-IS / IP67 or Amphenol H4 / IP68 or Forsol SIKE4/ IP68 or Renhe RH05-6 / IP67		

• Due to continuous innovation, research and product improvement, the specifications in this product information sheet are subject to change without prior notice. The specifications may deviate slightly and are not guaranteed.

• The data do not refer to a single module and they are not part of the offer, they only serve for comparison to different module types.

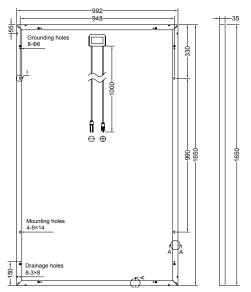
GENERAL CHARACTERISTICS

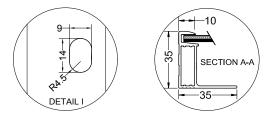
1650mm/992mm/35mm		
18.5kg		

PACKAGING SPECIFICATIONS

Number of modules per pallet	30		
Number of pallets per 40' container	28		
Packaging box dimensions (L / W / H)	1700mm / 1135mm / 1165mm		
Box weight	588kg		

Unit: mm





Warning: Read the Installation and User Manual in its entirety before handling, installing, and operating Yingli Solar modules.

Yingli Partners:



info@yingliamericas.com

YINGLISOLAR.COM | NYSE:YGE © Yingli Green Energy Holding Co., Ltd.

Yingli Green Energy Americas

DS_YLM60CELL-30b_35mm_US_EN_20170724_V04

Yingli, Yingli Solar and the Yingli Logo are trademarks/registered trademarks of Yingli Energy (China) Company Ltd. Corp/Its affiliated companies in the U.S. and elsewhere. All rights reserved. The specifications in this datasheet are not guaranteed and are subject to change without prior notice.