



6FM80A/G (12V80Ah)

LONGWAY® Standard battery is design for a general purpose by KaiYing Power. 6FM80G is a general purpose battery up to 8 years in float service or more than 260 cycles at 100% discharge in cycle service. As with all **LONGWAY®** batteries, all are rechargeable highly efficient, leak proof and maintenance free.





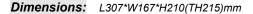


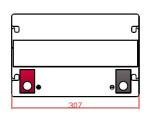


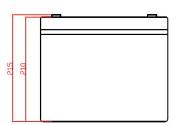



Specifications:

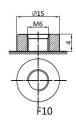
Cells per Unit	6
Normal Voltage	12V
Capacity	80Ah@10Hr-rate to 1.80V per cell@25°C
Weight	Approx.(25±3%)kg(55.12bs)
Maximum Discharge Current	800A(5sec)
Internal Resistance	Approx. 6.5mΩ full charged @25°C
Operating Temperature Range	Discharge: -20℃~60℃
	Charge: 0°C~50°C
	Storage: -20°C~60°C
Nominal Operating Temperature Range	25℃±3℃
Float Charging Voltage	13.7~13.9VDC/unit Average @25°C
Maximum Charging Current	24A
Equalization and Cycle Service	14.4V~15.0VDC/unit Average @ 25°C
Self Discharge	LONGWAY Valve Regulated Lead Acid (VRLA) batteries can be stored
	for more than 6 months at 25°C. Self-discharge ratio less than 3%
	per month at 25℃. Please charge batteries before using.
Terminal	Terminal F10
Container Material	ABS(UL94-HB)
	*Flammability resistance of (UL94-V0) can be available upon request











Constant Current Discharge Characteristics (A, 25 °C)

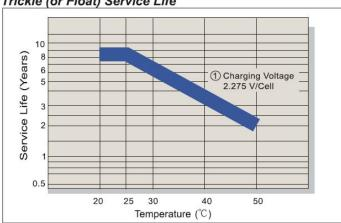
F.V/TIME	5min	10min	15min	30min	60min	2h	3h	5h	8h	10h	20h
9.60	238.4	196.8	154.6	94.0	52.0	31.3	23.5	15.1	9.74	8.12	4.26
9.90	231.2	190.9	151.5	92.1	51.0	31.1	23.4	15.0	9.70	8.08	4.24
10.2	226.5	187.0	148.4	90.2	49.9	30.8	23.2	14.9	9.66	8.05	4.23
10.5	213.4	181.1	143.7	87.4	48.4	30.5	23.0	14.7	9.63	8.02	4.21
10.8	195.5	175.7	141.0	85.7	47.4	30.2	22.7	14.6	9.60	8.00	4.20

Constant Power Discharge Characteristics (Watt, 25 °C)

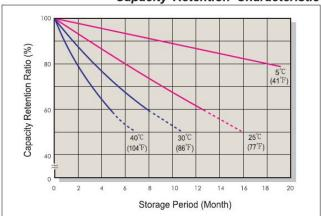
F.V/TIME	5min	10min	15min	30min	60min	2h	3h	5h	8h	10h	20h
9.60	2575	2149	1716	1055	593	362	277	179	116.9	97.0	51.2
9.90	2497	2085	1663	1034	581	360	276	178	116.4	96.5	50.9
10.2	2446	2042	1629	1012	569	357	273	176	115.9	96.1	50.7
10.5	2304	1977	1578	981	551	353	270	174	115.5	95.8	50.6
10.8	2111	1919	1548	962	541	350	267	172	115.2	95.5	50.4



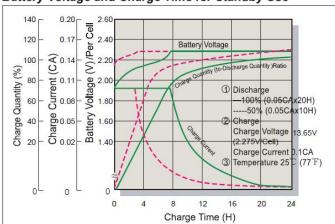
Trickle (or Float) Service Life



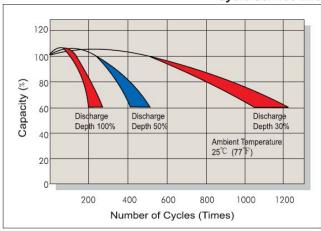
Capacity Retention Characteristic



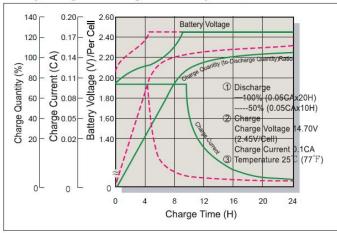
Battery Voltage and Charge Time for Standby Use



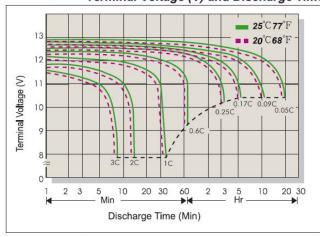
Cycle Service Life



Battery Voltage and Charge Time for Cycle Use



Terminal Voltage (V) and Discharge Time



Charging Procedures

Application	CI	Max. Charge			
Application	Temperature	ure Set Point Allowable Range		Current	
Cycle Use	25°C(77°F)	2.45	2.40~2.50	0.050	
Standby	25°C(77°F)	2.275	2.25~2.30	0.25C	

Discharge Current VS. Discharge Voltage

Final Discharge Voltage V/cell	1.75	1.70	1.65	1.60
Discharge Current (A)	0.2C>(A)	0.2C<(A) <0.5C	0.5C<(A) <1.0C	(A)>1.0C

KaiYing Power Supply & Electrical Equip Co., Ltd.

Address: KaiYing Industrial Park, ChengXiang Town, Anxi, Quanzhou, Fujian China

Tel:86-595-68782266 Fax: 86-0595-68782222

Website: www.longwaybattery.com Email: Sales@longwaybattery.com