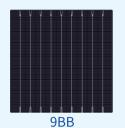



320-345 Watt LS-M120

Half-Cell MBB MONO PERC MODULE







KEY FEATURES



Multi Busbar Solar Cell

Stronger current collection ability, Special circuit design with much lower hot spot temperature;



Module efficiency up to 20.45%

Half cell structure brings low resistance characteristic, higher lifetime generating capacity, simultaneously lower annual power attenuation;



PID Resistant

Excellent PID resistance at 96 hours (85°C/85%) test, and also can be improved to meet higher standards for the particularly harsh environment;



Low-Light Performance

Excellent power generation performance under Low-Light condition due to multi busbar; better shading response benefit from half cell module;



Anti-Crack

Excellent anti-microcracking performance with more balanced interior stress;

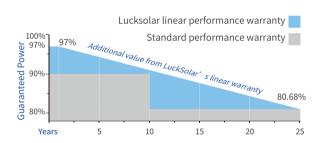


Strength and Durability

Certified for 5400Pa snow and 2400Pa loads test;

Linear Performance Warranty

12 Years Product Warranty · 25 Years Linear Power Warranty



Product And Quality Certifications

ISO 9001:2008 ISO 14001:2004 OHSAS 18001:2007











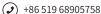




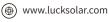




Luck Solar is the world's leading green energy provider, committed to making clean energy illuminate every corner of the world. We strive to provide high-efficiency, high-quality and low-cost clean energy solutions. Luck Solar insists on continuous innovation around customer needs. We invest heavily in technology research, and promotes green energy in the world.







ELECTRICAL SPECIFICATIONS Module Type LS-M120-320 LS-M120-325 LS-M120-330 LS-M120-335 LS-M120-340 LS-M120-345 NOCT **Testing Condition** NOCT STC NOCT STC NOCT NOCT STC STC NOCT STC STC Rated output (Pmp/Wp) 320 238.55 325 242.58 330 245.85 335 249.92 340 253.23 345 257.34 Rated voltage (Vmp/V) 33.06 30.90 33.44 31.30 33.80 34.16 32.00 34.52 32.30 34.88 32.30 31.60 Rated current (lmp/A) 9.68 7.72 9.72 7.75 9.76 7.78 9.81 7.81 9.85 7.84 9.89 7.84 37.60 Open circuit voltage (Voc/V) 39.85 37.10 40.15 37.30 40.44 40.71 37.80 40.98 38.10 41.25 38.30 Short circuit current (Isc/A) 10.12 8.19 10.16 8.22 10.20 8.25 10.24 8.28 10.28 8.31 10.32 8.34 Module efficiency (%) 18.96% 19.26% 20.45% 19.56% 19.85% 20.15% Power Tolerance (W) 0~+5 0~+5 0~+5 0~+5 0~+5 0~+5

Standard Test Condition(STC): Irradiance 1000W/m², Cell Temperature 25°C, AM1.5 Nominal Operating Cell Temperature(NOCT): Irradiance 800W/m², Ambient Temperature 20°C, AM1.5, Wind Speed 1m/s

TEMPERATURE CHARACTERISTICS

NOCT Temperature	44°C ±2°C
Temprature Coefficient (Pmax)	-0.38%/°C
Temprature Coefficient (Voc)	-0.30%/°C
Temprature Coefficient (Isc)	0.06%/°C

MAXIMUM RATINGS

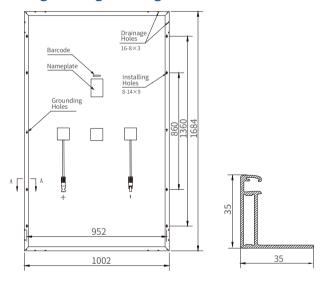
Maximum system voltage (IEC)	1500V DC
Snow/Wind	5400Pa/2400Pa
Operating Temperature	-40°C ~ +85°C
Maximum series fuse rating	20A

MECHANICAL SPECIFICATIONS

Cell Type	12BB/9BB MONO 158.75×79.375mm
No. of Cells	120 (12×10)
Dimensions	1684×1002×35mm
Weight	19.0kg
Glass	3.2mm, Low Iron Tempered Glass
Frame	Anodized Aluminium Alloy (silver or black)
Junction Box	IP67/IP68, 3 diodes
Output Cables	4mm², (+)300mm, (-) 300mm or Customized Length
Connector type	MC4 compatible

ENGINEERING DRAWINGS

Engineering Drawings

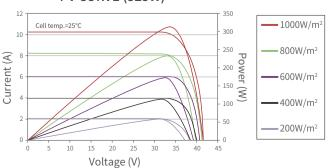


PACKING CONFIGURATIONS

Per Pallet	30 Pcs
Per 20' GP Container	360 Pcs
Per 40' HQ Container	910 Pcs

CURVE & TEMPERATURE DEPENDENCE

I-V CURVE (325W)



Current-Voltage curves (325W)

