# Puma Series



# **Superior Performance and Reliability**

Shingled technology eliminates traditional ribbon connection with shingles connected in series. By removing the soldered ribbons, the active area of the module is improved and thermal stresses are reduced – resulting in exceptional efficiency and reliability over standard interconnections.

# **Key Benefits**



Higher yield per surface area



Higher yield in hot climate



Low LCOE



Higher Light Conversion



25 Years Limited Product Warranty



Low Resistive Losses





Outstanding performance under extreme heat as well as low intensity solar radiation

# **Pmax**

Industry leading low Pmax thermal coefficient



Positive Tolerance

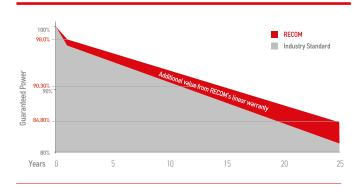


100 % electroluminescence tested

#### Tests. Certifications and Warranties

Standard Tests	IEC 61215, IEC 61730
Factory Quality Tests	ISO 9001: 2015, ISO 14001: 2015
Certifications	Conformity to CE, PV CYCLE
Insurance	Product liability insurance provided by Allianz
Wind and Snow Loads Testing	Module certified to withstand extreme wind (2400 Pascal) and snow loads (5400 Pascal)
Power Tolerance	Guaranteed +0%/+5% (STC condition)
Warranties	<ul> <li>25-year limited product warranty</li> <li>15-year manufacturer warranty on 90.30% of the nominal performance</li> <li>30-year transferable linear power output warranty</li> </ul>

# **Linear Performance Warranty**



First Year Output ≥ 98.0%

2-25 Year Decline

ear | ≤ 0.55%

25 Year Output

≥ 84.80%

# **Electrical Characteristics**

POWER CLASS (1)			450		455		460	
Testing Condition			STC	NMOT	STC	NMOT	STC	NMOT
Maximum Power	Pmax	[Wp]	450	339	455	343	460	346
Maximum Power Voltage	Vmp	[V]	40,3	38,4	40,5	38,6	40,7	38,8
Maximum Power Current	lmp	[A]	11,17	8,82	11,23	8,87	11,30	8,93
Open Circuit Voltage	Voc	[V]	48,8	46,5	49,0	46.7	49,2	46.9
Short Circuit Current	Isc	[A]	11,90	9.59	11,95	9.63	11,99	9.66
Module Efficiency	Eff	[%]	20,0		20,3		20,5	
Maximum Series Fuse	<b>I</b> R	[A]			2	0		
Maximum System Voltage	Vsys	[V]	1000 V DC (IEC) / 1500 V DC (IEC)					

- (1) Measurement Tolerances: Pmax (± 3%), Isc & Voc (± 5%) Power Classification 0/+5W
  (2) STC (Standard Testing Condition): Irrandiance 1000W/m², Cell Temperature 25°C, AM 1.5
  (3) NMOT (Nominal Operating Module Temperature): Irrandiance 800W/m², NMOT, Ambient Temperature 20°C, AM 1.5, Wind Speed 1m/s

#### Bi Facial Output (4)

POWER CLASS			450		455		460	
			Pmax[Wp]	Eff [%]	Pmax[Wp]	Eff [%]	Pmax[Wp]	Eff [%]
	+5	[%]	472,5	21.0%	477,8	21,3%	483,0	21,5%
Power	+10	[%]	495,0	22,1%	500,5	22,3%	506,0	22,5%
with Backside Gain	+15	[%]	517,5	23,1%	523,3	23,3%	529,0	23,6%
	+20	[%]	540,0	24,1%	546,0	24,3%	552,0	24,6%
	+25	[%]	562,5	25,1%	568,8	25,3%	575,0	25,6%
	+30	[%]	585,0	26,1%	591,5	26,4%	598,0	26,6%

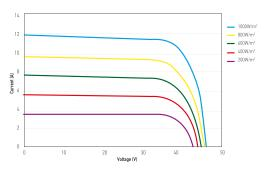
(4) Bifaciality Factor > 70% - Back-side power gain depends upon the specific project albedo - Efficiency is according to the surface of the module

# Mechanical Data

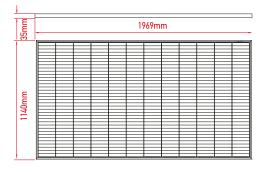
Dimensions	1969mm x 1140mm x 35mm
Weight	24.5 Kg
Cell Type	PERC Mono-crystalline (158.75 mm) - G1
Front Glass	3.2mm Tempered and low iron glass + ARC
Backsheet	Anti-aging film
Frame	Anodized Aluminum Alloy
Junction Box	IP68 (2 bypass diodes)
Connector	MC4 compatible connector
Cable	4mm <sup>2</sup> - Length 1.2m or customized

# I-V Curve

The module relative power loss at low light irradiance of 200W/m² is less than 3%.



#### **Dimensions**



 $RECOM\ assumes\ no\ liability\ or\ responsibility\ for\ any\ typographical\ error,\ layout\ error,\ misinformation,\ any\ other\ error,\ omission,\ contained\ herein.$ 

#### recom-solar.com

# Temperature Characteristics

Pmax Temperature Coefficient	-0.34% / °C
Voc Temperature Coefficient	-0.27% / °C
Isc Temperature Coefficient	+0.04% / °C
Operating Temperature	-40~+85 °C
(NMOT) Nominal Module Operating Temperature	$42.3 \pm 2  ^{\circ}\text{C}$

# **Packing Configuration**

Container	40'HC
Pieces per Pallet	31
Pallets per Container	22
Pieces per Container	682