


SunVivo PM060MW3

Mono-Crystalline Photovoltaic Module





Power Range 320 ~ 330 Wp



Strong Wind Resistance
Dynamic mechanical loading 4 times higher than the IEC requirement



PID-Resistance Certified high PID resistance passing 1000hour tough environmental test



Superior Weak Light Performance Improved absorption of long wavelength light

SunVivo PM060MW3 (320 ~ 330 Wp)

Electrical Data (STC)			
Nominal Power P_N	320W	325W	330W
Module Efficiency	19.2%	19.5%	19.8%
Nominal Voltage V_{mp} (V)	33.48	33.66	33.85
Nominal Current Imp (A)	9.56	9.66	9.75
Open Circuit Voltage Voc (V)	40.90	41.10	41.31
Short Circuit Current Isc (A)	10.24	10.35	10.46
Maximum Tolerance of P _N		0 / +3%	

* Above data are the effective measurement at Standard Test Conditions (STC)
* STC: irradiance 1000 W/m², spectral distribution AM 1.5, temperature 25 \pm 2 °C, in accordance with EN 60904-3
* Measurement tolerances: STC \pm 3 %

Electrical Data (NOCT)

Nominal Power P _N	241W	245W	248W	
Nominal Voltage V_{mp} (V)	31.26	31.49	31.55	
Nominal Current Imp (A)	7.71	7.78	7.86	
Open Circuit Voltage Voc (V)	38.88	39.08	39.27	
Short Circuit Current Isc (A)	8.27	8.36	8.44	

*Above data are the effective measurement at Normal Operation Cell Temperature (NOCT) *NOCT:irradiance 800 W/m², AM I.5, air temperature 20 °C, wind speed I m/s

Temperature Coefficient

NOCT	42 ± 2 °C
Typ.Temperature Coefficient of $P_{\mbox{\scriptsize N}}$	-0.39% / °C
Typ.Temperature Coefficient of Voc	-0.29% / °C
Temperature Coefficient of Isc	0.06% / °C

Mechanical Characteristics

Dimensions (L x W x H)	$1660 \times 1002 \times 40 \text{ mm } (65.35 \times 39.45 \times 1.57 \text{ in}^*)$
Weight	19.0 kg (41.89 lbs)
Front Glass	High transparent solar glass (tempered), 3.2 mm (0.13 in)
Cell	60 monocrystalline solar cells
Back Sheet	Composite film
Frame	Anodized aluminum frame
Junction Box	IP-68 rated with 3 bypass diodes
Connector Type	1000V : MC4 KST4 ; KBT4 - I x 4 mm ² (0.04 x 0.16 in ²)

^{*} Module Dimension (L x W) Tolerance: $\pm~2$ mm (0.079 in)

Operating Conditions

Operating Temperature	-40 ~ +85 °C
Ambient Temperature Range	-40 ~ +45 °C
Max. System Voltage	1000∨
Serial Fuse Rating	15 A
Max. Snow / Wind Load	5400 Pa / 2400 Pa
Max. Dynamic Mechanical Load	4000 Pa
Safety Class	II

Warranties and Certifications

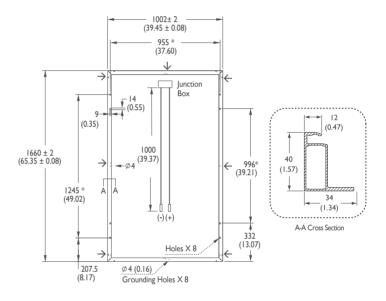
Product Warranty	Maximum 12 years for material and workmanship
Performance Guarantee	Guaranteed linear degradation to 80% for 25 years *1
Certifications	According to VPC guidelines (Based on CNS 15114 and CNS15118 test requirements)*2

*I: Please refer to warranty letter for detail

Packing Configuration

Container	20' GP	40' GP	40' HQ
Pieces per Pallet	26	26	26
Pallets per Container	6	14	28
Pieces per Container	156	364	728

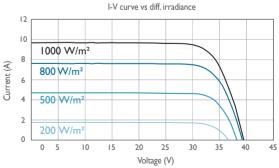
Dimensions mm (inch)



* Distance between two Mounting Holes

→ Grounding Holes

I-V Curve



Current/voltage characteristics with dependence on irradiance and module temperature.

This datasheet complies with the EN 50380 requirements.





^{*2:} Please confirm other certifications with official dealers