

The rechargeable batteries are lead-lead dioxide systems. The dilute sulfuric acid electrolyte is absorbed by separators and plates and thus immobilized. Should the battery be accidentally overcharged producing hydrogen and oxygen, special one way valves allow the gases to escape thus avoiding excessive pressure build-up. Otherwise, the battery is completely sealed and is, therefore, maintenance-free, leak proof and usable in any position.



# **Battery Construction**

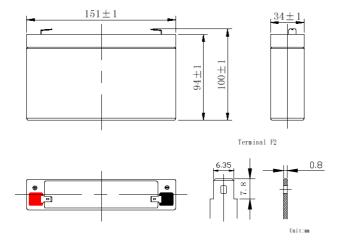
	Component	Positive plate	Negative plate	Container	Cover	Safety valve	Terminal	Separator	Electrolyte
Ī	Raw material	Lead dioxide	Lead	ABS	ABS	Rubber	Copper	Fiberglass	Sulfuric acid

#### **General Feature**

- Absorbent Glass Mat(AGM) technology for efficient gas recombination of up to 99% and freedom from electrolyte maintenance or water adding.
- Not restricted for air transport-complies with IATA/ICAO Special Provision A67.
- UL-recognized component.
- Can be mounted in any orientation.
- Computer designed lead, calcium tin alloy grid for high power density.
- Long service life, float or cyclic applications.
- Maintenance-free operation.
- Low self discharge.

## **SPECIFICATION**

Nominal voltage 6V
Number of cell 3
Length(mm/inch) 151/5.94
Width(mm/inch) 34/1.34
Height(mm/inch) 94/3.7
Total Height(mm/inch) ······ 100/3.94
Approx Weight (kg/lhs) 1 1/2 42



## **Performance Characteristics**

	20 hour rate (0.36A \ 5.25V)	7.2Ah				
Capacity	10 hour rate (0.68A \ 5.25V)	6.8Ah				
77°F(25℃)	5 hour rate (1.24A \ 5.25V)	6.2Ah				
	1 hour rate (4.56A \ 4.8V)	4.56Ah				
Internal Resistance	Full charged Battery77°F(25°C):18mΩ					
Capacity	104° F(40°C)	102%				
affected by	77° F(25℃)	100%				
Temperature	32° F(10℃)	85%				
(20 hour rate)	5° F(-15℃)	65%				
Calf Diaghana	Capacity after 3 month storage	90%				
Self-Discharge 68°F(20°C)	Capacity after 6 month storage	80%				
08 F(20 C)	Capacity after 12month storage	60%				
Max. discharge current77°F(25°C): 108A(5S)						
Charge	Float: 6.80~6.90 V/77° F/(25°C)					
(Constant	Cycle:7.25~7.45 V/77°F/(25°C)					
Voltage)	Voltage) Max. Current: 1.8A					

#### Discharge Constant Current (Amperes at 77° F25 °C)

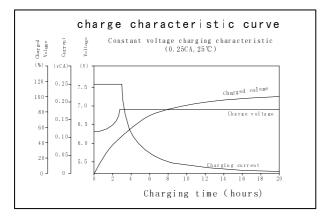
End Point Volts/Cell	5min	10min	15min	30min	1h	3h	5h	10h	20h
1. 60V	29. 4	18. 4	14. 8	8. 30	4. 56	1.91	1. 30	0. 70	0. 37
1. 65V	27. 5	17. 5	14. 2	7. 90	4. 40	1. 86	1. 28	0. 69	0. 37
1.70V	26. 0	16. 7	13. 6	7.62	4. 22	1. 80	1. 26	0. 69	0. 36
1. 75V	24. 4	15. 7	13. 0	7. 24	4. 04	1. 73	1. 24	0. 68	0. 36
1. 80V	22. 8	14. 8	12. 4	7.03	3. 84	1. 67	1. 21	0.66	0. 35

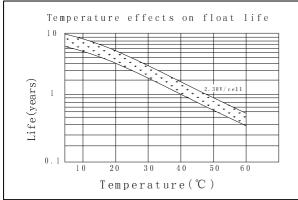
#### Discharge Constant Power (watts at 77° F 25°C)

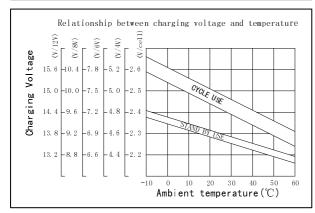
End Point Volts/Cell	5min	10min	15min	30min	45min	1h	2h	3h	5h
1. 60V	52. 5	35. 3	28. 5	15. 8	11. 8	9.30	5. 31	3. 68	2. 38
1. 65V	49. 6	33. 5	27. 2	15. 2	11. 3	8. 90	5. 15	3. 59	2.34
1. 70V	46. 7	31. 8	25. 8	14. 5	10. 9	8. 52	4. 97	3. 49	2.30
1. 75V	43. 5	29. 6	24. 6	13. 8	10. 4	8. 13	4.83	3. 38	2. 25
1. 80V	40. 2	27.5	23. 2	13. 2	10. 0	7.75	4. 68	3. 27	2. 19

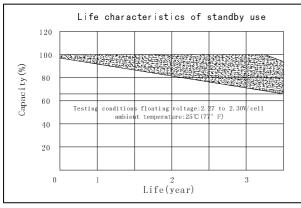
(Note) The above characteristics data are average values obtained Within three charge/discharge cycles not the minimum values.

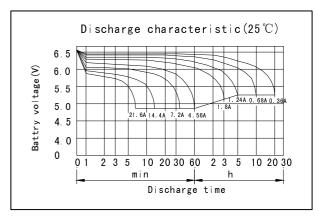


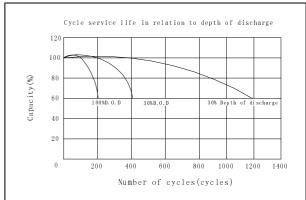


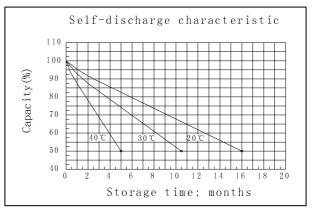


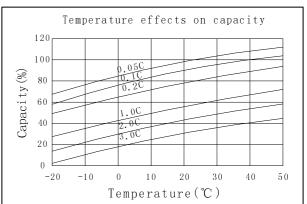












## GREAT POWER BATTERY TECHNOLOGY CO.,LTD

Address:Longguan 1st Road,LongHua Town,BaoAn District,Shenzhen,China. TEL.86-755-2900 8403 Fax:86-755-3386 3366

Email:info@greatpowerbattery.com Http://www.greatpowerbattery.com

