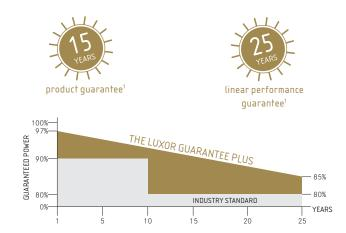




- + REPOWERING
- + CLASSIC DIMENSIONS
- + APPLICATIONS: INDUSTRIAL, COMMERCIAL AND RESIDENTIAL POWER PLANTS
- + ECO: ESPECIALLY ECONOMIC AND RELIABLE



ECO LINE M72 / 200 W

MONOCRYSTALLINE MODULE FAMILY



Longlife tested



Selection of components



Cross-linking degree test



Power proofed



Performance surplus of 0 Wp to 6.49 Wp



free cells



Safety provided



Special packing to avoid micro cracks in the cells



German warrantor

FCO LINE M72 / 200 W

Monocrystalline module family	Module type LX - XXXM/125-72+ XXX = Rated power Pmpp
Electrical data at STC	
Rated power Pmpp [Wp]	200.00
Pmpp range to	206.49
Rated current Impp [A]	5.50
Rated voltage Vmpp [V]	36.49
Short-circuit current Isc [A]	5.85
Open-circuit voltage Uoc [V]	45.62
Efficiency at STC up to	16.17%
Efficiency at 200 W/m²	15.41%
Electrical data at NOCT	
Power at Pmpp [Wp]	147.16
Rated current Impp [A]	4.40
Rated voltage Vmpp [V]	33.45
Short-circuit current Isc [A]	4.68
Open-circuit voltage Uoc [V]	41.81

Limiting values

Max. system voltage [V]	1000 V
Max. return current [I]	15 A
Operating Temperature	-40 to 85°C
Safety class	II
Max. tested pressure load [Pa] ²	5400
Max. tested tensile load [Pa] ²	2400

Temperature coefficient

Temperature coefficient [V] | [I] | [P] -0.30% /°C | 0.06% /°C | -0.40% /°C

Specifications

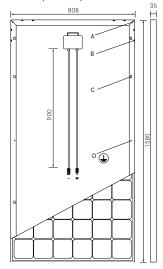
Specifications	
Number of cells (matrix)	72 (6 x 12), three strings in a row I 125 mm x 125 mm
Module dimensions (LxWxH)³ Weight	1580 mm x 808 mm x 35 mm 15.5 kg
Front-side glass	3.2 mm tempered highly transparent, anti-reflection solar glass
Frame	stable, anodised aluminium frame
Junction Box	At least IP65
Cable	4 mm² solar cable, cable length 0.9 m
Diodes	3 Schottky Diodes
Plug-in connection	MC4 or equivalent (IP67)
Hail test (max. hailstorm)	Ø 45 mm impact velocity 23 m/s ≙ 83 km/h

The specifications and average values can vary slightly. Relevant is the corresponding data of the individual measurement. Specifications are subject to change without notice. Measurement tolerance depending on equipment: rated power +/- 3%, other values +/- 10%. All information given in this data sheet correspondes to DIN EN 50380. A potential light-induced degradation of the power after commissioning is not considered here.

- Further information in the installation manuals.

 1 The specific warranty conditions are given under www.luxor-solar.com/download.htm
- 2 Horizontal mounted 3 Tolerance L/W = +/- 3 mm. H +/-2mm, the dimensions given in the order confirmation will be decisive
- 4 Location and dimensions of holes on request

Back - / Front -/ Side view³



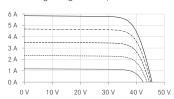
Drilled holes⁴ A: 4 x drainage

B: 16 x ventilation C: 8 x mounting

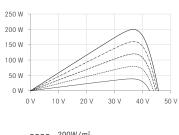
D: 2 x earthing

Electrical characteristics

UI-diagram e.g. LX-200M/125-72+



UP-diagram e.g. LX-200M/125-72+



---- 200W/m² 400 W/m² 600 W/m² 800 W/m²

1000 W/m²

Luxor, your specialised company







Guidelines: 93/68/EEC 2014/35/EU, (LVD) 2014/30/EU, (EMC)

The validity of the certificates/listings for a specific country has to be examined under: www.luxor-solar.com/download.htm