





**GS10-B120-GF** (435 Wp - 455 Wp)



## **High Saving**Lower LCOE, reduced BOS cost, shorter payback time



#### **PID Resistance**

Excellent Anti-PID Performance guarantee limited power degradation for mass production



# **High Efficiency**Excellent module conversion efficiency of up to 21.03%



## IP68 Junction Box

High waterproof level



#### Low-light Perfromance

Advanced glass and cell surface textured design ensure excellent performance in low-light environment



## **INDUSTRY LEADING PROTECTION**



12 Years Warranty For Materials And Processing



30 Years Warranty For Linear Power Output

# **BEST IN** Grade Quality Class Results

#### TECHNICAL DATA

Electrical Parameter at STC	Bifacial Monocrystalline Module				
Module Type	GS10-B120-GF				
Capacity rating – Pmax(Wp)	435	440	445	450	455
Power Tolerance (%)	0-2	0-2	0-2	0-2	0-2
Module efficiency (%)	20.10	20.33	20.56	20.79	21.03
Rated voltage - Vmp(V)	36.03	36.26	36.37	36.51	36.65
Rated current - Imp(A)	12.05	12.14	12.24	12.33	12.42
Open circuit voltage - Voc(V)	41.02	41.04	41.16	41.22	41.28
Short circuit current - Isc(A)	13.34	13.36	13.41	13.45	13.55

Under Standard Test Conditions (STC) of irradiance  $1000 \, \text{W/m}^2$ , spectrum AM 1.5 and cell temperature of 25°C. Except Pmax, all other parameters have a tolerance of  $\pm 3\%$ .

#### BI-FACIAL: PMAX WITH REARSIDE POWER GAIN\*

5% Gain	456	462	467	472	477
10% Gain	478	484	489	495	500
15% Gain	500	506	511	517	523
20% Gain	522	528	534	540	546
25% Gain	543	550	556	562	568
30 % Gain	565	572	578	585	591

# Additional power gain from rear side compared to power of front side at STC depends on mounting structure (height, tilt angle etc.) and reflectivity of ground.

#### PERMISSIBLE OPERATING CONDITIONS

Temperature range	-40°C to + 85°C
Maximum system voltage	1500 VDC
NOCT	45± 2℃
Hail resistance	Max. diameter of 25 mm with velocity 23 m/s

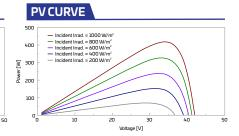
#### TEMPERATURE COEFFICIENTS (TC)

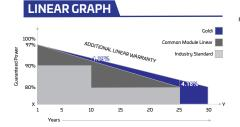
Temperature Coefficient (Voc)	-0.28% /°C
Temperature Coefficient (Isc)	0.048% /°C
Temperature Coefficient (Pmax)	-0.35% /°C

#### PACKAGING CONFIGURATION\*\*

Number of Modules per Pallet	31
No of pallet	24
No of module, 40ft HC container	744

# 



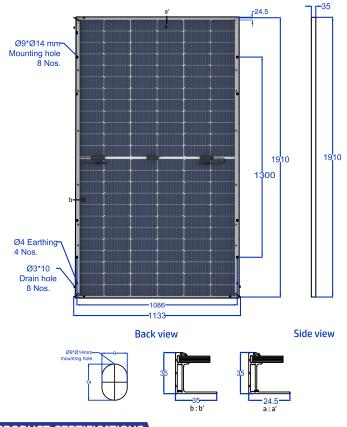


Power Degradation: <2% for First Year <0.50% / Year in 2-30 Years

#### MECHANICAL SPECIFICATION

Solar cells	120 pcs Bifacial monocrystalline Silicon(PERC), Multi BB
Encapsulation	POE Polyolefin based Encapsulant, UV and Weather stable
Frame	Silver Anodized Aluminium Alloy
Solar Glass	2.0 mm, High Transmission, AR Coated Tempered Glass
Dimensions	(L) 1910 mm x (W) 1133 mm x (H) 35 mm
Weight	~28 Kg
J-box	IP 68 certified, 3 diodes, Split junction box
Series Fuse Rating	20 A
Cable	Solar cable 400 mm length, 4 mm²
Connectors	MC4 compatible connectors
Application Class	Class A
Electrical Safety	Class II
Fire Safety	Class C ( Type 1)
Surface load	Snow load 5400 Pa, Wind load 2400 Pa

#### DRAWING (MEASUREMENTS ARE IN MM)



#### PRODUCT CERTIFICATIONS

IEC 61215: 2016, IEC 61730: 2016, IS 14286:2010/IEC 61215:2005, IS/IEC 61730-1 & 2: 2004
UL 61730-1 & 2, IEC 62804, CEC

### MANAGEMENT SYSTEM CERTIFICATIONS



#### UTILITY | INDUSTRIAL | AGRICULTURE | RESIDENTIAL | INSTITUTIONAL

- "Quantity of modules/container may get changed without prior notice. Confirm with our sales representative. before placing order
- For handling & installation instructions, refer to Goldi's installation manual available on the company website
- Before placing an order, confirm your requirements with our sales representative
- The electrical data provided here is for reference purposes only
  Dispose of a product as e-waste after the end of its working life
- Refer to Goldi's warranty document for terms and conditions
- Due to constant product modifications, Goldi reserves the right to amend the above specifications without prior notice
- Due to constant product modifications, Goldi reserves the rig
   Images in the datasheet are for representation purpose only

**\** 1800 833 5511

⊕ goldisolar.com