



GS10-M108-BF (400 Wp)



High Saving Lower LCOE, reduced BOS cost, shorter payback time



High Efficiency Excellent module conversion efficiency of up to 20.40%



Low-light Perfromance

Advanced glass and cell surface textured design ensure excellent performance in low-light environment



INDUSTRY LEADING PROTECTION



12 Years Warranty For Materials And Processing



25 Years Warranty For Linear Power Output

ISO 9001:2015, ISO 14001:2015, ISO 45001:2018 certified facility



PID Resistance

Excellent Anti-PID Performance guarantee limited power degradation for mass production



IP68 Junction Box High waterproof level

BEST IN Grade Quality Class Results

TECHNICAL DATA

Electrical Parameter at STC	Black Backsheet and Black Frame
Module Type	GS10-M108-BF
Capacity rating – Pmax(Wp)	400
Power Tolerance (%)	0 - 2
Module efficiency (%)	20.40
Rated voltage - Vmp(V)	31.10
Rated current - Imp(A)	12.85
Open circuit voltage - Voc(V)	37.10
Short circuit current - Isc(A)	13.47

Under Standard Test Conditions (STC) of irradiance 1000 W/m², spectrum AM 1.5 and cell temperature of 25°C. Except Pmax, all other parameters have a tolerance of ±3%.

PERMISSIBLE OPERATING CONDITIONS

Temperature range	-40°C to + 85°C
Maximum system voltage	1500 VDC
NOCT	45± 2℃
Hail resistance	Max. diameter of 25 mm with velocity 23 m/s

TEMPERATURE COEFFICIENTS (TC)


-0.28% /°C
0.048% /°C
-0.35% /°C

PACKAGING CONFIGURATION**

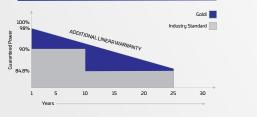
Number of Modules per Pallet	31
No of pallet	26
No of module, 40ft HC container	806

IV CURVE





LINEAR GRAPH

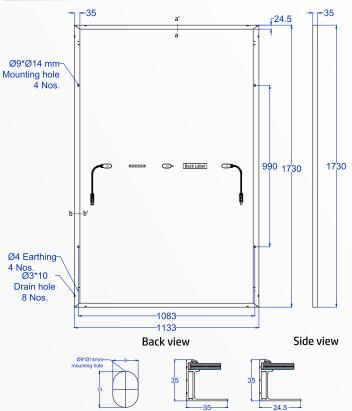


Power Degradation: < 2% for First Year < 0.50% / Year in 2-25 Years

MECHANICAL SPECIFICATION

Solar cells	108 PCS Monocrystalline Silicon (PERC), Multi BB
Encapsulation	Ultra - clear PID free EVA (Ethylene-Vinyl-Acetate)
Backside	UV protected black backsheet
Frame	Black Anodized Aluminium Alloy
Front glass	3.2 mm, High Transmission, AR Coated Tempered Glass
Dimensions	(L) 1730 mm x (W) 1133 mm x (H) 35 mm
Weight	21.7 Kg
J-box	IP 68 Certified, 3 Diodes, Split Junction Box
Series Fuse Rating	25 A
Cable	Solar cable 400 mm length, 4 mm²
Connectors	Mc4 Compatible Connectors
Application Class	Class A
Electrical Safety	Class II
Fire Safety	Class C (Type 1)
Surface load	Snow load 5400 Pa, Wind load 2400 Pa

DRAWING (MEASUREMENTS ARE IN MM)



b : b

PRODUCT CERTIFICATIONS

IEC 61215: 2016, IEC 61730: 2016, UL 61730-1 &2, CEC

MANAGEMENT SYSTEM CERTIFICATIONS



UTILITY | INDUSTRIAL | AGRICULTURE | RESIDENTIAL

- **Ouantity of modules/container may get changed without prior notice. Confirm with our sales representative before placing order.
- For handling & installation instructions, refer to Goldi installation manual available on the company website
- Before placing an order, confirm your requirements with our sales representative
- The electrical data provided here is for reference purposes only
- Dispose of a product as e-waste after the end of its working life
- Refer to Goldi warranty document for terms and conditions
- •
- Due to constant product modifications, Goldi reserves the right to amend the above specifications without prior notice Images in the datasheet are for representation purpose only

L 1800 833 5511 🖂 info@goldisolar.com goldisolar.com

a:a'