



ZXM7-UHLDD120 Series

16BB HALF-CELL N-Type TOPCon Bifacial Double Glass Monocrystalline PV Module

460-485W

22.47%

0.40%

POWER RANGE

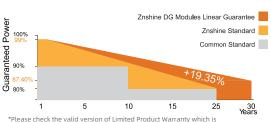
MAXIMUM EFFICIENCY

YEARLY DEGRADATION



12 YEARS PRODUCT WARRANTY





ISO 14001: Environmental Management System

PV CYCLE

ISO 9001: Quality Management System

IEC 61215/IEC 61730

ISO45001: Occupational Health and Safety Management System

*As there are different certification requirements in different markets, please contact your local znshine sales representative for the specific certificates applicable to the products in the region in which the products are to be used.

-Key Features-

officially released by ZNSHINE PV-TECH Co.,Ltd.



Excellent Cells Efficiency

SMBB technology reduce the distance between busbars and finger grid line which is benefit to power increase.



Anti PID

Ensured PID resistance through the quality control of cell manufacturing process and raw materials.



TIER 1

Global, Tier 1 bankable brand, with independently certified advanced automated manufacturing.



Bifacial Technology

Up to 25% additional power gain from back side depending on albedo.



Better Weak Illumination Response

More power output in weak light condition, such as haze, cloudy, and early morning.



Adapt To Harsh Outdoor Environment

Resistant to harsh environments such as salt, ammonia, sand, high temperature and high humidity environment.

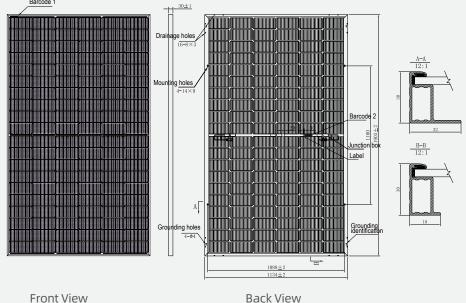



Excellent Quality Managerment System

Warranted reliability and stringent quality assurances well beyond certified requirements.

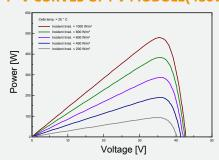


DIMENSIONS OF PV MODULE(mm)





Voltage [V] P-V CURVES OF PV MODULE(480W)



WORKING CONDITIONS

*Remark: customized frame color and cable length available upon request

ELECTRICAL CHARACTERISTICS | STC*

Nominal Power Watt Pmax(W)*	460	465	470	475	480	485
Maximum Power Voltage Vmp(V)	34.70	34.90	35.10	35.30	35.50	35.70
Maximum Power Current Imp(A)	13.26	13.33	13.40	13.46	13.53	13.59
Open Circuit Voltage Voc(V)	42.00	42.20	42.40	42.60	42.80	43.00
Short Circuit Current Isc(A)	14.03	14.10	14.17	14.24	14.31	14.38
Module Efficiency (%)	21.32	21.55	21.78	22.01	22.24	22.47

^{*}The data above is for reference only and the actual data is in accordance with the pratical testing

MECHANICAL DATA

Solar cells	N-type Monocrystalline
Cells orientation	120 (6×20)
Module dimension	1903×1134×30 mm(With Frame)
Weight	26.5±1.0 kg
Glass	2.0 mm+2.0mm, High Transmission, AR Coated Heat Strengthened Glass
Junction box	IP 68, 3 diodes
Cables	4 mm² ,350 mm
Connectors*	MC4-compatible

^{*}Please refer to regional datasheet for specified connector

ELECTRICAL CHARACTERISTICS | NMOT*

Maximum Power Pmax(Wp)	347.90	351.70	355.50	359.00	362.90	366.30
Maximum Power Voltage Vmp(V)	32.70	32.80	33.00	33.20	33.40	33.60
Maximum Power Current Imp(A)	10.65	10.71	10.76	10.82	10.87	10.92
Open Circuit Voltage Voc(V)	39.60	39.80	40.00	40.20	40.40	40.60
Short Circuit Current Isc(A)	11.32	11.38	11.44	11.49	11.55	11.60

MOT:Irradiance 800W/m²,Ambient Temperature 20°C,AM 1.5,Wind Speed 1m/s

ELECTRICAL CHARACTERISTICS WITH 25% REAR SIDE POWER GAIN*

Front power Pmax/W	460	465	470	475	480	485
Total power Pmax/W	575	581	588	594	600	606
Vmp/V(Total)	34.80	35.00	35.20	35.40	35.60	35.80
Imp/A(Total)	16.52	16.61	16.69	16.77	16.85	16.93
Voc/V(Total)	42.10	41.30	41.50	41.70	42.90	43.10
Isc/A(Total)	17.48	17.57	17.65	17.74	17.83	17.92

TEMPERATURE RATINGS

NMOT	44°C ±2°C	Maximum system voltage	1500 V DC
Temperature coefficient of Pmax	(-0.30±0.03)%/℃	Operating temperature	-40°C~+85°C
Temperature coefficient of Voc	-0.25%/℃	Maximum series fuse	30 A
Temperature coefficient of Isc	0.046%/℃	Front Side Maximum Static Loading	Up to 5400Pa
Refer.Bifacial Factor	(80±10)%	Rear Side Maximum Static Loading	Up to 2400Pa

^{*}Remark: Do not connect Fuse in Combiner Box with two or more strings in parallel connection

PACKAGING CONFIGURATION*

Piece/Box	36
Piece/Container(40'HQ)	864

^{*}Customized packaging is available upon request

^{*}STC (Standard Test Condition): Irradiance 1000W/m², Module Temperature 25±2°C, AM 1.5

^{*}Measuring uncertainity: ±3%, all the electrical characteristics such as Power, Im, Vm and FF are within ±3% tolerance,

Remark:Electrical data in this catalog do not refer to a single module and they are not part of the offer.

They only serve for comparison among different module types

^{*}Caution:Please be kindly advised that PV modules should be handled and installed by qualified people who have professional skills

and please carefully read the safety and installation instructions before using our PV modules