MHL series solar panels

autarco

Autarco's MHL series solar panels use halfcut monocrystalline PERC cells with advanced multi-wire technology to deliver higher efficiency without compromising on reliability at a rated voltage of 1500V DC. The ability to withstand mechanical loads of up to 5400 Pa, combined with superior resistance to sand, salt and ammonia delivers long lasting performance in even the harshest environments.



Insured linear 25-year power output guarantee up to 84.8% 12-year product warranty for materials and processing



Multiwire technology for superior reliability and performance




Halfcut PERC technology for reduced resistance loss and improved shade tolerance



PID resistant



Aesthetic cell colour consistency and hail resistant durability (45mm @ 30 m/s)



QUALITY CERTIFICATES

- IEC 61215, IEC 61730, C US, CNAS, IEC/TS 62941
- ISO 9001, ISO 14001, OHSAS 18001, CE











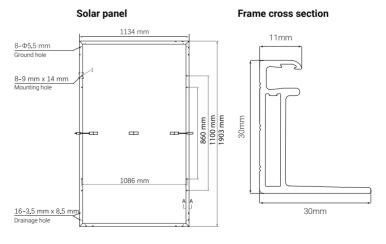




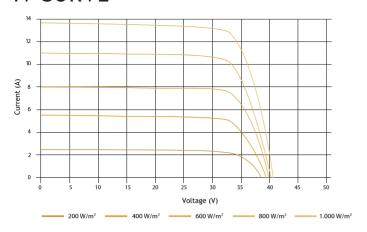


CELLS AND CONSTRUCTION

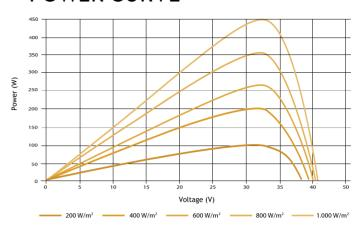
Cells	120 cells in a 6 x 20 matrix connected in series		
Junction box	IP rating: Cable length: Connector:	IP68 1300mm PV Connector	
Diodes	3 by-pass diodes		
Construction	Front: Backsheet: Encapsulant:	3.2mm glass (coated) PET/F-coating EVA	
Frame	Anodized aluminum		
Weight	23.8 kg		
Dimensions	1903 x 1134 x 30mm		



IV CURVE



POWER CURVE



ELECTRICAL CHARACTERISTICS

		S1.MHL440	S1.MHL445	S1.MHL450	S1.MHL455
Power output (Wp) *	(Pmax)	440	445	450	455
Power output tolerance (W)	(ΔPmax)	0/+3W	0/+3W	0/+3W	0/+3W
Open circuit voltage (V) at STC	(Voc)	41.05	41.25	41.45	41.65
Short circuit current (A) at STC	(Isc)	13.48	13.59	13.71	13.81
Max. power voltage (V) at STC	(Vmax)	34.50	34.66	34.83	35.00
Max. power current (A) at STC	(Imax)	12.76	12.84	12.92	13.00
Open circuit voltage (V) at NOCT	(Voc)	38.79	38.98	39.17	39.36
Short circuit current (A) at NOCT	(Isc)	10.94	11.02	11.12	11.20
Max. power voltage (V) at NOCT	(Vmax)	32.15	32.31	32.46	32.62
Max. power current (A) at NOCT	(Imax)	10.23	10.29	10.36	10.42
Module efficiency (%)	(η)	20.40	20.60	20.90	21.10
Maximum system voltage (V)		1500	1500	1500	1500
Maximum series fuse rating (A)		25	25	25	25

^{*} Electrical values at Standard Test Conditions (STC): irradiation 1000W/m², air density AM1.5 and cell temperature 25°C

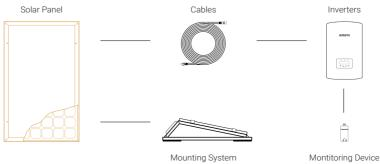
TEMPERATURE CHARACTERISTICS

Isc (a)	+0.05% / °C
Voc (β)	-0.27% / °C
Pmax (γ)	-0.35% / °C
Nominal operating cell temperature	41°C (+/- 2°C)

OTHER CHARACTERISTICS

Operating temperature	-40°C to 85°C
Max. load	5400 (front) / 2400 Pa (back)
Passed hail test	45mm hail @ 30.7m/s
Fire performance	Class C (IEC) or Type 2 (UL)
Weight of packaging	879 kg
Standard packaging	36 pcs / pallet
Quantity per 40'HQ container	864 pcs

The specifications contained in this datasheet may deviate slightly from our actual products due to on-going product improvement and are subject to change at any time without prior notice.



^{*} Electrical values at Nominal Operating Cell Temperature (NOCT): 800W/m², air density AM1.5 and cell temperature 20°C, wind speed 1m/s