

Znshine DG Modules Linear Guarantee Znshine Standard Common Standard Common Standard The standard of Limited Product Warranty which is officially released by ZNSHINE PV-TECH Co., Ltd.

ZXM7-SHLDD120 Series

10BB HALF-CELL Bifacial Double Glass Monocrystalline PERC PV Module

440-465W

21.55%

0.45%

POWER RANGE

MAXIMUM EFFICIENCY

YEARLY DEGRADATION











IEC 61215/IEC 61730/IEC 61701/IEC 62716

ISO 14001: Environmental Management System

ISO 9001: Quality Management System

ISO45001: Occupational Health and Safety Management System

*As there are different certification requirements in different markets, please contact your local znshine sales representative for the specific certificates applicable to the products in the region in which the products are to be used.

Key Features



Excellent Cells Efficiency

MBB technology reduce the distance between busbars and finger grid line which is benefit to power increase.



Anti PID

Ensured PID resistance through the quality control of cell manufacturing process and raw materials.



TIER 1

Global, Tier 1 bankable brand, with independently certified advanced automated manufacturing.



Bifacial Technology

Up to 25% additional power gain from back side depending on albedo.



Better Weak Illumination Response

More power output in weak light condition, such as haze, cloudy, and early morning.



Adapt To Harsh Outdoor Environment

Resistant to harsh environments such as salt, ammonia, sand, high temperature and high humidity environment.

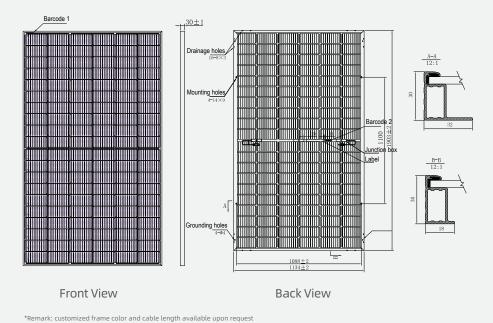


Excellent Quality Managerment System

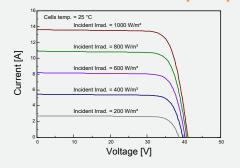
Warranted reliability and stringent quality assurances well beyond certified requirements.



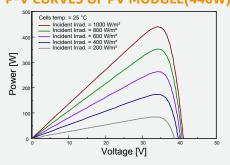
DIMENSIONS OF PV MODULE(mm)



I-V CURVES OF PV MODULE(440W)



P-V CURVES OF PV MODULE(440W)



ELECTRICAL CHARACTERISTICS | STC*

Nominal Power Watt Pmax(W)*	440	445	450	455	460	465
Maximum Power Voltage Vmp(V)	34.20	34.40	34.60	34.80	35.00	35.20
Maximum Power Current Imp(A)	12.87	12.94	13.01	13.08	13.15	13.22
Open Circuit Voltage Voc(V)	41.10	41.30	41.50	41.70	41.90	42.10
Short Circuit Current Isc(A)	13.62	13.69	13.76	13.83	13.90	13.97
Module Efficiency (%)	20.39	20.62	20.85	21.08	21.32	21.55

MECHANICAL DATA

Solar cells	Mono PERC
Cells orientation	120 (6×20)
Module dimension	1903×1134×30 mm (With Frame)
Weight	26.5±1.0 kg
Glass	2.0 mm+2.0mm, High Transmission, AR Coated Heat Strengthened Glass
Junction box	IP 68, 3 diodes
Cables	4 mm² ,350 mm (With Connectors)
Connectors*	MC4-compatible

^{*}Please refer to regional datasheet for specified connector

ELECTRICAL CHARACTERISTICS | NMOT*

Maximum Power Pmax(Wp)	328.80	332.60	336.30	340.10	343.80	347.60
Maximum Power Voltage Vmpp(V)	31.80	32.00	32.10	32.30	32.50	32.70
Maximum Power Current Impp(A)	10.34	10.40	10.46	10.52	10.58	10.63
Open Circuit Voltage Voc(V)	38.40	38.60	38.80	39.00	39.10	39.30
Short Circuit Current Isc(A)	11.00	11.06	11.11	11.17	11.23	11.28

MOT:Irradiance 800W/m²,Ambient Temperature 20°C,AM 1.5,Wind Speed 1m/s

TEMPERATURE RATINGS

NMOT	44°C ±2°C	Maximum system voltage	1500 V DC
Temperature coefficient of Pmax	-0.35%/℃	Operating temperature	-40°C~+85°C
Temperature coefficient of Voc	-0.29%/℃	Maximum series fuse	30 A
Temperature coefficient of Isc	0.05%/℃	Front Side Maximum Static Loading	Up to 5400Pa
Refer.Bifacial Factor	70±10%	Rear Side Maximum Static Loading	Up to 2400Pa

WORKING CONDITIONS

ELECTRICAL CHARACTERISTICS WITH 25% REAR SIDE POWER GAIN*

Front power Pmax/W	440	445	450	455	460	465
Total power Pmax/W	550	556	563	569	575	581
Vmp/V(Total)	34.30	34.50	34.70	34.90	35.10	35.30
Imp/A(Total)	16.03	16.12	16.21	16.30	16.38	16.47
Voc/V(Total)	41.20	41.40	41.60	41.80	42.00	42.20
Isc/A(Total)	16.97	17.06	17.14	17.23	17.32	17.40

PACKAGING CONFIGURATION

Piece/Box	36
Piece/Container(40'HQ)	864

^{*}STC (Standard Test Condition): Irradiance 1000W/m2, Module Temperature 25±2°C, AM 1.5

^{*}Measuring uncertainity: ±3%, all the electrical characteristics such as Power, Im, Vm and FF are within ±3% tolerance.

Remark: Do not connect Fuse in Combiner Box with two or more strings in parallel connection

^{*}Customized packaging is available upon request. *Remark:Electrical data in this catalog do not refer to a single module and they are not part of the offer.

They only serve for comparison among different module types.

^{*}Caution:Please be kindly advised that PV modules should be handled and installed by qualified people who have professional skills

and please carefully read the safety and installation instructions before using our PV modules.

Add: 1#, Zhixi Industrial Zone, JintanJiangsu 213251, P.R. China C Tel: +86 519 6822 0233 E-mail: info@znshinesolar.com