




Gamesa Electric Proteus PCS-E

1500V Battery Inverters

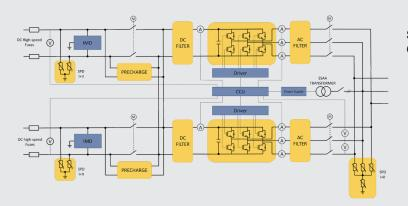




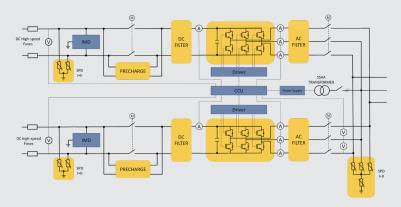




Proteus PCS Inverters combine reliability and robustness, efficiency, compactness and high power capability at 1500Vdc, all for a minimum LCoS Different product configurations available to optimize performance in demanding environments as well as different voltage levels to fit customers' needs.



SINGLE BUS CONFIGURATION



DOUBLE BUS CONFIGURATION Capacity to manage two independent batteries

Gamesa Electric Proteus PCS-E 1500V Battery Inverters



High Round Trip Efficiency (RTE) High efficiency that allows to improve the overall system RTE and LCoS.

Smart liquid/air cooling system that allows critical components to work at temperature level far below their limits, guaranteeing longer product lifespan and lower thermal losses

Low power derating

High power capacity at 1500Vdc

Wide operating temperature range



Grid connection

Four quadrant operation for full active and reactive power support to comply with the most demanding grid codes Weak grid and micro-grid configuration with a seamless transition and black start capability Fast frequency response

Synthetic inertia

Grid forming in parallel operation with the grid



Battery oriented

Safety centered design with high speed control and monitoring.

Double power module topology for two independent battery connections allowing for much higher DC short-circuit currents and increased system availability Battery agnostic design to accommodate different battery technologies up to 1500Vdc, including: li-ion, lead-acid, flow and others

			Gamesa Electric Proteus PCS 418	Gamesa Electric DE Proteus PCS 4360E	Gamesa Electric Proteus PCS 4600E	Gamesa Electric Proteus PCS 491	Gamesa Electric Proteus PCS 5150E	
DC Input								
	and Air along the (1)	-	976 V	1010.1/	1075 V	1146 V	1000 \/	
DC Marianum Voltage for g	grid tied mode.	1500 V	976 V	1018 V	1075 V	1146 V	1202 V	
DC Maximum Voltage	Device Mandalas and BOO		v in alatad					
Number of Independent P	ower Modules per PCS	2, not galvanically isolated 2 x 2227 A						
Max. DC Current			. 0.0					
	uts per Power Module/Total(2)		Up to 3+ & 3- / 6+ & 6- 2 x 250kA, 3ms Double DC bus configuration					
Max. DC short-circuit with	nstanding capability		ouble DC bus configurations					
AC Output		Three-phase w/o	noutral point					
Number of Phases		Inree-phase w/o	· · · · · · · · · · · · · · · · · · ·	4000 14/4	4007 13/4	E040 IA/A	C 477 LVA	
Nominal AC Power Total @			4446 kVA	4639 kVA	4897 kVA	5219 kVA	5477 kVA	
Nominal AC Power Total @			4183 kVA	4365 kVA	4607 kVA	4910 kVA	5153 kVA	
Nominal AC Power Total @	@40°C [104°F], 1300VDC		4541 kVA	4739 kVA	5002 kVA	5331 kVA	5595 kVA	
Nominal AC Voltage ⁽²⁾			690 Vrms	720 Vrms	760 Vrms	810 Vrms	850 Vrms	
Nominal Voltage Allowanc	ce Range ⁽²⁾	+/-10%						
Frequency Range(2)		47.5-53 Hz // 57-	-63 Hz					
THD of AC Current		<1% @Sn	<1% @Sn					
Power Factor Range ⁽³⁾		0 (inductive)-1-0	(capacitive)					
Performance								
Efficiency		99,00%	99,00%					
Stand-by Power Consumption		< 200 W						
General Data								
Temperature Range - Ope	eration	-20°C / +60°C [-4	1°F / +140°Fl					
Maximum Altitude ⁽⁴⁾		-20°C / +60°C [-4°F / +140°F] < 2,000 m [6,561 ft] (w/o derating)						
Cooling System		Liquid & forced air						
Relative Humidity								
Seismic ⁽²⁾	Zone 4 IBC 2012							
Max. wind speed ⁽²⁾								
Snow load ⁽²⁾								
Protection Class								
Dimensions (W/H/D)		4,325 x 2,255 x 1,022 mm [170.3" x 88.5" x 40.2"] 4,535 kg [10,000 lb]						
Weight		4,535 kg [10,000	Ю					
AC Protections								
AC Side Disconnection &	Short-circuit Current Protection	Two motorized AC circuit breakers - one per each power module						
AC Overvoltage Protection		Type 1 + 2 SPD						
Anti-islanding		Included (SW)						
Grid Voltage Fluctuations (LVRT, HVRT)(2)		Included (SW)						
Frequency Failure		Included (SW)						
DC Protections								
DC Disconnections		Two motorized DC switches (on-load) - one per each power module						
DC Short-circuit Protection		DC fast fuses (optional)						
DC Over-voltage Protection		Type 1 + 2 SPD						
Reverse Polarity Detection		Included						
DC Ground Fault and Insulation Detection		Included						
Other Protections		land.					<u></u>	
Over-temperature Protection		Included						
Emergency Push Button		Included						
Communications		-						
Control ⁽²⁾		Modbus TCP/IP						
Monitoring ⁽²⁾		Modbus TCP/IP						
Webserver		Included						
Optionals							At nominal AC voltage.	
Low Temperature Kit to up	p to -30°C [-22°F]						Consult Gamesa Electric fo other options	
Factory-fitted DC fuses							Consult Gamesa Electric for	
Factory-fitted joint DC inp	outs						a especific configuration	
Enhanced corrosion prote						(3)	Consult P-Q chart	
Standards/Directives ⁽⁵⁾					_		Up to 4,000m [13,123 ft] with derating as optional	
IEC 62109-1	IEC 62920	IEC 60529	- NII	EC 2020			Certification in process.	
IEC 62109-1	UL 62109-1	IEC 60329		EA 2007	_		Consult Gamesa Electric for other Standards/Directives	
IEC 62109-2 IEC 61000-6-2/4	IEC 62116				_		ound oranidards/DIFECTIVES	
		NTS 631 v1.1 SE		ule 14, Rule 21	_			
IEEE 1547	IEC 61683	UL 1741-SA	<u>P</u> F	RC 024	_			
EN 55011	IEEE 519	CSA C22.2						



CSA C22.2

EN 55011

IEEE 519



Shaping New Energy









Worldwide presence

Australia Austria Belgium Bosnia and Herzegovina Brazil Bulgaria Canada Chile
China
Colombia
Croatia
Denmark
Dominican Rep.
Egypt
El Salvador

Finland
France
Germany
Greece
Honduras
Hong Kong
Hungary
India

Ireland Italy Japan Jordan Kenya Korea Mexico Morocco Namibia Netherlands Norway Panama Peru Philippines Poland Senegal Singapore South Africa Spain Sri Lanka Sweden Switzerland Thailand Turkey

Ukraine UK USA



In order to minimize the environmental impact, this datasheet has not been printed. Please make sure before printing this brochure that it is absolutely necessary. Protecting the environment is everyone's responsibility. We have the right to enjoy it, but also the obligation to

The present document, its content, its annexes and/or amendments has been drawn up by Siemens Gamesa Renewable Energy for information purposes only and could be modified without prior notice. All the content of the Document is protected by intellectual and industrial property rights owned by Siemens Gamesa Renewable Energy The addressee shall not reproduce any of the information, neither totally nor partially.