
Q.PEAK DUO ML-G11S+ SERIES



490-510 Wp | 132 Cells 21.5% Maximum Module Efficiency

MODEL Q.PEAK DUO ML-G11S.2+





Breaking the 21% efficiency barrier

Q.ANTUM DUO Technology with optimized module layout boosts module power.



A reliable investment

Inclusive 25-year product warranty and 25-year linear performance warranty¹.



Enduring high performance

Long-term yield security with Anti LeTID Technology, Anti PID Technology², and Hot-Spot Protect.



Extreme weather rating

High-tech aluminium alloy frame, certified for high snow (5400 Pa) and wind loads (3000 Pa).



Innovative all-weather technology

Optimal yields, whatever the weather with excellent low-light and temperature behaviour.



The most thorough testing programme in the industry

Qcells is the first solar module manufacturer to pass the most comprehensive quality programme in the industry: The new "Quality Controlled PV" of the independent certification institute TÜV Rheinland.

The ideal solution for:







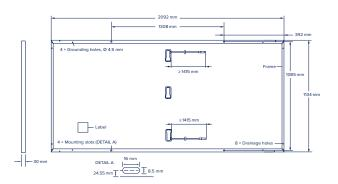


¹ See data sheet on rear for further information.

² APT test conditions according to IEC/TS 62804-1:2015, method A (-1500 V, 96 h)

■ Mechanical Specification

Format	2092 mm × 1134 mm × 30 mm (including frame)
Weight	25.7 kg
Front Cover	3.2 mm thermally pre-stressed glass with anti-reflection technology
Back Cover	Composite film
Frame	Anodized aluminium
Cell	6 × 22 monocrystalline Q.ANTUM solar half cells
Junction box	53-101 mm × 32-60 mm × 15-18 mm Protection class IP67, with bypass diodes
Cable	4 mm² Solar cable; (+) ≥1415 mm, (-) ≥1415 mm
Connector	Stäubli MC4-Evo2, Hanwha Q CELLS HQC4; IP68



■ Electrical Characteristics

POWER CLASS			490	495	500	505	510
MINIMUM PERFORMANCE AT STANDAF	RD TEST CONDITIONS, ST	C1 (POWER TO	DLERANCE +5 W/-() W)			
Power at MPP ¹	P _{MPP}	[W]	490	495	500	505	510
Short Circuit Current ¹	I _{sc}	[A]	13.88	13.91	13.94	13.97	14.00
Open Circuit Voltage ¹	V _{oc}	[V]	45.30	45.32	45.35	45.38	45.41
Current at MPP	I _{MPP}	[A]	13.16	13.22	13.28	13.34	13.39
Voltage at MPP	V_{MPP}	[V]	37.23	37.44	37.66	37.87	38.08
Efficiency ¹	η	[%]	≥20.7	≥20.9	≥21.1	≥21.3	≥21.5
MINIMUM PERFORMANCE AT NORMAL	OPERATING CONDITION	S, NMOT ²					
Power at MPP	P _{MPP}	[W]	367.6	371.4	375.1	378.9	382.6
Short Circuit Current	I _{sc}	[A]	11.18	11.21	11.23	11.26	11.28
Open Circuit Voltage	V _{oc}	[V]	42.72	42.74	42.77	42.79	42.82
Current at MPP	I _{MPP}	[A]	10.35	10.40	10.45	10.50	10.55

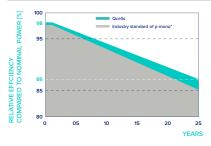
35.52

'Measurement tolerances P_{MPP} ±3%; I_{sc}; V_{OC} ±5% at STC: 1000 W/m², 25±2°C, AM 1.5 according to IEC 60904-3 • ²800 W/m², NMOT, spectrum AM 1.5

[V]

Qcells PERFORMANCE WARRANTY

Voltage at MPP



At least 98% of nominal power during first year. Thereafter max. 0.5% degradation per year. At least 93.5% of nominal power up to 10 years. At least 86% of nominal power up to 25 years.

All data within measurement tolerances. Full warranties in accordance with the warranty terms of the Qcells sales organisation of your respective country.

*Standard terms of guarantee for the 5 PV companies with the highest production capacity in 2021 (February 2021)


PERFORMANCE AT LOW IRRADIANCE

35.71

35.89

36.07

36.25



Typical module performance under low irradiance conditions in comparison to STC conditions (25 °C, 1000 W/m²).

TEMPERATURE COEFFIC	CIENTS						
Temperature Coefficient of Is	c a	[%/K]	+0.04	Temperature Coefficient of V _{oc}	β	[%/K]	-0.27
Temperature Coefficient of P	мер ү	[%/K]	-0.34	Nominal Module Operating Temperature	NMOT	[°C]	43±3

■ Properties for System Design

Maximum System Voltage	V_{sys}	[V]	1500	PV module classification	Class II
Maximum Reverse Current	I _R	[A]	25	Fire Rating based on ANSI/UL 61730	C/TYPE 1
Max. Design Load, Push/Pull		[Pa]	3600/2000	Permitted Module Temperature	-40°C - +85°C
Max. Test Load, Push/Pull		[Pa]	5400/3000	on Continuous Duty	

■ Qualifications and Certificates

Quality Controlled PV -TÜV Rheinland; IEC 61215:2016; IEC 61730:2016. This data sheet complies with DIN EN 50380.





ocells