

HW-4F30 12.8V 30Ah LiFePO4 Battery

BATTERY FEATURES

- Less Weight. In same capacity and voltage, LiFePO4 battery weight is 1/3 of Lead Acid battery.
- Long cycle Life. Under 100%DOD, the life cycle is more than 3000 times, its up to 8 times than Lead Acid battery.
- High Temperature Resistance. LiFePO4 battery working Temperature range is -20°C to 80°C
- Safer. Under extreme situation, LiFePO4 battery will never explode.
- Environmental Friendly.
- Zero Maintenance Requirements.

ELECTRICAL SPECIFICATIONS

Nominal Voltage: 12.8V
Nominal Capacity: 30Ah
Energy: 384Wh
Efficiency: 99%
Self Discharge: <2% per Month
Maximum Modules in Series: 1

DISCHARGE SPECIFICATIONS

Maximum Continuous Discharge Current: 30A
Peak Discharge Current: 60A(≤5s)
BMS Discharge Current Cut-Off: 150A±20A
Discharge Cut-Off Voltage: 8.0V
BMS Discharge Voltage Cut-Off: 8.0V(2.0±0.1V)
Reconnect Voltage: 10.0V(2.5±0.1V)

CHARGE SPECIFICATIONS

Recommended Charge Current: 3A-15A
Maximum Charge Current: 30A
Recommended Charge Voltage: 14.6V
BMS Charge Voltage Cut-Off: 15.0V(3.75±0.05V)
Reconnect Voltage: 14.6V (3.65±0.05V)

TEMPERATURE SPECIFICATIONS


С	Charge Temperature: 0 to 45°C
D	Discharge Temperature: -20 to 60°C
S	Storage Temperature: -20 to 45°C
B	3MS High Temperature Cut-Off: 75±5°C
\mathbb{R}	Reconnect Temperature: 55±15°C

APPLICATIONS

- Solar/Wind energy storage
- Generator storage
- Golf cart
- Floor clearning machine
- EV

. . .

BATTERY PICTURE&TERMINAL



MECHANICAL SPECIFICATIONS

Dimensions: (L x W x H/TH): 195 x 130 x 156/167mm
Weight: 3.8Kg
Terminal Type: M6
Case Material: ABS+PC
Enclosure Protection: IP65
Outer Carton Size: 285 x 215 x 185mm
Package: 3pcs/Ctn,192pcs/Tray, 1920pcs/20GP

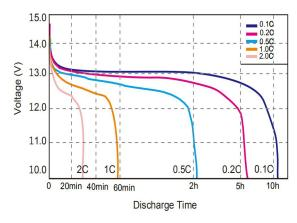
Note: Before assemble the battery pack in series or parallel, please consult the battery manufacturer or distributor.



info@howellenergy.com

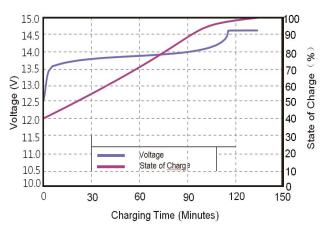
Different Rate Discharge Curve

Different Rate Discharge Curve @25°C



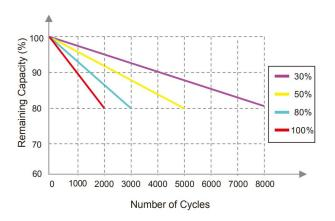
State of Charge Curve

State of Charge Curve @0.5C 25°C



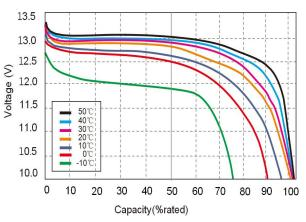
Cycle Life Curve

Different DOD Discharge Cycle Life Curve @1C



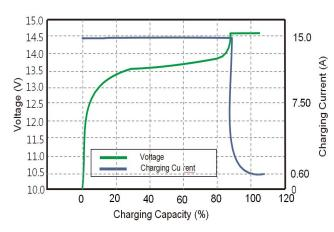
Different Temperature Discharge Curve

Different Temperature Discharge Curve @0.5C



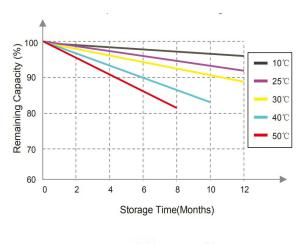
Charging Characteristics

Charging Characteristics @0.5C 25°C



Self Discharge Characteristics Curve

Different Temperature Self Discharge Curve



CE 🛟 🏘

www.howellenergy.com

+86-755 89335456

info@howellenergy.com