HIGH EFFICIENCY MONOFACIAL PV MODULES

535-560W

MAXIMUM EFFICIENCY %

POSITIVE POWER TOLERANCE WP

21.72

CELLS M10 144 MODULE TECHNOLOGY **HALF CUT & MICRO GAP DESIGN** WITH IMPROVED SHADE TOLERAN





CYLINDRICAL TABBING WIRE increases cell absorption by enhancing scattering effects



Implementation of bypass diodes in split JB seriesparallel connections enable the module to perform in PARTIAL SHADOW CONDITIONS with respect to full-cell module



HIGHER NUMBER OF BUSBARS make the PV modules less prone to loss in efficiency and increases tolerance to micro cracks



FIELD RELIABILITY is improved due to multiple contact points on the cell which lowers the cell stress during module fabrication



LCOE IS CUT BACK by using M10 size solar cell with adding more power output than lower size cell module



LOWER INTERNAL RESISTANCE boosts module power helping to achieve minimal power loss with respect to previous variant modules

























APPLICATIONS

- On-grid large scale utility On-grid rooftop industrial Rooftop residential systems
 - and commercial systems
- systems





TECHNICAL DATA

SOMERA 535-560W

THIS DATASHEET IS APPLICABLE FOR: SOMERA VSMH.72.AAA.05 (AAA=535-560)

Electrical Data^{1,2} All data refers to STC (AM 1.5, 1000 W/m², 25°C)

Peak Power P _{max} (Wp)	535	540	545	550	555	560
Maximum Voltage V _{mpp} (V)	41.6	41.7	41.8	41.9	42	42.1
Maximum Current I _{mpp} (A)	12.87	12.96	13.05	13.14	13.23	13.32
Open Circuit Voltage V_{oc} (V)	49.4	49.5	49.6	49.7	49.8	49.9
Short Circuit Current I _{sc} (A)	13.56	13.64	13.73	13.82	13.95	14.05
Module Efficiency (%)	20.75	20.94	21.13	21.33	21.52	21.72

1) STC:1000 W/m² irradiance, 25°C cell temperature, AM1.5g spectrum according to EN 60904-3. | 2) Power measurement uncertainty is within +/- 2%.

Electrical Parameters at NOCT³

Power (W)	399.20	402.80	406.70	410.60	414.20	418.10
V@P _{max} (V)	38.40	38.40	38.70	38.80	39.10	39.20
I@P _{max} (A)	10.39	10.48	10.51	10.58	10.59	10.66
V _{oc} (V)	46.00	46.00	46.20	46.20	46.70	46.80
I _{sc} (A)	10.96	11.06	11.09	11.17	11.17	11.24

NOCT irradiance 800 W/m², ambient temperature 20°C, wind speed 1 m/sec

Temperature Coefficients (Tc) permissible operating conditions

Tc of Open Circuit Voltage	-0.27%/°C
Tc of Short Circuit Current	0.050%/°C
Tc of Power	-0.35%/°C
Maximum System Voltage	1500V
NOCT	45°C ± 2°C
Temperature Range	-40°C to + 85°C

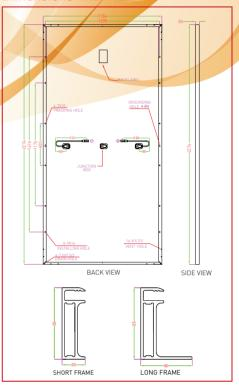
Mechanical Data

Length × Width × Height	2274 × 1134 × 35mm (89.53 × 44.65 × 1.38 inches)	
Weight	28.2 Kg (62.17 lbs)	
Junction Box	IP68, Split Junction Box with individual bypass diodes	
Cable & Connectors#	200 mm (+ve terminal) and 300 mm (-ve terminal) length cables,MC4 Compatible/MC4 Connectors	
Application Class	Class A (Safety class II)	
Superstrate##	3.2 mm (0.125 inches) high transmission low iron tempered glass, AR coated	
Cells	72 Mono PERC (144 half-cells) P-Type solar cells	
Back Sheet	Composite film	
Frame	Anodized aluminium frame with twin wall profile	
Mechanical Load Test	5400 Pa (Snow load), 2400 Pa (Wind load)	
Maximum Series Fuse Rating	25A	

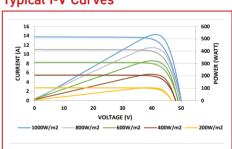
Warranty and Certifications

Product Warranty**	12 years
	Linear Power Warranty for 27 years with 2% for 1st year degradation and 0.55% from year 2 to year 27
	IEC 61215 : 2016, IEC 61730 : 2016, IEC 61701, IEC 62716, IEC 60068-2-68, IEC 62804, CE, CEC (California), UL 61215, UL 61730, CAN-CSA

Dimensions in mm

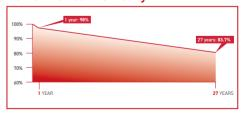


Typical I-V Curves⁴



Average relative efficiency reduction of 5% at 200 W/m² according to EN 60904-1.

Performance Warranty



Packaging Information

Quantity /Pallet	31
Pallets/Container (40'HC)	20
Quantity/Container (40'HC)	620

^All (*) certifications under progress. | ** Refer to Vikram Solar's warranty document for terms and conditions. | * 400mm(15.75 inches), 1000mm(39.37 inches), 1200mm (47.24 inches) cable lengths are also available | "*Anti-glare Glass is also available

CAUTION: READ SAFETY AND INSTALLATION MANUAL BEFORE USING THE PRODUCT.

Specifications included in this datasheet are subject to change without notice. Electrical data without guarantee. Please confirm your exact requirement with the company representative while placing your order. Vikram Solar and all its accompanying logos are trademarks of Vikram Solar Limited registered in India.

sales@vikramsolar.com

www.vikramsolar.com