





Micro-Grid System





64kWh / 128kWh/ 192kWh

Product Description

MEGACUBE 50kW Battery Energy Storage Systems have been created to be a install ready and cost effective on-grid, hybrid, off-grid commercial/industrial battery energy storage systems.



Multiple applications

Applications of the MEGACUBE include micro-grid, backup power, peak shaving, time of use bill management, frequency regulation, voltage support, renewable integration, and islanding.



Ready to fit anywhere

MEGACUBE 50kW
battery energy
storage solution is the
ideal fit for large
residential or light
commercial
applications. Each
commercial BESS is
manufactured to be
install ready



The future of solar energy storage

Lithium Iron Phosphate (LiFePO4) battery systems connected at high voltage come with 5000 cycle warranty and up to 80% DOD (Depth of Discharge) @ 1C 25°C







Large Scale Li-Ion Battery ESS (LFP) - About

Each BESS is designed and shipped with the batteries pre- installed utilizing UN 3536 shipping standards. Each BESS container has a PV inverter making it easy for completing your renewable energy project. Multiple functionality modes allows simple switching between Grid, PV, or Genset enabling better user control and stability.

All system systems are offered in either 400VAC or 480VAC 3 phase.

BESS Benefits

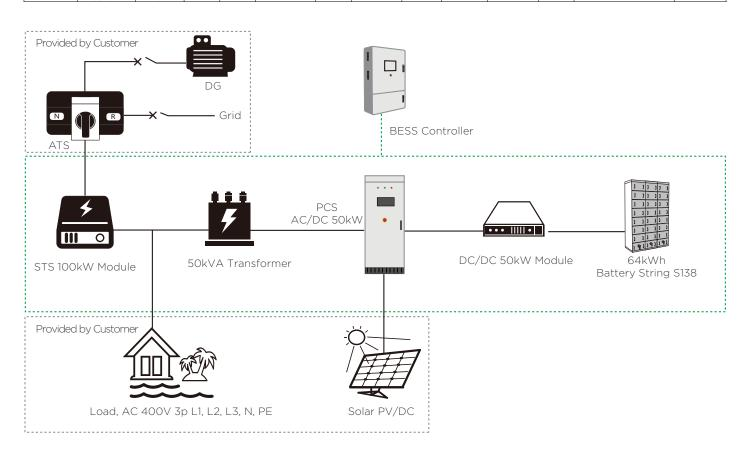
- Demand Charge Reduction
- Energy Independence (w/PV)
- Peak Load Shifting
- Full Back Up Power
- Small Footprint to Power Ratio
- PV & Genset Ready to Connect
- Can Integrate with Solar + Car Charging

Common Applications

- Large Residences
- Small Business' & Factories
- Shopping and Distribution Centers
- Offices Buildings
- Schools and Libraries
- Island communities
- EV Stations

Item	S-MGC 50-64	S-MGC 50-128	S-MGC 50-192	
DC Data				
Battery chemistry	Lithium Iron Phosphate (LFP)			
Cell life cycle	80% Retention with 5,000 Cycles @ 1C 25C			
Cell spec	3.2V/90Ah			
String configuration	2P112S			
Number of strings	1	2	3	
Rack rated energy capacity	64kWh	128kWh	192kWh	
DC rated energy capacity	64.5kWh	129.0kWh	193.5kWh	
Rated voltage	358.4V			
Voltage range	313.6V~397.6V			
BMS communication interface	RS485, Ethernet			
BMS communication protocol	Modbus RTU, Modbus TCP			
AC Data				
Rated AC power	50kW			
Maximum AC power	55kW			
Rated grid voltage	400V			
Grid voltage range	315%			
AC rate of current	72A			
Output THDi	≤3%			
AC PF	Listed: 0.8-1 leading or lagging (Controllable) Actual: 0.1-1 leading or lagging (Controllable)			
Grid frequency range	50/6032.5Hz/59.5-60.5Hz			
Isolation method	3 Phase 4 Line Transformer			
General Data				
Dimension w/o clearances (L*W*H)	2,200*1,300*2,490mm			
Weight of the whole system	<2.7t	<3.4t	<4.4t	
Degree of protection	IP54			
Operating temperature range	-20~40 °C			
Relative humidity	0-95% (non-condensing)			
Max working altitude	3,000m/9,842ft			
Cooling concept of DC hatch	HVAC			
Communication interfaces	RS485, Ethernet, GPRS			
Certifications	UL1973, UL9540A, IEC62619, CE , UN38.3			

Product Series	Part #	Energy (kWh)	PCS Power (kW)	Max PV (kW)	PV Voltage Range (V)	PV MPPT Inputs	Battery String	Number of Strings	Battery String (V)	DC/DC Converter (kW)	STS (kW)	Dimension w/o clearances (L*W*H) (mm)	Container Size (feet)
	M50-64	64						1					
S-MGC-50	M50-128	128	50	100	520 to 900	1	M138-7P9	2	358	50	100	2200 x 1300 x 2490	7'
	M50-192	192	Ī					3					





BESS's Include:

- Battery Racks & Wiring (LFP)
- BESS Controller with Battery Management System
- High Voltage Units (BMS)
- 50kW Power Conversion System (PCS) (DC/AC)
- 50kW PV Inverter (DC/DC)
- 50kW Transformer
- 100kW STS (excludes N/A systems)
- 7 foot Storage Container
- HVAC System
- Fire Suppression System
- Installation Manuals, Certificates, Usage Guide, etc.

Item	Data
Battery module	M138-7P9
Pack QTY	7
Nominal capacity	64kWh
Discharge cutoff voltage - Rated voltage - Charge cutoff voltage	314V~358V~398V
Pack	3.2V/90Ah@2P16S
String measuring voltage range	100~1,000V
String voltage detection accuracy	30.5%
String voltage sampling period	100ms
String measuring current range	3300A
String current detection accuracy	≤1%
String temperature detection accuracy	32 ℃
SOC calculation accuracy	≤7%
Input insulation resistance	≥10M Ω , 1,000V DC
Communication	Ethernet, CAN, RS485
System cycle life	≥5,000 cycles@1C, 25° C
Dimension (W*D*H)	400*750*2,050mm
Weight	690kg
Certifications	UL1973, UL9540A, IEC62619, CE , UN38.3

Item	Data
DC voltage range	250V~520V
PV voltage range	520V~900V
Maximum DC current	150A
Maximum PV current	192A
Rated output power	50kW
Rated grid voltage	400V
Grid voltage range	315%
The frequency range of the power grid	50/6032.5Hz
AC rated current	72A
AC PF	Actual: 0.1-1 leading or lagging (Controllable)
Off-grid voltage	400Vor 480V
Off-grid voltage range	310%
Off-grid frequency	50/60Hz
Weight	520kg



Battery String-S138

- 1C Charge/Discharge
- The energy supply can be a single battery string or parallel battery strings
- Easy configuration and maintenance



Power Conversion System

- Single-stage three-level modularization
- Multi-branch input to reduce battery series and parallels connection
- PV, DGEN, and Grid ready



Battery Pack-P9







TCP / RS485

TCP / RS485

Life span >5,000 cycles @ 1C 25C

Item	Data				
Capacity (kWh)	9.216kWh				
Rated voltage	51.2V				
Discharge cut-off voltage	44.8V				
Charge cut-off voltage	56.8V				
Cycle life	>6,000 cycles@0.5C 25℃				
Voltage detection accuracy of battery cell	310 mV				
Temperature detection accuracy of battery cell ±2°C					
Balancing current of battery cell	≥150mA				
Range of voltage measurement for battery cell 1-5 V					
Battery balancing method	Passive balancing				
Certifications	UL1973. IEC62619. UN38.3				



M138-HVU







Rich interface



Dual-channel power supply

Item	Data
Circuit breaker	160A~250A
Hall sensor	300A
Leakage current sensor	50mA
Fuse	250A
Error range of voltage detection accuracy	31%
Error range of Current detection accuracy	31%
Temperature detection accuracy	±2°C
Operating life	10 years
Certifications	UL1973



BESS Controller



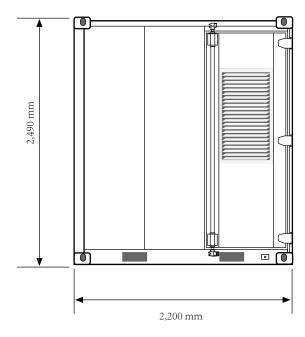


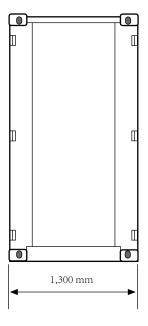


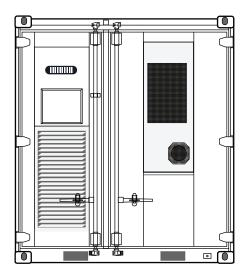
Pre-enginered Easy configuration control strategy

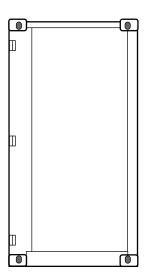
Cloud base date communication

ltem	Data
Dimension	480x796x230mm
Power interface	AC 220V, 50/60Hz
PCS communication	TCP / RS485
HVU communication	TCP/IP
HVAC communication	RS485
Relay	24 dry contacts inputs / outputs
Grid control application	Time shifting, peak shaving, renewable moving average
Off-grid control application	Backup power, PV/DG/EV/ESS integrated micro-grid control
Battery management system	DC busbar incoming control

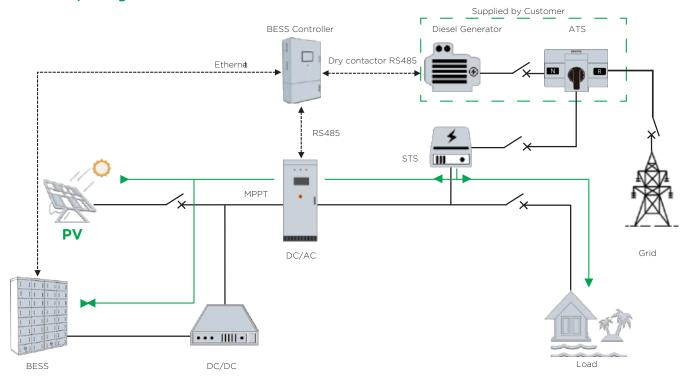




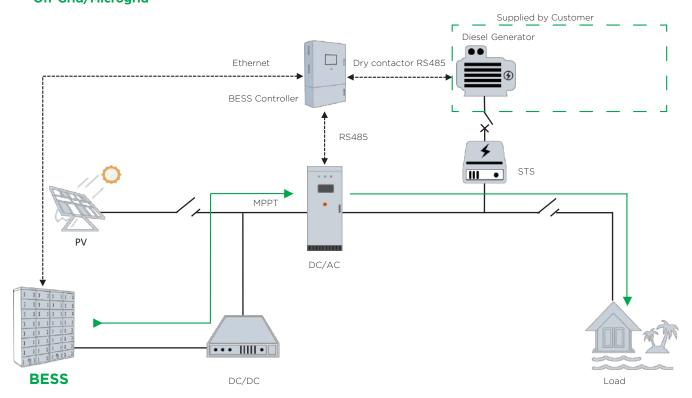




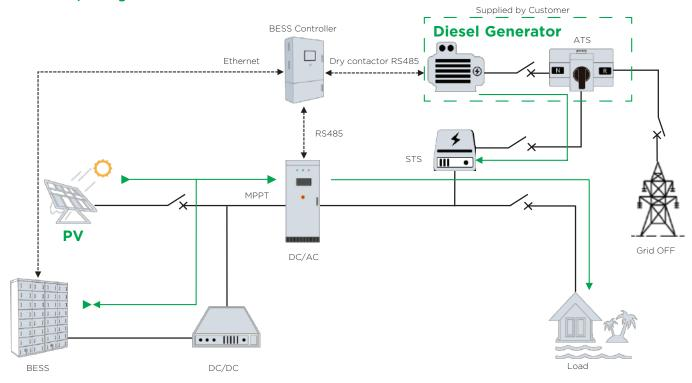
1. PV & BESS Operation Off-Grid/Microgrid



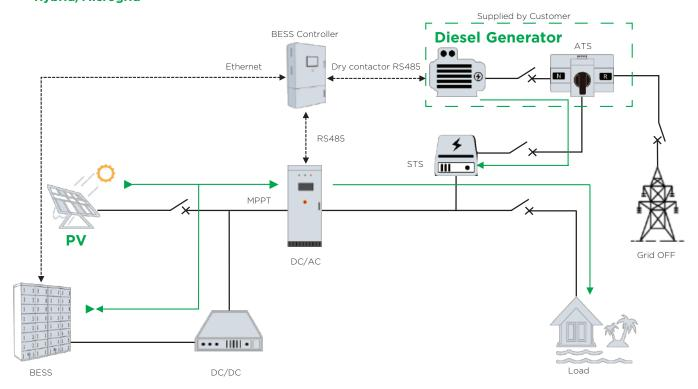
2.BESS Power Operation Off-Grid/Microgrid



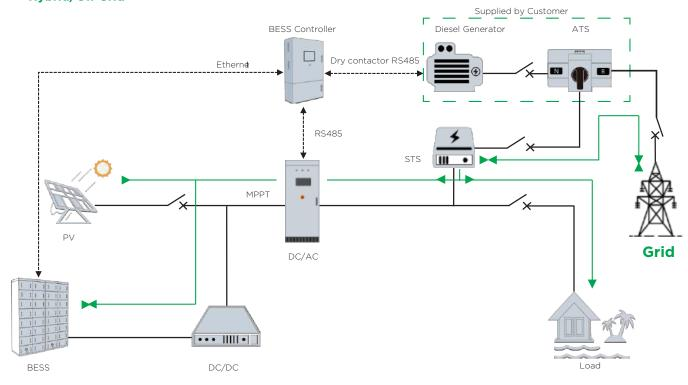
3. Diesel Gen Power Operation Off-Grid/Microgrid



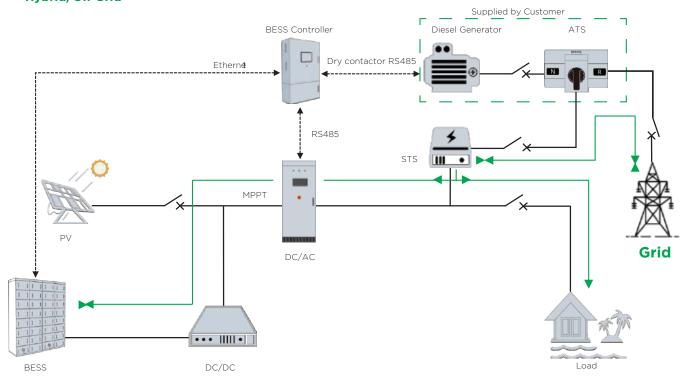
4.PV + Genset Operation Hybrid/Microgrid



5. PV + Grid Operation Hybrid/On-Grid



6. Grid Operation Hybrid/On-Grid





BESS System Monitoring

A cloud based energy management system (EMS) monitors the loads at the PV power station, grid access point, and at the energy storage systems grid access point in real-time.

By monitoring real-time data, and taking safety & stability constraints into consideration, the cloud based EMS can dynamically adjust the energy storage system's charge/discharge strategies.







Shinson Technology Co.,Ltd

- ♥ Block#201,No.9 Chuangye Road, Changzhou,Jiangsu,PRC
- info@shinsontech.com
 info@shinsontech.com
- www.shinsontech.com