

M/ET-PD-EN2023V2 info@elite-solar.com



### PERC BIFACIAL MODULE



### **High Power Generation**

Bifacial technology enables additional energy harvesting from rear side(up to 25%)



#### **High Efficiency**

Higher module conversion efficiency benefit from half-cut cell structure (low resistance characteristic,less mismatch loss).



#### Severe Weather Resilience

Certified to withstand: wind load (2400 Pascal) and snow load (5400 Pascal).



#### **PID Resistance**

Excellent Anti-PID performance guarantee limited power degradation for mass production.



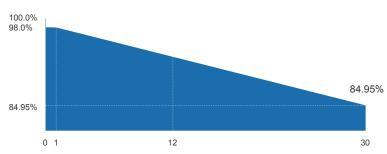
## **Durability Against Extreme Environmental Conditions**

High salt mist and ammonia resistance.



# **WARRANTY**

EliTe Solar Mono Module Linear Performance Warranty



1st year  $\leq$  2%, 2nd~30th years  $\leq$  0.45% / year



Guarantee on product material and workmanship



Linear power output warranty









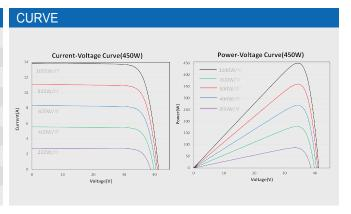




ETECTRICAL SPECIFICATIONS											
Module Type	ET-M760BH440TW/TB		ET-M760BH445TW/TB		ET-M760BH450TW/TB ET		ET-M760BH	Г-M760BH455TW/ТВ		ET-M760BH460TW/TB	
STC/NOCT	STC	NOCT	STC	NOCT	STC	NOCT	STC	NOCT	STC	NOCT	
Maximum Power -P <sub>mp</sub> (W)	440	330	445	334	450	338	455	342	460	346	
Open Circuit Voltage -V <sub>oc</sub> (V)	41.10	38.44	41.21	38.54	41.33	38.64	41.44	38.74	41.56	38.84	
Short Circuit Current -I <sub>sc</sub> (A)	13.69	11.29	13.77	11.36	13.85	11.43	13.94	11.50	14.03	11.56	
Maximum Power Voltage -V mp (V	34.30	30.84	34.50	31.04	34.70	31.24	34.85	31.44	35.07	31.63	
Maximum Power Current -I mp (A)	12.83	10.70	12.90	10.76	12.97	10.82	13.06	10.88	13.12	10.94	
Module Efficiency STC-η <sub>m</sub> (%)	(%) 20.3%		20.6%		20.8%		21.0%		21.3%		
Power Tolerance (W)					0-+;	3%					
Pmax Temperature Coefficient -0.339%/°C											
Voc Temperature Coefficient					-0.251	%/°C					
Isc Temperature Coefficient					+0.046	6%/°C					
Fire Performance			Class C(IEC)/Type 1(UL)								

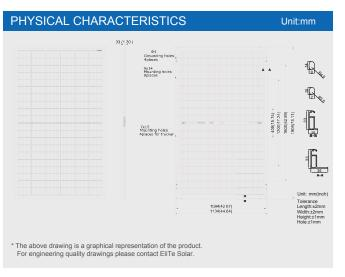
REAR SIDE POWER GAIN (ET-M760BH450TW)				
Power Gain	10%	15%	20%	25%
Maximum Power -P <sub>mp</sub> (W)	495	518	540	563
Open Circuit Voltage -V oc (V)	41.33	41.33	41.33	41.33
Short Circuit Current -I <sub>sc</sub> (A)	15.07	15.76	16.44	17.12
Maximum Power Voltage -V mp (V)	34.70	34.70	34.70	34.70
Maximum Power Current -I mp (A)	14.27	14.91	15.56	16.21

MECHANICAL SPECIFICATIONS			
External Dimension	1908 x 1134 x 33mm		
Weight	24kg		
Solar Cells	PERC Mono crystalline 182 x 91mm (120pcs)		
Front Glass	3.2mm AR coating tempered glass		
Frame	Anodized aluminium alloy		
Junction Box	IP68, 3 diodes		
Cable Length (Including Connector)	4.0 mm²(12AWG), Portrait:200mm(+)/400mm(-);Or customized		
Connector	MC4 Compatible		
Power Bifaciality*	70%±10%		



APPLICATION CONDITIONS	
Maximum System Voltage	1500VDC
Maximum Series Fuse Rating	30A
Operating Temperature	-40~+85 °C
Nominal Operating Cell Temperature	45±2 °C
Mechanical Load	5400Pa/2400Pa

PACKING MANNER	
Container	40'HQ
Pieces per Pallet	33
Size of packing (mm)	1944*1130*1264
Weight of packing (kg)	832
Pieces per Container	792/753(NA)



**Note:** The specifications are obtained under the Standard Test Conditions (STCs): 1000 W/m² solar irradiance, 1.5 Air Mass, and cell temperature of 25°C. The NOCT is obtained under the Test Conditions: 800 W/m², 20°C ambient temperature, 1m/s wind speed, AM 1.5 spectrum. Please contact info@elite-solar.com for technical support. The actual transactions will be subject to the contracts. This parameter is for reference only and it is not a part of the contracts. The specifications are subject to change without prior notice.