

M/ET-PD-EN2023V2 info@elite-solar.com



PERC BIFACIAL MODULE



High Power Generation

Bifacial technology enables additional energy harvesting from rear side(up to 25%)



High Efficiency

Higher module conversion efficiency benefit from half-cut cell structure (low resistance characteristic,less mismatch loss).



Severe Weather Resilience

Certified to withstand: wind load (2400 Pascal) and snow load (5400 Pascal).



PID Resistance

Excellent Anti-PID performance guarantee limited power degradation for mass production.



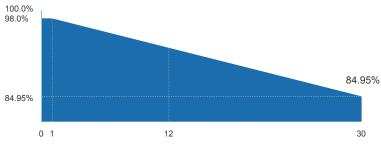
Durability Against Extreme Environmental Conditions

High salt mist and ammonia resistance.



WARRANTY

EliTe Solar Mono Module Linear Performance Warranty



1st year \leq 2%, 2nd~30th years \leq 0.45% / year



Guarantee on product material and workmanship



Linear power output warranty









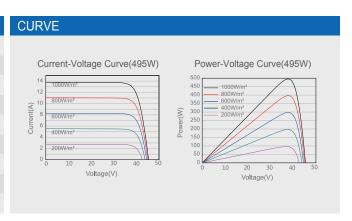




ETECTRICAL SPECIFICATIONS										
Module Type	ET-M766BH485TW/TB		ET-M766BH490TW/TB		ET-M766BH495TW/TB ET		ET-M766BH	500TW/TB	ET-M766BH505TW/TB	
STC/NOCT	STC	NOCT	STC	NOCT	STC	NOCT	STC	NOCT	STC	NOCT
Maximum Power -P _{mp} (W)	485	367	490	370	495	374	500	378	505	382
Open Circuit Voltage -V _{oc} (V)	45.20	42.30	45.33	42.43	45.46	42.56	45.59	42.69	45.72	42.82
Short Circuit Current -I _{sc} (A)	13.72	11.06	13.79	11.13	13.86	11.19	13.93	11.26	14.00	11.33
Maximum Power Voltage -V mp (V	37.81	35.67	37.99	35.76	38.17	35.83	38.35	35.90	38.53	35.97
Maximum Power Current -I mp (A)	12.83	10.28	12.90	10.36	12.97	10.44	13.04	10.53	13.11	10.62
Module Efficiency STC-η _m (%)	20.	4%	20.6%		20.8%		21.1%		21.3%	
Power Tolerance (W)					0-+;	3%				
Pmax Temperature Coefficient -0.339%/°C										
Voc Temperature Coefficient				-0.251%/°C						
Isc Temperature Coefficient					+0.046	6%/°C				
Fire Performance	ire Performance Class C(IEC)/Type 1(UL)									

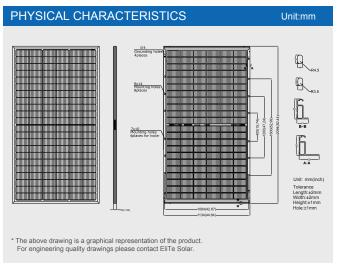
REAR SIDE POWER GAIN (ET-M766BH500TW)				
Power Gain	10%	15%	20%	25%
Maximum Power -P _{mp} (W)	550	575	600	625
Open Circuit Voltage -V oc (V)	45.59	45.59	45.59	45.59
Short Circuit Current -I _{sc} (A)	15.21	15.90	16.59	17.28
Maximum Power Voltage -V mp (V)	38.35	38.35	38.35	38.35
Maximum Power Current -I mp (A)	14.35	15.00	15.65	16.30

MECHANICAL SPECIFICATIONS				
External Dimension	2094 x 1134 x 33mm			
Weight	26kg			
Solar Cells	PERC Mono crystalline 182 x 91mm (132pcs)			
Front Glass	3.2mm AR coating tempered glass			
Frame	Anodized aluminium alloy			
Junction Box	IP68, 3 diodes			
Cable Length (Including Connector)	4.0 mm²(12AWG), Portrait:200mm(+)/400mm(-);Or customized			
Connector	MC4 Compatible			
Power Bifaciality*	70%±10%			



APPLICATION CONDITIONS	
Maximum System Voltage	1500VDC
Maximum Series Fuse Rating	30A
Operating Temperature	-40~+85 °C
Nominal Operating Cell Temperature	45±2 °C
Mechanical Load	5400Pa/2400Pa

PACKING MANNER	
Container	40'HQ
Pieces per Pallet	33
Size of packing (mm)	2130*1130*1264
Weight of packing (kg)	899
Pieces per Container	726/693(NA)



Note: The specifications are obtained under the Standard Test Conditions (STCs): 1000 W/m² solar irradiance, 1.5 Air Mass, and cell temperature of 25°C. The NOCT is obtained under the Test Conditions: 800 W/m², 20°C ambient temperature, 1m/s wind speed, AM 1.5 spectrum. Please contact info@elite-solar.com for technical support. The actual transactions will be subject to the contracts. This parameter is for reference only and it is not a part of the contracts. The specifications are subject to change without prior notice.