

SKM4F-54D2 420~435 Watt

BLACK FRAME BIFACIAL DOUBLE GLASS MODULE

N-Type

0~+3% Positive power tolerance

SKM4F-54D2 bifacial double glass mono crystalline silicon solar module, which is particularly designed for rooftops, makes installation much easier. With N-Silicon technology, its extraordinarily high efficiency enables you to install as many as you can in a limited area and its excellent performance provides more yield.







Key Features



SynMax-2 Technology

Innovated cell structure brings extremely high efficiency



Lower LID/LETID

N-Silicon technology provides better reliability and lower LID/LETID



Better Temperature Coefficient

Better temperature coefficient provides less hot loss



Longer Life-span yield

0.4% annual power degradation and 30 year linear power warranty.



PID Resistance

Excellent Anti-PID performance



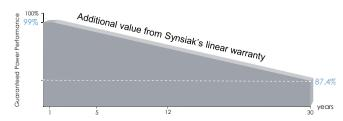
Excellent Low Irradiance Performance

Longer working hours and more power

22.3%Max Efficiency

25 Years
Product Warranty

Linear Performance Warranty



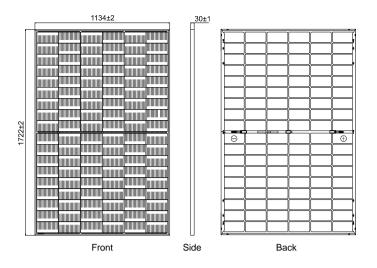
25 Years Product Warranty

30 Years Linear Power Warranty

1% First Year Degradation

0.4% from Second Year

Version No.: SKM4F-54D2 Global_EN_V2.7_202301



PACKAGING CONFIGURATION

(Two pallets = One stack)

36pcs/pallets, 72pcs/stack, 936pcs/ 40'HQ Container

MECHANICAL CHARACTERISTICS				
Cell Type	N type Mono-crystalline			
No. of Cells	108 cells			
Dimensions	1722(±2)×1134(±2)×30(±1)mm			
Weight	21.3kg±3%			
Front Glass	1.6mm, Anti-Reflection Coating			
Rear Glass	1.6mm, Heat Strengthened			
Frame	Anodized Aluminum Alloy			
Max Static Loading	5400Pa(front)/2400Pa(rear)			
Junction Box	IP68 Rated			
Output Cables	4.0 mm2, cable length: 1200 mm or Customized Length			


SPECIFICATIONS					
Module Type	SKM4F-54D2-420	SKM4F-54D2-425	SKM4F-54D2-430	SKM4F-54D2-435	
Maximum Power (Pmax/W)	420	425	430	435	
Maximum Power Voltage (Vmp/V)	32.26	32.55	32.85	33.14	
Maximum Power Current (Imp/A)	13.02	13.06	13.09	13.13	
Open-circuit Voltage (Voc/V)	38.76	39.04	39.53	40.02	
Short-circuit Current (Isc/A)	13.54	13.56	13.57	13.58	
Module Efficiency STC (%)	21.5	21.8	22.0	22.3	
Operating Temperature	-40°C~+85°C				
Maximum System Voltage	1500VDC				
Maximum Series Fuse Rating	30A				
Power Tolerance	0~+3%				
Refer. Bifacial Factor	80±10%				
STC	Irradiance 1000W/M2, cell temperature 25°C, AM 1.5				

TEMPERATURE RATINGS

Temperature Coefficient of Pmax -0.30%/°C -0.25%/°C Temperature Coefficient of Voc Temperature Coefficient of Isc +0.046%/°C Nominal Operating Cell Temperature 45±2°C (NOCT)

Current-Voltage & Power-Voltage Curve (430W)

Temperature Dependence of $\rm I_{sc}, \ V_{oc}, \ P_{max}$





Email: support@synsiak.com Website: www.synsiak.com