



78HL4-(V) 615-635 Watt

MONO-FACIAL MODULE

N-type



N-type Technology

N-type modules with Tunnel Oxide Passivating Contacts (TOPCon) technology offer lower LID/LeTID degradation and better low light performance.



Durability Against Extreme Environment

High salt mist and ammonia resistance.



SMBB Technology

Better light trapping and current collection to improve module power output and reliability.



HOT 2.0 Technology

N-type modules with JinkoSolar's HOT 2.0 technology offer better reliability and efficiency.



Mechanical Load Enhanced

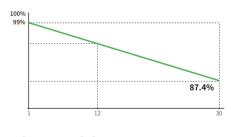
Certified to withstand: 5400 Pa front side max static test load 2400 Pa rear side max static test load



Anti-PID Guarantee

Minimizes the chance of degradation caused by PID phenomena through optimization of cell production technology and material control.





- 12 year
 30 year
 1%
 0.4%

 Product Warranty
 Linear Power Warranty
 First-year Degradation Over 30 Years
 Annual Degradation Over 30 Years
- IEC61215 (2016) / IEC61730 (2016)
- IEC61701 / IEC62716 / IEC60068 / IEC62804
- ISO9001:2015: Quality Management System
- ISO14001:2015: Environment Management System
- ISO45001:2018: Occupational health and safety management systems



JKM615-635N-78HL4-(V)-F6-EN

78HL4-(V) 615-635 Watt

Mechanical Characteristics

Cell Type	N -type Mono-crystalline
No. of cells	156 (78×2)
Dimensions	2465×1134×35 mm
Weight	29.5 kg
Front Glass	3.2 mm, Anti-Reflection Coating, High Transmission, Low Iron, Tempered Glass
Frame	Anodized Aluminium Alloy
Junction Box	IP68 Rated
Protection Class	Class II
IEC Fire Type	Class C
Output Cables	4.0 mm² (+): 400 mm , (-): 200 mm or Customized Length

Packaging Configuration

Pallet Dimensions	2495×1120×1249 mm
Packing Detail	31 pcs/pallets, 62 pcs/stack,
(Two pallets = One stack)	496 pcs/ 40'HQ Container

Specifications (STC)

Maximum Power - Pmax [Wp]	615	620	625	630	635
Maximum Power Voltage - Vmp [V]	46.81	46.97	47.14	47.30	47.46
Maximum Power Current - Imp [A]	13.14	13.20	13.26	13.32	13.38
Open-circuit Voltage - Voc [V]	56.25	56.40	56.55	56.70	56.85
Short-circuit Current - Isc [A]	13.80	13.86	13.92	13.98	14.04
Module Efficiency STC [%]	22.00	22.18	22.36	22.54	22.72
Power Tolerance			0~+3%		
Temperature Coefficients of Pmax			-0.29 %/°C		
Temperature Coefficients of Voc			-0.25 %/°C		
Temperature Coefficients of Isc			0.045 %/°C		
		-			

STC: Irradiance 1000W/m², Cell Temperature 25°C, AM=1.5

Specifications (NOCT)

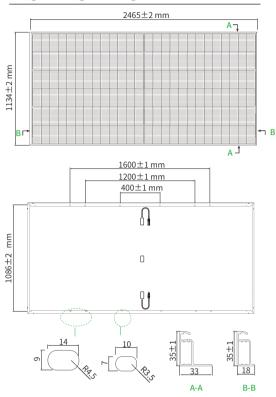
Maximum Power - Pmax [Wp]	463	467	471	475	479
Maximum Power Voltage - Vmp [V]	43.85	44.00	44.14	44.29	44.43
Maximum Power Current - Imp [A]	10.57	10.62	10.67	10.72	10.77
Open-circuit Voltage - Voc [V]	53.43	53.57	53.72	53.86	54.00
Short-circuit Current - Isc [A]	11.14	11.19	11.24	11.28	11.33

NOCT: Irradiance 800W/m², Ambient Temperature 20°C, AM=1.5, Wind Speed 1m/s

Application Conditions

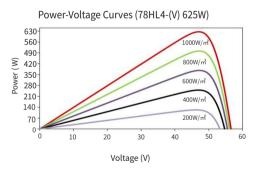
Operating Temperature	-40 °C ~ +85 °C
Maximum System Voltage	1000/1500 VDC (IEC)
Maximum Series Fuse Rating	25 A
Nominal Operating Cell Temperature - NOCT	45±2 ℃

Engineering Drawings

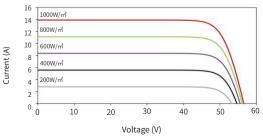


Note: For specific dimensions and tolerance ranges, please refer to the corresponding detailed module drawings.

Electrical Performance



Current-Voltage Curves (78HL4-(V) 625W)





No.1, Lane 1466, Shen Chang Road, Minhang District, Shanghai, China Tel: +86-21-51808777 Fax: +86-21-51808600 www.jinkosolar.com

JKM615-635N-78HL4-(V)-F6-EN

NOTE: Please read the safety and installation manual before using the product. We reserve the right of final interpretation. The specifications in this datasheet are subject to change without notice.