


GKA157M72 390W-410W





GKA157M72BK

BLACK VERSION

KEY FEATURES



M Busbar Solar Cell

M Busbar Solar Cell design improves module efficiency and offers better aesthetic appearance for rooftop installation.



High Efficiency:

Higher module conversion efficiency(up to 21.13%) benefit from Passivated Emmiter Rear Contact (PERC) technology.



PID Resistance:

Excellent Anti-PID performance guarantee limited power degradation for mass production.



Low-light Performance:

Advanced glass and cell surface textured design ensure excellent performance in low-light environment.




Severe Weather Resilience:

Certified to withstand: wind load (2400 Pascal) and snow load (5400 Pascal).



DURABILITY AGAINST EXTREME ENVIRONMENTAL CONDITIONS:

High salt mist and ammonia resistance certified.



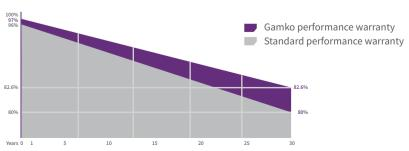
★ GAMKO SOLAR MODULE BOM

CELLS: TIER 1 BRANDS SOLAR CELLS TEMPERED GLASS: ULTRA-CLEAR **EVA:**TRANSPARENCY>93% BACKSHEETS: REFLECTIVITY>80%, TPT

JUNCTION BOX: IP67 MAX 30A SILICON GEL: UV, AGING-RESISTANT FRAME: ANODIZED ALUMINUM 6005-T5

LINEAR PERFORMANCE WARRANTY

12 Year Product Warranty · 30 Year Linear Power Warranty



★ GAMKO QUALITY CONTROL

- ◆ 2 EL testing avoid cells cracking of each solar module.
- 2 Power flash testing avoid false welding and insufficient power of each module.
- Packing tightly with angle protection avoid transportation broken.
- Gamko official Warranty cover all Gamko solar module30 years.

35 www.gamkosolar.com www.gamkopower.com



GKA157M72 390W-410W





ELECTRICAL CHARACTERISTICS AT STC					
Maximum Power(P _{max})	390W	395W	400W	405W	410W
Open Circuit Voltage (Voc)	50.10V	50.40V	50.60V	50.90V	51.60V
Short Circuit Current (Isc)	9.92A	9.99A	10.07A	10.15A	10.13A
Voltage at Maximum Power (V _{mpp})	41.10V	41.30V	41.50V	41.70V	42.30V
Current at Maximum Power (Impp)	9.49A	9.56A	9.64A	9.71A	9.69A
Module Efficiency (%)	20.10%	20.36%	20.61%	20.87%	21.13%

ELECTRICAL CHARACTERISTICS AT NOCT					
Maximum Power(P _{max})	289W	292W	296W	300W	303W
Open Circuit Voltage (Voc)	46.10V	46.40V	46.60V	46.80V	47.50V
Short Circuit Current (Isc)	8.03A	8.10A	8.16A	8.22A	8.20A
Voltage at Maximum Power (V _{mpp})	37.50V	37.70V	37.80V	38.00V	38.60V
Current at Maximum Power (Impp)	7.69A	7.75A	7.81A	7.87A	7.85A

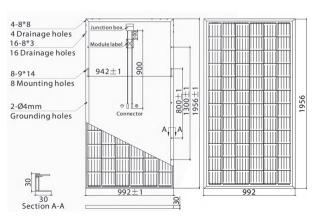
STC: Irradiance 1000W/m2, Cell temperature 25°C, AM1.5; Tolerance of Pmax: ±3%; Measurement Tolerance: ±3%, Pmax According Gamko's official testing. NOCT: Irradiance 800W/m², ambient temperature 20°C, wind speed 1m/s; Tolerance of Pmax: ±3%; Measurement Tolerance: ±3%, Pmax According Gamko's official testing.

MECHANICAL CHARACTERISTICS		
Cell type	Monocrystalline PERC 157*157mm	
Number of cells	72(6x12)	
Module dimensions	1956*992*30MM	
Weight	21kg	
Front cover	3.2mm (0.13inches)tempered glass with AR coating	
Frame	Anodized aluminum alloy	
Junction box	IP67 rated (3 by pass diodes)	
Cable	4mm2(0.006inches2),Portrait: 900mm (35.43inches);	
Connector	PV compatible	

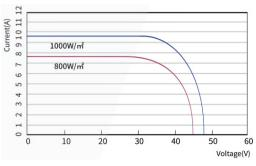
TEMPERATURE CHARACTERISTICS			
Nominal Operating Cell Temperature (NOCT)	45°C±2°C		
Temperature Coefficients of P _{max}	-0.36%/°C		
Temperature Coefficients of V _{oc}	-0.28%/°C		
Temperature Coefficients of Isc	-0.05%/°C		

PACKAGING	
Standard packaging	36pcs/pallet
Module quantity per 20' container	400pcs
Module quantity per 40' container	960pcs(HQ)

ENGINEERING DRAWINGS



Electrical Performance & Temperature Dependence



Specifications included in this datasheet are subject to change without notice.

www.gamkosolar.com www.gamkopower.com 36