

GAMMA SERIES™

COMMERCIAL & INDUSTRIAL SOLAR MONO | MONOFACIAL | PERC | PV MODULE

Power Range: 355W I 360W I 365W I 370W I 375W

Technology: PERC I Half cut cell I 9 Busbar I 120 Cells

Design: Single Glass I Silver Frame I White Backsheet

Module Efficiency: 20.2%

Cell Efficiency: 22.5%~23.3% Power Tolerance: 0~+5W

System Voltage: 1000/1500 V DC

Module Size: 69.72 x 41.19 x 1.38 inch

Module Weight: 46.30 lb.

Module Code: BVM6610M-XXXS-H-HC

DESIGNED TO PERFORM AND BUILT TO LAST

Our PV modules are designed with better technology in mind, made from robust product components, under stringent quality control steps and high-tech manufacturing processes.

PERC, half-cut, multi-busbar, and large cell designs enables our PV modules to pack more power per module, capture more photons, produce more energy, and provide reliable, dependable system performance under different installations requirements, difficult weather, or environmental conditions. Whether you are EPC, installer, contractor, or project developer, we have the right and better PV module for your residential, commercial, industrial, and utility scale solar projects.



Monocrystalline technology



P-Type semiconductor



Passivated emitter and rear cell technology



Half cut cell



Multi-Busbar cell



Large wafer design



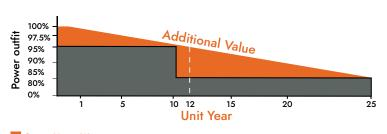
Beautiful aesthetic



Robust product component

WARRANTY

25- Year linear power warranty12 -Year product warranty



Output Linear Warranty

Standard Warranty

1 (12) years product warranty

2 Out linear warranty with 2.5% degradation in the 1st year and less than 0.6% degradation each year from 2nd year to 25th year

CERTIFICATES

UL 61730 | IEC 61215 | IEC 61730 | CEC Listed | CE

ISO 9001 Quality Management System

ISO 14001 Environmental Management System

ISO 45001 Occupational Health and Safety Management System

*Please contact with Boviet Solar representative for Full list of certificates according to local requirements and PV module product type.

ELECTRICAL CHARACTERISTICS I STC

Maximum Power (Pmax)	355W	360W	365W	370W	375W
Maximum Power Current (Imp)	10.7A	10.78A	10.87A	10.96A	11.06A
Maximum Power Voltage (Vmp)	33.23A	33.45A	33.63A	33.81A	33.96A
Short Circuit Current (Isc)	11.29A	11.37A	11.46A	11.54A	11.62A
Open Circuit Voltage (Voc)	40.02V	40.21V	40.38V	40.56V	40.75V
Module Efficiency	19.2%	19.4%	19.7%	20.0%	20.2%
Power Tolerance	0~+5W	0~+5W	0~+5W	0~+5W	0~+5W

STC: AM1.5 Irradiance 1000W/m, 25° C

ELECTRICAL CHARACTERISTICS I NOCT

Maximum Power (Pmax)	355W	360W	365W	370W	375W
Maximum Power (Pmax)	265.1W	268.8W	272.6W	276.3W	280.1W
Maximum Power Current (Imp)	8.57A	8.63A	8.71A	8.78A	8.86A
Maximum Power Voltage (Vmp)	30.98V	31.19V	31.35V	31.52V	31.66V
Short Circuit Current (Isc)	9.12A	9.19A	9.26A	9.32A	9.39A
Open Circuit Voltage (Voc)	37.44V	37.62V	37.78V	37.95V	38.13V

NOCT: AM 1.5 Irradiance $800/m^2$, 20° C, Wind speed 1m/s

MECHANICAL CHARACTERISTICS

Solar Cell	Monocrystalline I PERC PV Cells 166mm Cell I Half-cut I 9 Busbar I 120 (6x20) pcs in series
Solar Modules	Monofacial I 69.72 x 41.19 x 1.38 inch I Weight: 46.30 lb.
Module Glass	3.2 mm (0.13 inch) High transparency, low iron, AR-coated tempered glass
Module Frame	Frame 35 mm Ultra-strong anodized aluminum alloy frame
Module Junction Box	IP68 rated I 3 bypass diodes
Module Output Cable	4mm² (EU) I 12 AWG (US) 39.38 inch
Module Connector	Multi contact (MC4) compatible connectors
Module Encapsulant	EVA (ethyl vinyl acetate)
Module Backsheet	FFC backsheet
Module Fire Type	Type 1 Fire rated

PACKING INFORMATION

Pieces per pallet:	31
Pallets per container (40HQ):	26
Pieces per container (40HQ):	806
Pallet Weight:	1545.44 lb.
Pallet Dimension:	70.92 x 44.69 x 45.88 inch

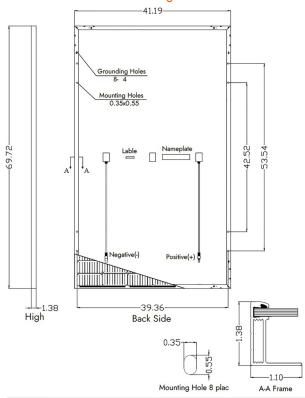
MAXIMUM RATING

Operating Temperature	-40°F~185°F
Maximum Series Fuse Rating	20A
Isc Temperature Coefficient	1000/1500V DC

THERMAL CHARACTERISTICS

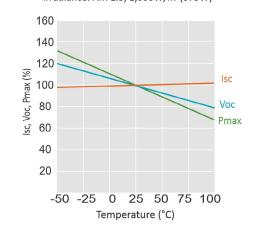
Pmax Temperature Coefficient	-0.35%/K
Voc Temperature Coefficient	-0.28%/K
Isc Temperature Coefficient	+0.049%/K
NOCT	113±35.6°F

PV Module: Mechanical Drawing



PV Module: IV Curve

Irradiance: AM 1.5, 1,000W/m²(375W)



PV Module: IV Curve

