25 year

linear warranty Topsola linear

quality assurance

ndustry P type mono

585~605W

quality assurance

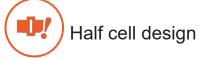


# TPS-120-CELL 210 HalfCell ----- Module

Topsola TPS\*\*\*M-120H2series modules, using the best quality P-type Mono cell with professional manufacturing technology to provide reliable quality assurance for the system power generation

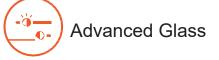


More reliable materials ensure the durability of the products.



The half-cut technology reduced the outdoor operating and hot spot temperature, which decrease the loss under the shade High power Output

The new generation of TPS Mono series products can achieve high power output by reducing resistance loss.



Our high-transmission glass features a unique anti-reflective coating that directs more light on the solar cells, resulting in a higher energy yield.

Topsolar enters the photovoltaic industry very first in China. It is a modern high-tech photovoltaic enterprise integrating research and development, sales, production and service, Companys brand " Topsola" founded in 2002 by the leading team, senior managers and technicians of the photovoltaic industry and registed in 16 different countires. Topsolar will adhere to the Chinese and worldwide market combining with the characteristics of open innovation, excellent operation management, first-class service, technology and products to fully build the company's core competitiveness, in order to achieve excellent industry reputation by provide valuable services to all clients

# TPS 120 CELL

HalfCell-Module (210CELL)

### **Electrical parameters at Standard Test Conditions (STC)**

Outputs	Pmax [W]	585	590	595	600	605
Maximum power voltage	Vmp[V]	34.12	34.31	34.50	34.69	34.88
Maximum power current	Imp[A]	17.15	17.20	17.25	17.30	17.35
Open circuit voltage	Voc[V]	41.00	41.20	41.40	41.60	41.80
Short circuit current	lsc[A]	18.20	18.25	18.30	18.35	18.40
Module efficiency	%	20.7%	20.8%	21.0%	21.2%	21.4%
Power of tolerance	[W]			0~+5		

\*Standard test conditions :(air mass AM1.5, irradiance 1000W/m<sup>2</sup>, cell temperature 25°C)

#### **Thermal Characteristics**

Nominal operating cell temperature	NOCT	°C	45+/-2
Temperature coefficient of Pmax	Y	%/°C	-0.356
Temperature coefficient of Voc	β	%/°C	-0.271
Temperature coefficient of lsc	α	%/°C	0.05

#### **Operating conditions**

Maximum system voltage	1500VDC	
Maximum fuse rating	30 A	
Operating temperature	-40°C to 85°C	
Maximum front static load (snow load)	5400Pa	
Maximum back static load (wind load)	2400Pa	
Max.hailstone impact (diameter/velocity)	25 mm/ 23m/s	
*Do not parallel two modules in the same box fuse		

**Construction materials** 

Glass (material/thickness)	Anti-Reflection Coating, High Transmission, Tempered Glass /3.2mm		
Cell (quantit y /type)	120/Mono		
Aluminum frame	Anodic alumina		
Junction box (protection class)	≥ IP68		
Cable (length / conductor cross- sectional area)	300mm/4mm²		

#### **General features**

Size (length/ width/height)	2172 mm / 1303 mm / 35 mm
Weight	31.5kg



Qualification and certification IEC 61215, IEC 61730, CE, MCS, GB/T19001:2016, GB/T24001:2016, IS045001:2018

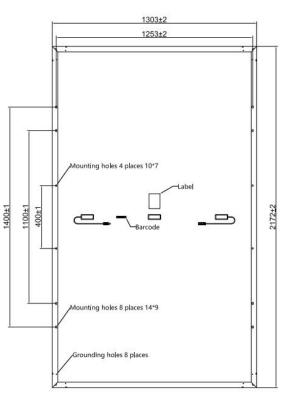
## **Packing specification**

The mode of transportation	Total per container	Numbers per palle
Container 40HQ	527	31

•Due to continuous innovation, research and product upgrades.The contents of specification can be changed slightly without prior notice.

•These data are not specific to a single module, but used to compare different models.

# **Engineering Drawings**





Warning: read the component installation instructions carefully before operating, installing, and running the Topsola modules.

