


MONOPERC -72 Cells

385 Wp I 390 Wp I 395 Wp I 400 Wp I (Monofacial)



Key Features



ALMM Approved PV module Manufacture Approved List of Models and Manufacturers



Positive Tolerance Cell Output

Guaranteed 0~+4.99 Wp positive tolerance to ensure power Positive output



High Module Conversion Efficiency

Higher module conversion efficiency (up to 19.95 %) benefit with PERC.



Excellent weak light performance

Advanced glass and surface texturing allow for excellent performance in low-light environment.



Extended Wind and Snow load Tests

Certified to withstand: wind load (2400 Pascal) and snow load (5400 Pascal).



Excellent PID Resistance



Excellent Anti-PID performance guarantee limited power degradation and certified for up-to 288 Hrs.



Withstanding Harsh Environment

Reliable quality leads to a better sustainability even in harsh environment like desert, farm and coastline, ammonia.



Rigorous Testing Criteria

100% EL inspection ensuring defect-free modules.



Current Sorting

To minimize the current mismatch losses to maximize system power output.



Excellent Durability and reliability

Tested & withstand for 3X IEC condition, certified by TÜV Rheinland

Linear Performance Warranty

Product Warranty 10 Years: Material & Processing. First year Degradation Upto -3.0%

Linear Power output 25: 2-25 Annual degradation -0.65%

Certifications and standards

IEC 61215, IEC 61730, IEC 61701, UL 61730 CEC, CEC-Aus, IEC 62716, IEC 62759, IEC 62804, IEC 62782, IEC 60068-2-68, IEC 61853





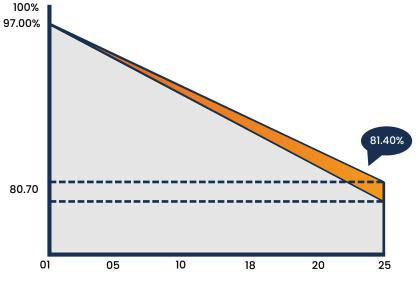







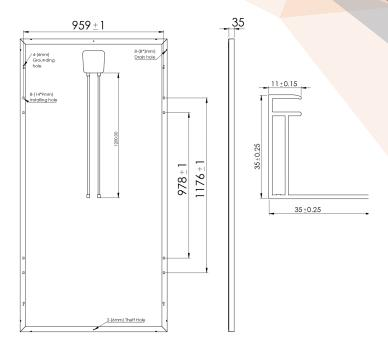












Electrical Data Performance

Conditions	STC	NOCT	STC	NOCT	STC	NOCT	STC	NOCT	
Peak Power Pmax(0 ~+ 4.99)Wp	385	283	390	289	395	293	400	296	
Maximum voltage, Vmpp	10.15	36.29	40.31	36.65	40.53	36.81	40.65	36.99	
Maximum current, Impp	9.59	7.82	9.67	7.89	9.75	7.96	9.85	8.02	
Open circuit voltage, Voc	48.58	44.27	48.78	44.71	49.04	44.91	49.19	45.13	
Short circuit current, Isc	10.06	8.30	10.15	8.37	10.23	8.45	10.34	8.51	
Module Efficiency(%)	19.20		19.45		19.70		19.95		
Operating Temperature(C)	-40°C~+85°C								
Maximum system voltage	1500 VDC								
Maximum series fuse rating	15A								
Power tolerance	0~+3%								
Temperature coefficients of Pmax	-0.38%/°C								
Temperature coefficients of Voc	-0.30%/°C								
Temperature coefficients of Isc	0.051%/°C								
Nominal operating cell temperature (NOCT)					45 ± 2 °C				
Fire Safety	Class-C								
Application	Class-A								
Safety Class				Class I					

STC: Irradiance 1000 W/m2 module temperature 25* °C, Am=1.5; NOCT: Irradiance 800 W/m2, ambient teperature 20°C, Am=1.5, Wind speed 1m/s. Average power reduction of 4.5% at 200 W/m2 as per IEC 60904-1. Measuring Uncertainty +/- 3%

MODULE MECHANICAL DATA

SPECIFICATION DATA

Cell Type	PERC Monocrystalline, 72 Cells (6x12)	
Dimensions	1995x1004x35mm	
Weight	22.0 kgs	
Front Cover	3.2 mm Tempered Glass	
Cell Encapsulation	EVA	
Backsheet	Composite Film	
Frame Material	Silver Anodized Aluminium Profile,	
	(black frame on request)	
J-Box	IP67, 3 diodes	
Cable	1.2 Meters, 4 mm	
Connectors	MC4 Compatible Connector IEC/UL Certified	
Standard Packaging	30x1 Pieces, 680 kg	
	(quantity and weight per palette)	
Module Pieces	660 pieces (40* HQ)	
per pieces		

I-V Characteristics At Different Irradiations

PV module: Saatvik Green energy, SGE 400-72M

