0322.1425 Swiss Premium M330-60-w GG NICER 3

Glass-glass / monocrystalline full-square / 330 Wp / white / NICER 3 frame



Made in Deitingen (Switzerland)



Meets highest aesthetic requirements



Withstands loads of up to $12'000 \text{ N/m}^2$



Safety glass for overhead glazing and facades

5-busbar technology




Lifespan of over 50 years due to glass-glass technology



Full traceability of all raw materials

The NICER roof-integrated system allows for a flush-mounted installation and a homogenous appearance. It guarantees fast installation times, top level cost efficiency for large-scale projects and waterproofness at inclinations of only 3 degrees.





Swiss Premium M330-60-w GG NICER 3

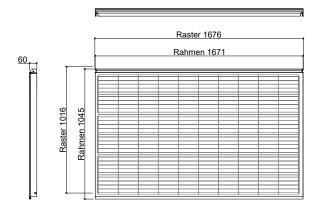
Art. 0322.1425

Electrical data STC

Nominal power (Pmpp)	330 Wp		
Nominal voltage (Umpp)	34.1 V		
Nominal current (Impp)	9.69 A		
Open circuit voltage (Uoc)	40.4 V		
Short circuit current (lsc)	10.74 A		
Cell efficiency	22.50 %		
Module efficiency	19.85 %		
Power sorting	-0/+5 %		
STC (Standard Test Conditions): irradiance 1000 W/m Measuring tolerances ±3 % (Pmpp); ±10 % (Umpp,			
Electrical data at partial load	800 W/m ²		
Nominal power (Pmpp)	249 Wp		
Nominal voltage (Umpp)	31.6 V		
Nominal current (Impp)	7.90 A		
Open circuit voltage (Uoc)	37.9 V		
Short circuit current (lsc)	8.36 A		
Measuring tolerances ±5 % (Pmpp); ±10 % (Umpp, Thermal properties	Impp)		
Nominal operating cell temperature (NOCT)	45 ±2 °C		
Temperature coefficient Uoc	-0.26 %/°C		
Temperature coefficient lsc	+0.031 %/°C		
Temperature coefficient Pmpp	-0.37 %/°C		
Operating conditions			
Temperature range	-40 +85 °C		
Max. system voltage	1000 V optionally available for 1500V		
Max. reverse current	20 A		
Max. string fuse	16 A		
Max. wind and snow loads *	Up to 12'000 N/m ²		
Hail resistance	Ø40mm at 23m/s Hail protection class 4		
Application class (acc. to IEC/EN 61730)	A		
Fire protection	Top and back layer are made of heat-resistant glass. The component is considered to be non-combustible material as defined by the Cantonal Fire Insurances.		
Protection class	Ш		
Standards	IEC/EN 61215, 61730		
Salt spray test	IEC/EN 61701 I+II		
Ammonium corrosion test	IEC/EN 62716		
* Max. possible forces acting on the module. The	e maximum values in mounted condition depend or		

* Max. possible forces acting on the module. The maximum values in mounted condition depend on the substructure as well as the installation situation. If the requirements are higher than IEC/EN 61215, a project-specific dimensioning of the mounting system is necessary.

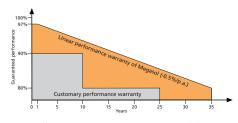
Technical drawing



Note: The instructions in the installation manual must be strictly complied with. Further information about approved utilization of products can be found in the installation manual or can be requested from the technical service.

General data

Laminate structure	Glass-glass		
Cell type	Mono, deep black, full-square M3, 5 BB		
Cell size	158.75x158.75 mm		
Number of cells (matrix)	60 (6x 10)		
Colour between cells	White		
Frame	NICER 3 Aluminium, anodized black (RAL 9005)		
Front side	3.2 mm solar glass High-transmission, tempered/toughened, nano-finished/antireflective surface		
Encapsulation material	Special EVA (UV+/IR+) with lowest water vapour permeability		
Back side	3.2 mm solar glass Tempered/toughened		
Junction box	3 bypass diodes, IP67		
Cable cross section	4 mm ²		
Connectors	MC4 compatible, IP67		
Dimensions (LxWxH) $\pm 3.0 \text{ mm}$	1045x1671x60 mm		
Modular dimensions (LxW)	1016x1676 mm		
Weight	35 kg		
Quality and warranty			
Quality characteristics	PID-free (no potential induced degradation) Yield-optimized low-light performance Full traceability of all raw materials		
Product warranty	10 years		
Linear performance warranty	35 years		



Relative efficiency level in relation to the minimal output (%). At least 97 % of the minimum output during the first year. Afterwards, max. 0.5 % degradation per annum. At least 92.5 % of the minimum output after 10 years. At least 85 % of the minimum output after 25 years. At least 80 % of the minimum output after 35 % of the minimum output after 35 years. At least 80 % of the minimum after 35 % of the



E-mail: info@megasol.ch Hotline: +41 62 919 90 90 www.megasol.ch



Megasol partner		

Subject to errors and technical modifications. Data sheet in accordance with DIN EN 50380. © Megasol Energy Ltd | Version: 08/2019