3338.0800 High performance module

M300-60-b NICER 2

Glass-film / monocrystalline / 300 Wp / Full Black / NICER 2 frame



Meets highest aesthetic requirements



Withstands loads of up to 8000 N/m²



Snow and soiling cannot stick



Optimized low-light performance



5-busbar technology




Full traceability of all raw materials



Swiss development and warranty

The NICER roof-integrated system allows for a flush-mounted installation and a homogenous appearance. It guarantees fast installation times, top level cost efficiency for large-scale projects and waterproofness at inclinations of only 3 degrees.











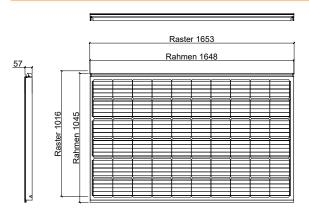






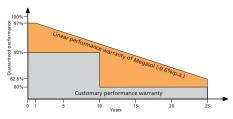
Electrical data STC	
Nominal power (Pmpp)	300 Wp
Nominal voltage (Umpp)	32.4 V
Nominal current (Impp)	9.26 A
Open circuit voltage (Uoc)	38.9 V
Short circuit current (Isc)	9.61 A
Cell efficiency	21.20 %
Module efficiency	18.46 %
Power sorting	-0/+5 %
STC (Standard Test Conditions): irradiance 1000 W/m Measuring tolerances ±3 % (Pmpp); ±10 % (Umpp, Electrical data at partial load	
Nominal power (Pmpp)	227 Wp
Nominal voltage (Umpp)	30.0 V
Nominal current (Impp)	7.54 A
Open circuit voltage (Uoc)	36.5 V
Short circuit current (Isc)	7.48 A
Measuring tolerances ±5 % (Pmpp); ±10 % (Umpp, Thermal properties	Impp)
Nominal operating cell temperature (NOCT)	45 ± 2 °C
Temperature coefficient Uoc	-0.26 %/°C
Temperature coefficient Isc	+0.031 %/°C
Temperature coefficient Pmpp	-0.37 %/°C
Operating conditions	
Temperature range	-40 +85 °C
Max. system voltage	1000 V
Max. reverse current	20 A
Max. string fuse	16 A
Max. wind and snow loads *	Up to 8'000 N/m²
Hail resistance	ø30 mm at 23 m/s Hail protection class 3
Application class (acc. to IEC/EN61730)	А
Fire protection	Top layer is made of heat-resistant glass. The component is considered to be non- combustible material as defined by the Cantonal Fire Insurances.
Protection class	II
Standards	IEC/EN 61215, 61730
Salt spray test	IEC/EN 61701 I+II
Ammonium corrosion test	IEC/EN 62716

^{*} Max. possible forces acting on the module. The maximum values in mounted condition depend on the substructure as well as the installation situation. If the requirements are higher than IEC/EN 61215, a project-specific dimensioning of the mounting system is necessary.



Note: The instructions in the installation manual must be strictly complied with. Further information about approved utilization of products can be found in the installation manual or can be requested from the technical service.

Cerrerar aata	
Laminate structure	Glass-foil
Cell type	Monocrystalline, 5 busbars
Cell size	156 x 156 mm
Number of cells (matrix)	60 (6x 10)
Colour between cells	Black
Frame	NICER 2 Aluminium, anodized black (RAL 9005)
Front side	3.2 mm solar glass High-transmission, tempered/toughened, nano-finished/antireflective surface
Encapsulation material	EVA with lowest yellowness index
Back side	Three-layer build-up (Polyester / PET / Tedlar) with lowest water vapour permeability
Junction box	3 bypass diodes, IP67
Cable cross section	4 mm²
Connectors	MC4 compatible, IP67
Dimensions (LxWxH) ±3.0 mm	1045 x 1648 x 57 mm
Modular dimensions (LxW)	1016x1653 mm
Weight	22 kg
Quality and warranty	
Quality characteristics	PID-free (no potential induced degradation) Yield-optimized low-light performance Full traceability of all raw materials
Product warranty	10 years
Linear performance warranty	25 years



Relative efficiency level in relation to the minimal output (%). At least 97% of the minimum output during the first year. Afterwards, max. 0.6% degradation per annum. At least 91.6% of the minimum output after 10 years. At least 82.6% of the minimum output after 25 years. All data within the measuring tolerances. Warranties according to the respective latest Megasol Warranty Conditions which can be found on www.megasol.ch/warranty.













E-mail: info@megasol.ch +41 62 919 90 90

www.megasol.ch



