

Ultra V Pro

HALF-CELL N-Type TOPCon BIFACIAL MODULE


TYPE: STPXXXS - C72/Nmh+

POWER OUTPUT

MAX EFFICIENCY

550-570W

22.1%



Features



High module conversion efficiency

Module efficiency up to 22.1 % achieved through advanced cell technology and manufacturing process



Lower operating temperature

Lower operating temperature and temperature coefficient increases the power output



Suntech current sorting process

Up to 2% power loss caused by current mismatch could be diminished by current sorting technique to maximize system power output



Extended wind and snow load tests

Module certified to withstand extreme wind (2400 Pascal) and snow loads (5400 Pascal) *



Excellent weak light performance

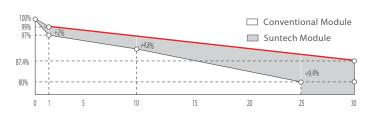
More power output in weak light condition, such as cloudy, morning and sunset+



Withstanding harsh environment

Reliable quality leads to a better sustainability even in harsh environment like desert, farm and coastline

Industry-leading Warranty **



- ◆ First year power degradation: 1%
- ◆ Annual degradation: 0.40%
- ◆ Product warranty: 12 years
- ♦ linear warranty: 30 years

Certifications and Standards

CE IEC 61730 IEC 61215 SA 8000 Social Responsibility Standards ISO 9001 Quality Management System ISO 14001 Environment Management System ISO 45001 Occupational Henlth and Safety IEC TS 62941 Guideline for module design qualification and type approval













^{*} Please refer to Suntech Standard Module Installation Manual for details. ** Please refer to Suntech Limited Warranty for details.



Ultra V Pro STPXXXS - C72/Nmh+ 550-570W

Mechanical Characteristics

Solar Cell	N-type Monocrystalline silicon 182 mm
No. of Cells	144 (6 × 24)
Dimensions	2278 × 1134 × 30 mm (89.7 × 44.6 × 1.2 inches)
Weight	32.0 kgs (70.5 lbs.)
Front \ Back Glass	2.0+2.0 mm (0.079+ 0.079inches) semi-tempered glass
Output Cables	4.0 mm², (-) 350 mm and (+) 160 mm in length or customized length
Junction Box	IP68 rated (3 bypass diodes)
Operating Module Temperature	-40 °C to +85 °C
Maximum System Voltage	1500 V DC (IEC)
Maximum Series Fuse Rating	25 A
Power Tolerance	0/+5 W
Refer. Bifaciality Factor	(80 ± 5)%
Packing Configuration	Packaging box dimensions (mm): 2310×1120×1255 Packaging box weight (kg): 1202 36 Pieces per pallet 720 Pieces per container / 40' HC

4-05.1 (0.0.2)
Grounding holes

4-14x9[0.55x0.35]
Mounting sixts

4-10x7(0.39x0.28)
Mounting sixts(Tracker)
Rear View)

Section A-A

Section B-B

81100

10.8(0.4.3)
Note:mm[inch]

Electrical Characteristics

Module Type	STP 570 S-	C72/Nmh+	STP 565 S-	C72/Nmh+	STP 560 S-	C72/Nmh+	STP 555 S-0	C72/Nmh+	STP 550 S-0	C72/Nmh+
Testing Condition	STC	NMOT	STC	NMOT	STC	NMOT	STC	NMOT	STC	NMOT
Maximum Power (Pmax/W)	570	434.6	565	430.7	560	426.9	555	423.2	550	419.3
Optimum Operating Voltage (Vmp/V)	42.44	40.1	42.32	39.9	42.20	39.8	42.08	39.7	41.95	39.6
Optimum Operating Current (Imp/A)	13.43	10.85	13.35	10.79	13.27	10.72	13.19	10.66	13.11	10.59
Open Circuit Voltage (Voc/V)	51.16	48.6	51.03	48.5	50.90	48.3	50.77	48.2	50.64	48.1
Short Circuit Current (Isc/A)	14.16	11.42	14.08	11.35	14.00	11.29	13.92	11.22	13.84	11.16
Module Efficiency (%)	22	2.1	2	1.9	2	1.7	2	1.5	2	1.3

STC: Irradiance 1000 W/m², module temperature 25 °C, AM=1.5; NMOT: Irradiance 800 W/m², ambient temperature 20 °C, AM=1.5, wind speed 1 m/s; Tolerance of Pmax is within +/- 3%;

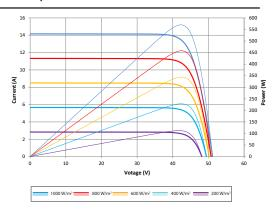
Different Rearside Power Gain Reference to 560S Front

			_
Rearside Power Gain	5%	15%	25%
Maximum Power at STC (Pmax)	588.0	644.0	700.0
Optimum Operating Voltage (Vmp/V)	42.2	42.2	42.3
Optimum Operating Current (Imp/A)	13.93	15.26	16.59
Open Circuit Voltage (Voc/V)	50.9	50.9	51.0
Short Circuit Current (Isc/A)	14.70	16.10	17.50
Module Efficiency (%)	22.8	24.9	27.1

Temperature Characteristics

Nominal Module Operating Temperature (NMOT)	42 ± 2 °C
Temperature Coefficient of Pmax	-0.30%/°C
Temperature Coefficient of Voc	-0.25%/°C
Temperature Coefficient of Isc	0.046%/°C

Graphs Current-Voltage & Power-Voltage (5705)



Information on how to install and operate this product is available in the installation instruction. All values indicated in this data sheet are subject to change without prior announcement. The specifications may vary slightly. All specifications are in accordance with standard RF 50380. Color differences of the modules relative to the floures as well as discolorations in the modules which do not impair their propore functioning are possible and do not constitute a deviation from the specifications.

For tracker installation, please turn to Suntech for mechanical load information.