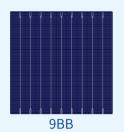



350-370 Watt **LS-P144**

Half-Cell MBB POLY MODULE







KEY FEATURES



Multi Busbar Solar Cell

Stronger current collection ability, Special circuit design with much lower hot spot temperature;



Module efficiency up to 18.65%

Half cell structure brings low resistance characteristic, higher lifetime generating capacity, simultaneously lower annual power attenuation;



PID Resistant

Excellent PID resistance at 96 hours (85°C/85%) test, and also can be improved to meet higher standards for the particularly harsh environment;



Low-Light Performance

Excellent power generation performance under Low-Light condition due to multi busbar; better shading response benefit from half cell module;



Anti-Crack

Excellent anti-microcracking performance with more balanced interior stress;

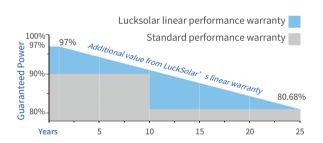


Strength and Durability

Certified for 5400Pa snow and 2400Pa loads test;

Linear Performance Warranty

12 Years Product Warranty · 25 Years Linear Power Warranty



Product And Quality Certifications

ISO 9001:2008 ISO 14001:2004 OHSAS 18001:2007















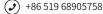






🌘 HQ: No.99, Longxi Avenue, Zhulin Town, Jintan District, Changzhou. Division: No.16, Zhouzhuang Technology Park, Jiepai Town, Binhai County,Yancheng.

Luck Solar is the world's leading green energy provider, committed to making clean energy illuminate every corner of the world. We strive to provide high-efficiency, high-quality and low-cost clean energy solutions. Luck Solar insists on continuous innovation around customer needs. We invest heavily in technology research, and promotes green energy in the world.







ELECTRICAL SPECIFICATIONS LS-P144-350 Module Type LS-P144-355 LS-P144-360 LS-P144-365 LS-P144-370 **Testing Condition** STC NOCT STC NOCT STC NOCT STC NOCT STC NOCT Rated output (Pmp/Wp) 350 260.64 355 264.62 360 268.63 365 272.67 370 276.74 Rated voltage (Vmp/V) 39.11 36.00 39.40 36.20 39.70 36.40 40.00 36.60 40.30 36.80 Rated current (lmp/A) 8.95 7.24 9.01 7.31 9.07 7.38 9.13 7.45 9.19 7.52 Open circuit voltage (Voc/V) 47.10 43.90 47.30 44.10 47.50 44.30 47.70 44.50 47.90 44.70 Short circuit current (Isc/A) 9.58 7.73 9.67 7.80 9.76 7.88 9.85 7.95 9.94 8.03 Module efficiency (%) 18.65% 17.64% 17.89% 18.15% 18.40% Power Tolerance (W) 0~+5 0~+5 0~+5 0~+5 0~+5

Standard Test Condition(STC): Irradiance 1000W/m², Cell Temperature 25°C, AM1.5

Nominal Operating Cell Temperature(NOCT): Irradiance 800W/m², Ambient Temperature 20°C, AM1.5, Wind Speed 1m/s

TEMPERATURE CHARACTERISTICS

NOCT Temperature	44°C ±2°C
Temprature Coefficient (Pmax)	-0.38%/°C
Temprature Coefficient (Voc)	-0.30%/°C
Temprature Coefficient (Isc)	0.05%/°C

MAXIMUM RATINGS

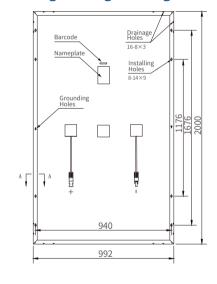
Maximum system voltage (IEC)	1500V DC
Snow/Wind	5400Pa/2400Pa
Operating Temperature	-40°C ~ +85°C
Maximum series fuse rating	20A

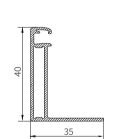
MECHANICAL SPECIFICATIONS

Cell Type	12BB/9BB POLY 156.75×78.375mm
No. of Cells	144 (12×12)
Dimensions	2000×992×40mm
Weight	22.5kg
Glass	3.2mm, Low Iron Tempered Glass
Frame	Anodized Aluminium Alloy (silver or black)
Junction Box	IP67/IP68, 3 diodes
Output Cables	4mm², (+)300mm, (-) 300mm or Customized Length
Connector type	MC4 compatible

ENGINEERING DRAWINGS

Engineering Drawings





PACKING CONFIGURATIONS

I-V CURVE (355W)

Per Pallet	27 Pcs
Per 20' GP Container	270 Pcs
Per 40' HQ Container	638 Pcs

CURVE & TEMPERATURE DEPENDENCE

Tolerand Tol

40

30

Voltage (V)

Current-Voltage curves (355W)

