



S12-116AGM-RE

100

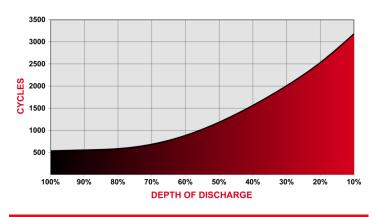


SeriesAGM-SWarrantySee Warranty FrmsVolts12BCIGrp 27Cells6Grp 27Cells6See Warranty KorrantyTerminal TypeM8 incl. TPUIncluded Hardson KorrantyM8 istainless wasters & TPU8 autriteSize & TrainingM8 istainless wasters & TPU8 autriteSize & TrainingM8Gharge ValuesN8Gharge Values13.8 V = 2 5° C (77 °F)Float Values Range13.8 V = 2 5° C (77 °F)Float Values Range13.8 V = 2 5° C (77 °F)Recommended Charge Range13.8 V = 2 5° C (77 °F)Recommended Charge Range13.8 V = 2 5° C (77 °F)Recommended Charge Range13.8 V = 2 5° C (77 °F)Self-Discharge Range14.7 V = 2 5° C (77 °F)Gelf-Discharge Range4 maSelf-Discharge Range4 maGold Crank Amps (CCA) 0°F / -18° C4 maMarine Crank Amps (CCA) 0°F / -18° C900Gagaci Values Values4 maReserve Variati (RE Server) V = V = V = V = V = V = V = V = V = V											
Cells6Terminal TypeM8 incl. TP08Included HardwareM8 stainless bolts & washers & TP08 adapterSize & ThreadM8ChargeCharge Voltage Range14.7V @ 25°C (77°F)Float Voltage Range13.8V @ 25°C (77°F)Float Voltage Range13.8V @ 25°C (77°F)Recommended Charge Current35 ASelf-Discharge RateLess than 2% per month at 25°C (77°F)Internal Resistance4 mQVerter Voltage Range680Maximum Charge Current35 ASelf-Discharge RateLess than 2% per month at 25°C (77°F)Internal Resistance4 mQVerter Verter	Series	Series AGM-S Warranty		у	See Warranty Terms						
Terminal Type M8 incl. TP08Included Hardware M8 stainless bolts & washers & TP08 adapterSize & Thread M8M8Charge Voltage Range14.7V @ 25°C (77°F)Float Voltage Range13.8V @ 25°C (77°F)Recommended Charge Current35 ASelf-Discharge RateLess than 2% per month at 25°C (77°F)Internal Resistance4 mQCold Crank Amps (CCA) 0°F / -18°C680Manine Crank Amps (MCA) $32°F / 0°C$ 900Reserve Capacity (RC @ 25A)EV40°C (104°F)25°C (77°F)Reserve Capacity (RC @ 25A) $40°C(104°F)25°C (77°F)180 MinutesReserve Capacity (RC @ 25A)40°C(104°F)25°C(77°F)180 MinutesCapacity Affect by Temperature40°C(104°F)25°C(77°F)0°C(32°F)-15°C(5°F)@ 100 Hour Rate0°C(104°F)25°C(77°F)0°C(32°F)-15°C(5°F)@ 100 Hour Rate0°C(104°F)100°85\%65\%@ 101 Ho$	Volts	12	BCI		Grp 27						
Included Hardware M8 stainless bolts & washers & TPO8 adapterSize & ThreadM8ChargeChargeCharge Voltage Range14.7V @ 25°C (77°F)Float Voltage Range13.8V @ 25°C (77°F)Float Voltage Range13.8V @ 25°C (77°F)Recommended Charge Current20 AMaximum Charge Current35 ASelf-Discharge RateLess than 2% per month at 25°C (77°F)Internal Resistance4 mQCold Crank Amps (CCA) 0°F / -18°C680Gold Crank Amps (MCA) 32°F / 0°C900Reserve Capacity (RC @ 25A)25°C (77°F)180 MinutesReserve Capacity (RC @ 75A)40°C (104°F)25°C (25°C (32°F)	Cells	6									
Size & Thread M8 Charge Voltage Range 14.7V @ 25°C (77°F) Float Voltage Range 13.8V @ 25°C (77°F) Float Voltage Range 20 A Recommended Charge Current 35 A Self-Discharge Rate Less than 2% per month at 25°C (77°F) Internal Resistance 4 mQ Self-Discharge Rate Less than 2% per month at 25°C (77°F) Internal Resistance 4 mQ Self-Discharge Rate Less than 2% per month at 25°C (77°F) Self-Discharge Rate 4 mQ Self-Discharge Rate Less than 2% per month at 25°C (77°F) Self-Discharge Rate 680 Self-Discharge Rate S Self-Discharge Rate 680 Self-Discharge Rate 900 Self-Discharge Rate 900 Reserve Capacity (RC @ 75A) 900 Set (102% 25°C (77°F) 180 Minut= Capacity Affect by Temperature 25°C (77°F) 100% 85% 65% @ 100 Hour Rate 10	Terminal Type M8 incl.			TP08							
Charge Voltage Range14.7V @ 25°C (77°F)Float Voltage Range13.8V @ 25°C (77°F)Float Voltage Range13.8V @ 25°C (77°F)Recommended Charge Current35 ASelf-Discharge RateLess than 2% per month at 25°C (77°F)Internal Resistance4 mQCapacityCold Crank Amps (CCA) 0°F / -18°C680Marine Crank Amps (MCA) 32°F / 0°C900Reserve Capacity (RC @ 25A)VerticeCapacity Affect by Temperature40°C (104°F)25°C (77°F)100%Reserve Capacity (RC @ 75A)40°C (104°F)25°C (77°F)0°C (32°F)180 MinutesCapacity Affect by Temperature40°C (104°F)25°C (77°F)0°C (32°F)100%85%O°C (32°F)100%85%100%85%0°C (32°F)100%86%100%100%100%100%100%100%100%100%100%100%100% <td col<="" td=""><td colspan="2">Included Hardware M8 st</td><td>M8 stair</td><td colspan="7">stainless bolts & washers & TP08 adapter</td></td>	<td colspan="2">Included Hardware M8 st</td> <td>M8 stair</td> <td colspan="7">stainless bolts & washers & TP08 adapter</td>	Included Hardware M8 st		M8 stair	stainless bolts & washers & TP08 adapter						
Charge Voltage Range14.7V @ 25°C (77°F)Float Voltage Range13.8V @ 25°C (77°F)Recommended Charge Current20 AMaximum Charge Current35 ASelf-Discharge RateLess than 2% per month at 25°C (77°F)Internal Resistance4 mQCapacityCold Crank Amps (CCA) 0°F / -18°CGold Crank Amps (MCA) 32°F / 0°C900Reserve Capacity (RC @ 25A)Reserve Capacity (RC @ 75A)40°C (104°F)25°C (77°F)102%100%85%68%Hour RateQ 100 Hour Rate116 AHQ 10 Hour Rate95 AHQ 5 Hour Rate116 AHQ 10 Hour Rate95 AHQ 10 Hour Rate95 AHQ 5 Hour Rate86 AHI 1r.2 K8 hr10 hr2 hrYPC1 hr2 hr3 hrS Hour Rate1 hrYPC1 hrYPC1 hrYPC1 hrYPC1 hrYPC1 hrYPC1 hrYPC1 hr	Size & Thread M8		M8								
Float Voltage Range13.8V @ 25°C (77°F)Recommended Charge Current20 AMaximum Charge Current35 ASelf-Discharge RateLess than 2% per month at 25°C (77°F)Internal Resistance4 mQCold Crank Amps (CCA) 0°F / -18°C680Marine Crank Amps (MCA) 32°F / 0°CReserve Capacity (RC @ 25A)900Reserve Capacity (RC @ 25A)180 MinutesReserve Capacity (RC @ 75A)43 MinutesCapacity Affect by Temperature $40°C$ (102% $25°C$ (77°F) $0°C$ (32°F) $100 Mour Rate$ $116 AH$ $1.16 A$ @ 100 Hour Rate $105 AH$ $5.25 A$ @ 10 Hour Rate $95 AH$ $9.5 A$ @ 10 Hour Rate $95 AH$ $9.5 A$ @ 10 Hour Rate $95 AH$ $9.5 A$ @ 10 Hour Rate $116 AH$ $17.2 A$ @ 10 Hour Rate $95 AH$ $9.5 A$ @ 5 Hour Rate $116 AH$ $17.2 A$ PC $1 hr$ $2 hr$ $3 hr$ $5 hr$ $8 hr$ $10 hr$					Cł	narge					
Recommended Charge Current20 AMaximum Charge Current35 ASelf-Discharge RateLess than 2% per month at 25°C (77°F)Internal Resistance4 mQCold Crank Amps (CCA) 0°F / -18°CCold Crank Amps (CCA) 0°F / -18°C680Marine Crank Amps (MCA) 32°F / 0°C900Reserve Capacity (RC @ 25A)180 MinutesReserve Capacity (RC @ 75A)43 MinutesReserve Capacity (RC @ 75A) $40°C$ (104°F) $25°C$ (77°F) $0°C$ (32°F) $-15°C$ (5°F)Noure Rate $40°C$ (102% $25°C$ (77°F) $0°C$ (32°F) $-15°C$ (5°F)Mour RateCapacity / AMP HourCurrent / AMPs@ 100 Hour Rate 105 AH 5.25 A@ 10 Hour Rate 95 AH 9.5 A@ 10 Hour Rate 95 AH 9.5 A@ 5 Hour Rate $11c$ AQ 5 Hour Rate $11c$ AWPC 1 hr 2 hr 3 hr 5 hr8 hr10 hr	Charge Voltage Range			14	14.7V @ 25°C (77°F)						
Maximum Charge Current35 ASelf-Discharge RateLess than 2% per month at 25°C (77°F)Internal Resistance4 mQCapacityCold Crank Amps (CCA) 0°F / -18°C680Cold Crank Amps (MCA) 32°F / 0°C900Reserve Capacity (RC @ 25A)Keserve Capacity (RC @ 75A)40°C (104°F)25°C (77°F)102%0°C (32°F)Capacity Affect by Temperature $40°C$ (104°F)25°C (77°F) 102% 100% 85% 65%Hour Rate 0 100 Hour Rate116 AH 0 20 Hour Rate105 AH 0 10 Hour Rate95 AH 0 10 Hour Rate95 AH 0 5 Hour Rate86 AH17.2 ACut Off Voltage VPC	Float Voltage Range			13	13.8V @ 25°C (77°F)						
Less than 2% per month at 25°C (77°F) Internal Resistance 4 mQ Cold Crank Amps (CCA) 0°F / -18°C 680 Cold Crank Amps (MCA) 32°F / 0°C 900 Reserve Capacity (RC @ 25A) 180 Minutes Reserve Capacity (RC @ 25A) 40°C (104°F) 25°C (32°F) 0°C (32°F) Capacity Affect by Temperature 40°C (104°F) 25°C (32°F) 15°C (32°F) Capacity Affect by Temperature 40°C (104°F) 25°C (32°F) 15°C (32°F) Q 100 Hour Rate 116 AH 1.16 A @ 100 Hour Rate 115 AH 1.16 A @ 10 Hour Rate 116 AH 1.16 A @ 100 Hour Rate 115 AH 1.16 A @ 10 Hour Rate 116 AH 1.16 A @ 10 Hour Rate 10 Hour A @ 10 Hour Rate 17.2 X	Recommended Charge Current			ent 20	20 A						
Internal Resistance 4 mQ Capacity Cold Crank Amps (CCA) 0°F / -18°C 680 Marine Crank Amps (MCA) 32°F / 0°C 900 Reserve Capacity (RC @ 25A) 180 Minutes Reserve Capacity (RC @ 75A) 4 d°°C (104°F) 25°C (32°F) 0°C (5°F) Capacity Affect by Temperature $40^{\circ}C$ (104°F) $25^{\circ}C$ (32°F) $0^{\circ}C$ (5°F) $-15^{\circ}C$ (5°F) Mour Rate Current / AMPs @ 100 Hour Rate 116 AH 1.16 A @ 20 Hour Rate 105 AH 5.25 A @ 10 Hour Rate 9.5 A @ 10 Hour Rate 116 AH 1.16 A @ 10 Hour Rate 1.135 AH 5.25 A @ 5 Hour Rate 86 AH 1.7.2 A Que to the four Mate 1.16 A I T.2 VPC 3 hr 8 hr 10 hr	Maximum Charge Current			3	35 A						
CapacityCold Crank Amps (CCA) 0°F / -18°C680Marine Crank Amps (MCA) 32°F / 0°C900Reserve Capacity (RC @ 25A)180 MinutesReserve Capacity (RC @ 75A)43 MinutesCapacity Affect by Temperature $40°C \\ (104°F)$ $25°C \\ (77°F)$ $0°C \\ (32°F)$ $-15°C \\ (32°F)$ Capacity Affect by Temperature $40°C \\ (104°F)$ $25°C \\ (77°F)$ $0°C \\ (32°F)$ $-15°C \\ (5°F)$ 102%100%85%65%Hour RateCapacity / AMP HourCurrent / AMPs@ 100 Hour Rate116 AH1.16 AH1.16 A@ 20 Hour Rate105 AH5.25 A9.5@ 10 Hour Rate95 AH9.5 A9.5@ 5 Hour Rate86 AH17.2 A@ 5 Hour Rate1hr2 hr3 hr5 hr8 hrVPC1 hr2 hr3 hr5 hr8 hr10 hr	Self-Discharge Rate			Le	Less than 2% per month at 25°C (77°F)						
Cold Crank Amps (CCA) 0°F / -18°C 680 Marine Crank Amps (MCA) 32°F / 0°C 900 Reserve Capacity (RC @ 25A) 180 Minutes Reserve Capacity (RC @ 75A) 43 Minutes Reserve Capacity (RC @ 75A) 43 Minutes Capacity Affect by Temperature 40° C (104°F) 25° C (32°F) 0° C (5°F) 102% 100% 85% 65% Hour Rate Capacity / AMP Hour Current / AMPs @ 100 Hour Rate 105 AH 5.25 A @ 10 Hour Rate 95 AH 9.5.25 A @ 10 Hour Rate 95 AH 9.5 A @ 10 Hour Rate 95 AH 9.5 A @ 5 Hour Rate 86 AH 17.2 A @ 5 Hour Rate 1 hr 2 hr 3 hr 8 hr 10 hr	Internal Resistance			4	4 mΩ						
Marine Crank Amps (MCA) $32^{\circ}F / 0^{\circ}C$ 900Reserve Capacity (RC @ 25A)180 MinutesReserve Capacity (RC @ 75A)43 MinutesCapacity (RC @ 75A)43 MinutesCapacity (RC @ 75A)40 °C (104° F)25°C (102° F)15°C (32° F)Capacity Affect by Temperature40 °C (104° F)25°C (103° F)105°C (32° F)Capacity AMP Hour RateCurrent / AMPS110 Aur RateCurrent / I16 AH1105 AH5.25 A@ 100 Hour Rate95 H5.25 A@ 10 Hour Rate95 Aur Rate1105 AH17.2 ACut Off VoltageConstant Current JoscareVPC3 hr8 hr10 hr	Capacity										
Reserve Capacity (RC @ 25A) 180 Minutes Reserve Capacity (RC @ 75A) 43 Minutes Capacity Affect by Temperature 40° C (104°F) 25° C (32°F) 0° C (5°F) 102% 100% 85% 65% Mour Rate Capacity / MP Hour Rate 116 AH 1.16 A @ 100 Hour Rate 105 AH 5.25 A 1.16 A @ 10 Hour Rate 95 AH 9.5 A 9.5 A @ 10 Hour Rate 95 AH 1.16 A 1.16 A @ 10 Hour Rate 95 AH 1.16 A 1.16 A @ 10 Hour Rate 95 AH 9.5 A 9.5 A @ 5 Hour Rate 86 AH 17.2 A 10 A WPC 1 hr 2 hr 3 hr 5 hr 8 hr 10 hr	Cold Crank Amps (CCA) 0°F / -18				3°C			680			
Reserve Capacity (RC @ 75A)43 MinutesReserve Capacity (RC @ 75A) 43 MinutesCapacity Affect by Temperature 40° C (104° F) 25° C (77° F) 0° C (32° F) -15° C (5° F)102%100%85%65%Hour RateCapacity / AMP HourCurrent / AMPs@ 100 Hour Rate116 AHI.16 A@ 20 Hour Rate105 AH5.25 A@ 10 Hour Rate95 AH9.5 A@ 5 Hour Rate86 AHI.7.2 A@ 5 Hour Rate1 hr2 hr3 hr5 hr8 hrVPC1 hr2 hr3 hr5 hr8 hr	Marine Crank Amps (MCA) 32°F				/ 0°C			900			
Address of the period of the	Reserve Capacity (RC @ 25A)							180 Minut	es		
(104°F) (77°F) (32°F) (5°F) 102% 100% 85% 65% Hour Rate Capacity / AMP Hour Current / AMPs @ 100 Hour Rate 116 AH S.25 A @ 20 Hour Rate 95 AH 9.5 A @ 10 Hour Rate 95 AH 17.2 A @ 10 Hour Rate Constant Current Discharge 10 hr Cut Off Voltage Constant Current Discharge 10 hr VPC 1 hr 2 hr 3 hr 5 hr 8 hr 10 hr	Reserve Capacity (RC @ 75A)							43 Minute	S		
Hour RateCapacity / AMP HourCurrent / AMPs@ 100 Hour Rate116 AH1.16 A@ 20 Hour Rate105 AH5.25 A@ 10 Hour Rate95 AH9.5 A@ 5 Hour Rate86 AH17.2 ACut Off VoltageConstant Current DischargeVPC1 hr2 hr3 hr5 hr8 hr10 hour Rate1 hr2 hr3 hr5 hr8 hr	Capacity Affect by Temperature			ture							
@ 100 Hour Rate 116 AH 1.16 A @ 20 Hour Rate 105 AH 5.25 A @ 10 Hour Rate 95 AH 9.5 A @ 5 Hour Rate 86 AH 17.2 A Cut Off Voltage Constant Current Discharge 10 hr VPC 1 hr 2 hr 3 hr 5 hr 8 hr 10 hr					102%	100%	85%	65%			
@ 20 Hour Rate 105 kH 5.25 k @ 10 Hour Rate 95 kH 9.5 k @ 5 Hour Rate 86 kH 17.2 k Cut Off Voltage Constant Current Discharge 10 hr VPC 1 hr 2 hr 3 hr 5 hr 8 hr 10 hr	Hour Rate Capacity / AMP Hour Current / AMPs										
Image: Ward with the state 95 AH 9.5 A Image:	@1	@ 100 Hour Rate			116 AH			1.16 A			
Image: Construction of the second	@ 2	@ 20 Hour Rate			105 AH			5.25 A			
Cut Off Voltage Constant Current Discharge VPC 1 hr 2 hr 3 hr 5 hr 8 hr 10 hr	@ 1	L0 Hour Ra	te		95 AH			9.5 A			
VPC 1 hr 2 hr 3 hr 5 hr 8 hr 10 hr	@	@ 5 Hour Rate			86 AH			17.2 A			
VPC	Cut Off Voltage				С	onstant	Current Dis	charge			
		VPC	1	hr	2 h	r 3 h	nr 5hr	8 hr	10 hr		
			5	9.6	31.	6 23.	7 17.2	11.4	9.5		

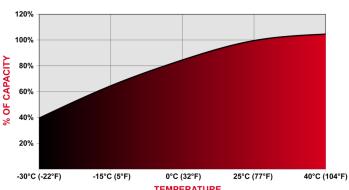
	Specificatior	IS			
stem	Weight	30 kg	66 lbs		
Certified System	Length	30.7 cm	12.09"		
SAI GLOBAL	Width	16.9 cm	6.65"		
ISO 9001 Quality	Height Inc. Term.	23.7 cm	9.33"		
Product measurements & weights are calculated based on sample data. Individual specifications are subject to vary due to the manufacturing process, battery components & electrolyte levels.					
Container ABS					

Container	ADS
Cover	ABS
Handles	Rope / Plastic Handle

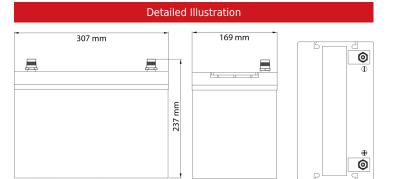








TEMPERATURE



Rev.#6 | August 2022