



S6-275AGM-RE



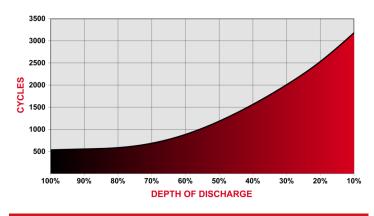
Series	AGM-S	Warranty	See Warranty Terms			Terms		
Volts	6	BCI	C	GC2				
Cells	3							
Terminal Type M8 incl. TPC			8					
Included Hardware M8 stainles			bolts	& was	hers &	TP08 adap	oter	
Size & T	hread	M8						
			C	Charg	е			
Charge Voltage Range			2.45 V/cell @ 25°C (77°F)					
Float Voltage Range			2.3 V/cell @ 25°C (77°F)					
Recommended Charge Current			50 A					
Maximum Charge Current			75 A					
Self-Discharge Rate			Less than 2% per month at 25°C (77°F)					
Internal Resistance		1.3 mΩ						
Capacity								
Cold Crank Amps (CCA) 0°F / -18°C 960								
Marine (/ 0°C			1100				
Reserve				531 Minutes				
Reserve				135 Minutes				
Capacity Affect by Temperature				40°0 (104	-	25°C (77°F)	0°C (32°F)	-15°C (5°F)
				1	02%	100%	85%	65%
ŀ	lour Rate		Сарас	:ity / /	AMP Ho	bur	Current /	AMPs
@ 1	.00 Hour Ra	ate	275 AH				2.75 A	
@	20 Hour Ra	te	250 AH				12.5 A	
@	@ 10 Hour Rate			229 AH			22.9 A	
@	5 Hour Rat	e	204 AH				40.8 A	
Cut Off Voltage Constant Current Discharge								
	VPC	1 hr	2	hr?	3 hr	5 hr	8 hr	10 hr
		136.1	7	8.5	56.6	39.7	27.2	22.5

Specifications								
stem	Weight	34.5 kg	76 lbs					
Certified System	Length	26.2 cm	10.31"					
SAI GLOBAL	Width	18.1 cm	7.13"					
ISO 9001 Quality	Height Inc. Term.	27.3 cm	10.75"					
Dreduct measurements 5 unights are calculated based on comple data. Individual encoid actions								

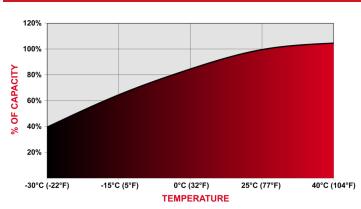
Product measurements & weights are calculated based on sample data. Individual specifications are subject to vary due to the manufacturing process, battery components & electrolyte levels.

Container	ABS		
Cover	ABS		
Handles	Nylon Strap		

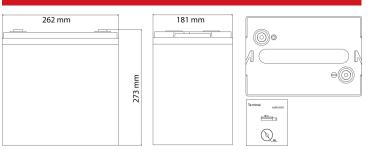








Detailed Illustration



Rev.#5 | August 2022