STP290 - 20/Wnh STP285 - 20/Wnh STP280 - 20/Wnh



290 Watt POLY HALF CELL SOLAR MODULE





High power output Compared to normal module, the power output can increase 5W-10W



High PID resistant

lower hot spots

Advanced cell technology and qualified materials lead to high resistance to PID



3800Pa

Certifications and standards: IEC 61215, IEC 61730, conformity to CE

Excellent weak light performance More power output in weak light condition, such as haze, cloudy, and morning

Extended wind and snow load tests Module certified to

withstand extreme wind (3800 Pascal) and snow loads (5400 Pascal) *

1500 V

High system voltage compatible Maximum 1500 V DC system

Reduce the hot spots and

minimize panel degradation

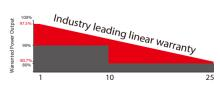
voltage reduces total system cost



Trust Suntech to Deliver Reliable Performance Over Time

- World-class manufacturer of crystalline silicon photovoltaic modules
- Unrivaled manufacturing capacity and world-class technology
- Rigorous quality control meeting the highest international standards: ISO 9001: 2008, ISO 14001: 2004 and ISO17025: 2005
- Regular independently checked production process from international accredited institute/company
- Tested for harsh environments (salt mist, ammonia corrosion and sand blowing testing: IEC 61701, IEC 62716, DIN EN 60068-2-68)***
- Long-term reliability tests
- 2 x 100% EL inspection ensuring defect-free modules

Industry-leading Warranty based on nominal power



- 97.5% in the first year, thereafter, for years two (2) through twenty-five (25), 0.7% maximum decrease from MODULE's nominal power output per year, ending with the 80.7% in the 25th year after the defined WARRANTY STARTING DATE.****
- 12-year product warranty
- 25-year linear performance



IP68 Rated Junction Box

it can reduce losses of

increase total reflection.

smaller current, thus enables


higher fill factor. Meanwhile,

mismatch and cell wear, and

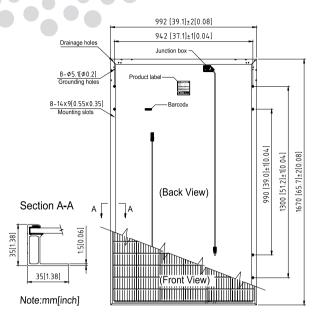
The Suntech IP68 rated junction box ensures an outstanding waterproof level, supports installations in all orientations and reduces stress on the cables. High reliable performance, low resistance connectors ensure maximum output for the highest energy production.

* Please refer to Suntech Standard Module Installation Manual for details. **WEEE only for EU market. *** Please refer to Suntech Product Near-coast Installation Manual for details. **** Please refer to Suntech Product Warranty for details.

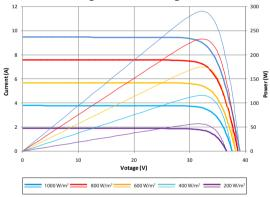
Special 9BB Cell Design The unique 9 busbar half cell design leads to reduced electrodes resistance and



STP290 - 20/Wnh STP285 - 20/Wnh STP280 - 20/Wnh



Current-Voltage & Power-Voltage Curve (290)



Dealer information

Electrical Characteristics

STC	STP290-20/ Wnh	STP285-20/ Wnh	STP280-20/ Wnh
Maximum Power at STC (Pmax)	290 W	285 W	280 W
Optimum Operating Voltage (Vmp)	32.3 V	31.4 V	31.2 V
Optimum Operating Current (Imp)	8.99 A	9.08 A	8.98 A
Open Circuit Voltage (Voc)	39.0 V ±5%	38.3 V ±5%	38.1 V ±5%
Short Circuit Current (Isc)	9.47 A ±5%	9.48 A ±5%	9.37 A ±5%
Module Efficiency	17.5%	17.2%	16.9%
Operating Module Temperature	-40 °C to +85 °C		
Maximum System Voltage	1500 V DC (IEC)		
Maximum Series Fuse Rating	20 A		
Power Tolerance	0/+5 W		

STC: Irradiance 1000 W/m2, module temperature 25 °C, AM=1.5; Best in Class AAA solar simulator (IEC 60904-9) used, power measurement uncertainty is within +/- 3%

NMOT	STP290-20/ Wnh	STP285-20/ Wnh	STP280-20/ Wnh
Maximum Power at NMOT (Pmax)	216.8 W	213.1 W	210.5 W
Optimum Operating Voltage (Vmp)	29.8 V	29.3 V	29.3 V
Optimum Operating Current (Imp)	7.27 A	7.27 A	7.19 A
Open Circuit Voltage (Voc)	36.3 V	35.6 V	35.6 V
Short Circuit Current (lsc)	7.67 A	7.66 A	7.58 A

NMOT: Irradiance 800 W/m2, ambient temperature 20 °C, AM=1.5, wind speed 1 m/s; Best in Class AAA solar simulator (IEC 60904-9) used, power measurement uncertainty is within +/- 3%

Temperature Characteristics

Nominal Module Operating Temperature (NMOT)	42±2°C
Temperature Coefficient of Pmax	-0.38 %/°C
Temperature Coefficient of Voc	-0.33 %/°C
Temperature Coefficient of Isc	0.067 %/°C

Mechanical Characteristics

Solar Cell	Polycrystalline silicon 6 inches
No. of Cells	120 (6 × 20)
Dimensions	1670 × 992 × 35mm (65.7 × 39.1 × 1.4inches)
Weight	18.5 kgs (40.8 lbs.)
Front Glass	3.2 mm (0.13 inches) tempered glass
Frame	Anodized aluminium alloy
Junction Box	IP68 rated (3 bypass diodes)
Output Cables	4.0 mm ² (0.006 inches ²), unsymmetrical lengths (-) 1200mm (47.24 inches) and (+) 1200 mm (47.24 inches)
Connectors	MC4 compatible

Packing Configuration

Container	20' GP	40′ HC
Pieces per pallet	30	30
Pallets per container	6	26
Pieces per container	180	780

Information on how to install and operate this product is available in the installation instruction. All values indicated in this data sheet are subject to change without prior announcement. The specifications may vary slightly. All specifications are in accordance with standard EN 50380. Color differences of the modules relative to the figures as well as discolorations of/in the modules which do not impair their proper functioning are possible and do not constitute a deviation from the specification.

