# CHASER-M10/144P 525-545W

**MONO 10BB HALF-CUT MODULE** 



SK9612M(HV)C

1.6℃

It's temperature is 1.6°C lower than that of the conventional module

4%

4% more energy generation



#### Half-Cut technique leads to increased power output

When the cells are cut into halves, the current are also halved, which enables less internal loss. Series-parallel wiring improves power performance. The working temperature of module and junction box are lower than that of conventional types, which effectively reduces the hot spot risk and reduces overall module damage.



#### Series-parallel wiring mode results in reduced shading loss

Series-parallel wiring will not only reduce power lows from shade but also improves the effective use of supports and space.



#### **Excellent temperature performance**

The temperature of HC module is 1.6 °C lower than that of the conventional module under the same working condition, which results less power loss.



#### Reduced encapsulation loss due to reduced current

HC module is of lower current and lower CTM loss at around 0.2%, while the CTM loss of conventional module is 1%.



1500V high system voltage design

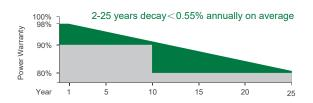
### LINEAR PERFORMANCE WARRANTY

12 years

Product warranty on materials and workmanship



Linear power output warranty



#### **CERTIFICATES**

ISO 9001: 2015 Quality Management System

ISO 14001: 2015 Environmental Management System IEC 61215 / IEC 61730

OHSAS 18001: 2007 Occupational Health & Safety Managemnet System

\*Certification requirements vary in different markets, please consult with Akcome Optronics sales team for appropriate certification.











## CHASER-M10/144P 525-545W

MONO 10BB HALF-CUT MODULE

#### **ELECTRICAL PARAMETERS @ STC**

Max. Power Output Pmax (W)	525	530	535	540	545
Power Tolerance	0~+3%	0~+3%	0~+3%	0~+3%	0~+3%
Max. Power Voltage Vmp (V)	41.64	41.74	41.84	41.96	42.06
Max. Power Current Imp (A)	12.61	12.70	12.79	12.87	12.96
Open Circuit Voltage Voc (V)	49.30	49.40	49.50	49.60	49.70
Short Circuit Current Isc (A)	13.45	13.55	13.64	13.74	13.84
Module Efficiency (%)	20.31	20.51	20.70	20.89	21.09

<sup>\*</sup>STC (Standard Test Condition): Irradiance 1000W/m² , Cell Temperature 25  $^{\circ}\! C$ , Air Mass 1.5

#### **ELECTRICAL PARAMETERS @ NOCT**

Max. Power Output Pmax (W)	387	391	395	398	402
Max. Power Voltage Vmp (V)	37.93	38.01	38.11	38.18	38.26
Max. Power Current Imp (A)	10.21	10.28	10.35	10.43	10.51
Open Circuit Voltage Voc (V)	45.53	45.62	45.71	45.80	45.89
Short Circuit Current Isc (A)	10.86	10.94	11.02	11.10	11.18

<sup>\*</sup>NOCT(Nominal Operating Cell Temperature): Irradiance 80 0W/m $^2$  , Ambient Temperature 20  $^{\circ}$ C , Wind Speed 1m/s

#### **TEMPERATURE COEFFICIENTS**

Temperature Coefficients of Pmp	-0.36%/ °C
Temperature Coefficients of Voc	-0.29%/ °C
Temperature Coefficients of Isc	+0.048%/ °C

#### **MECHANICAL PARAMETERS**

Cell Type	Mono 182x91mm
Number of Cells	144pcs(6x24)
Dimensions ( L*W*H )	2279x1134x35mm
Weight	28.6kg
Frame	Anodised Aluminum
Junction Box	IP68, 3 bypass diodes
Cable, Length	4.0mm <sup>2</sup> , 300mm

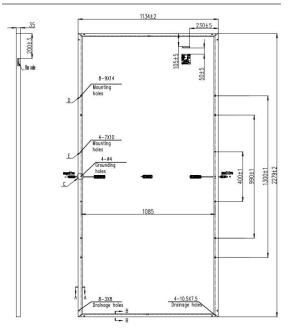
#### **OPERATING CONDITION**

Maximum System Voltage(V)	1000(DC)	1500(DC)
Operating Temperature(C)	-40~	+85
Max. Wind Load / Snow Load(pa)	2400	/5400
Max. Over Current(A)	2	0
Application Class	Cla	ss A
Fire Rating	Cla	ss C
NOCT(C)	45	±2

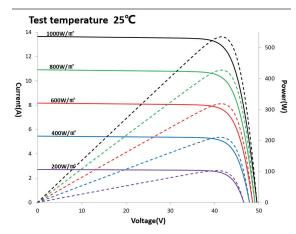
#### **PACKAGE INFORMATION**

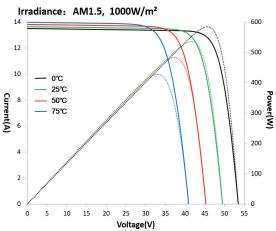
Container 40'HQ	620pcs
Quantity / Pallet	CTNR: 31pcs

#### ASSEMBLY DRAWING (Unit:mm)



#### **I-V CURVES**







<sup>\*</sup>Measurement Tolerance (±3.0%)