


# Tiger Mono-facial 450-470 Watt

Tiling Ribbon (TR) Technology

Positive power tolerance of 0~+3%

ISO9001:2015, ISO14001:2015, ISO45001:2018 certified factory

IEC61215, IEC61730 certified product











### TR technology + Half Cell

TR technology with Half cell aims to eliminate the cell gap to increase module efficiency (mono-facial up to 20.93%)



#### 9BB instead of 5BB

9BB technology decreases the distance between bus bars and finger grid line which is benefit to power increase.



Higher lifetime Power Yield

2.5% first year degradation, 0.6% linear degradation



#### **Best Warranty**

12 year product warranty, 25 year linear power warranty



#### Avoid debris, cracks and broken gate risk effectively

9BB technology using circular ribbon that could avoid debris, cracks and broken gate risk effectively

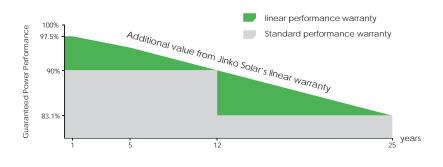


#### Severe Weather Resilience

Certified to withstand: wind load (2400 Pascal) and snow load (5400 Pascal).

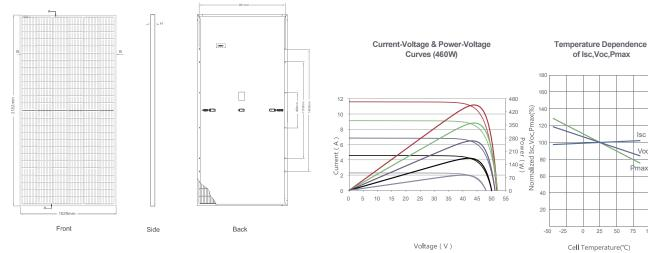
# LINEAR PERFORMANCE WARRANTY

12 Year Product Warranty • 25 Year Linear Power Warranty 0.6% Annual Degradation Over 25 years

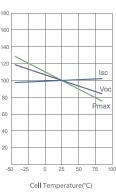


#### **Engineering Drawings**





Lenth: ±2mm Width: ±2mm Height ±1mm Row Pitch: ±2mm



of Isc,Voc,Pmax

Mechanical Characteristics								
Cell Type	P type Mono-crystalline							
No.of cells	156 (2×78)							
Dimensions	2182×1029×35mm (85.91×40.51×1.38 inch)							
Weight	25.0 kg (55.12 lbs)							
Front Glass	3.2mm,Anti-Reflection Coating, High Transmission, Low Iron, Tempered Glass							
Frame	Anodized Aluminium Alloy							
Junction Box	IP67 Rated							
Output Cables	TUV 1×4.0mm <sup>2</sup> (+): 290mm , (-): 145 mm or Customized Length							

## **Packaging Configuration** (Two pallets = One stack)

31pcs/pallets, 62pcs/stack, 620pcs/ 40'HQ Container

SPECIFICATIONS										
Module Type	JKM450M-7RL3 JKM450M-7RL3-V		JKM455M-7RL3 JKM455M-7RL3-V		JKM460M-7RL3 JKM460M-7RL3-V		JKM465M-7RL3 JKM465M-7RL3-V		JKM470M-7RL3 JKM470M-7RL3-V	
	STC	NOCT	STC	NOCT	STC	NOCT	STC	NOCT	STC	NOCT
Maximum Power (Pmax)	450Wp	335Wp	455Wp	339Wp	460Wp	342Wp	465Wp	346Wp	470Wp	350Wp
Maximum Power Voltage (Vmp)	42.86V	39.20V	42.97V	39.32V	43.08V	39.43V	43.18V	39.58V	43.28V	39.69V
Maximum Power Current (Imp)	10.50A	8.54A	10.59A	8.61A	10.68A	8.68A	10.77A	8.74A	10.86A	8.81A
Open-circuit Voltage (Voc)	51.50V	48.61V	51.60V	48.70V	51.70V	48.80V	51.92V	49.01V	52.14V	49.21V
Short-circuit Current (Isc)	11.32A	9.14A	11.41A	9.22A	11.50A	9.29A	11.59A	9.36A	11.68A	9.43A
Module Efficiency STC (%)	20.04%		20.26%		20.49%		20.71%		20.93%	
Operating Temperature(°C)	-40°C~+85°C									
Maximum system voltage	um system voltage 1000/1500VDC (IEC)									
Maximum series fuse rating 20A										
Power tolerance	er tolerance 0~+3%									
Temperature coefficients of Pmax -0.35%/°C										
Temperature coefficients of Voc	-0.28%/°C									
Temperature coefficients of Isc	0.048%/°C									
Nominal operating cell temperature (NOCT)				45±2℃						

\* STC: 🌞 Irradiance 1000W/m² 🛛 🖉 Cell Temperature 25°C 🧼 AM=1.5

NOCT: Wirradiance 800W/m<sup>2</sup> Management Temperature 20°C AM=1.5

9 Wind Speed 1m/s

\* Power measurement tolerance: ± 3%

The company reserves the final right for explanation on any of the information presented hereby. TR JKM450-470M-7RL3-(V)-F35-A1.1-EN