BiStar

NPV6L60M NPV6L60M(H) **120-cell**

360 - 380W

9BB Half-cut Mono Perc

SYSTEM & PRODUCT CERTIFICATES

- IEC 61215 / IEC 61730 / UL 61703
- ISO 9001: 2015 Quality Management System
- ISO 14001: 2015 Environment Management System
- ISO 45001: 2018 Occupational Health and Safety Management Systems







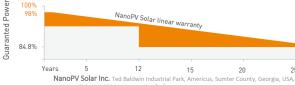
PERFORMANCE WARRANTY











NanoPV Solar Inc. Ted Baldwin Industrial Park, Americus, Sumter Count Tel: 609 851 3666, e-mail: info@nano-pv.com www.nano-pv.com





9BB Half-cut Cell Technology

New circuit design, lower internal current, lower Rs loss Ga dopped wafer, attenuation < 2% [1st year] / ≤0.45% [Linear]



Significantly Lower the Risk of Hot Spot

Special circuit design with much lower hot spot temperature



Excellent Anti-PID Performance

2 times of industry standard Anti-PID test by TUV SUD



Wider Application

No water-permeability and high wear-resistance, can be widely used in high-humid, windy and dusty area



IP68 Junction Box

High waterproof level





* GL-EN-Version 2022.01.01

ELECTRICAL CHARACTERISTICS

Testing Condition	STC	NMOT								
Maximum Power (Pmax/W)	360	267	365	271	370	275	375	278	380	282
Operating Voltage (Vmpp/V)	34.3	31.6	34.6	31.9	34.9	32.1	35.2	32.3	35.5	32.6
Operating Current (Impp/A)	10.50	8.46	10.56	8.50	10.61	8.55	10.66	8.60	10.71	8.64
Open-Circuit Voltage (Voc/V)	40.7	37.9	40.9	38.0	41.1	38.2	41.3	38.4	41.5	38.6
Short-Circuit Current (Isc/A)	11.15	9.00	11.20	9.04	11.26	9.09	11.31	9.13	11.37	9.17
Module Efficiency (%)	19.	70	20.	.00	20.	30	20	.60	20	.90

STC: Irradiance 1000W/m², Spectra at AM1.5, Module Temperature 25 $^{\circ}$ C. Power output tolerance: 0~+5W, Test uncertainty for Pmax: $\pm 3\%$ NMOT: Irradiance 800W/m², Spectra at AM1.5, Ambient Temperature 20 $^{\circ}$ C, Wind speed 1m/s

MECHANICAL CHARACTERISTICS

Solar Cell	Monocrystalline 166*166mm	
No. of Cells	120 (6*20)	
Module Dimensions	1755*1038*35mm (69.09*40.87*1.38 inches)	
Weight	19.5kg (42.99lbs)	
Front Glass	3.2mm Coated Tempered Glass	
Frame	Anodized Aluminium Alloy	
Junction Box	IP68, 3 Bypass Diodes	
Output Cables	4mm² (IEC), 12AWG(UL) 300mm in Length or Customized Length	
Connectors	T01/LJQ-3-CSY/MC4/MC4-EV02	

APPLICATION CONDITIONS

Maximun System Voltage	1000V/1500V/DC(IEC)
Operating Temperature	-40°C~+85°C
Maximun Series Fuse	20A
Safety Protection Class	Class II
Mechanical Load (Front side)	5400Pa
Mechanical Load (Back side)	2400Pa

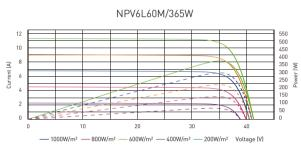
TEMPERATURE CHARACTERISTICS

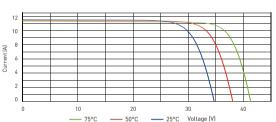
Temperature Coefficient of Pmax	-0.36%/°C
Temperature Coefficient of Isc	-0.26%/°C
Temperature Coefficient of Voc	+0.043%/°C
Nominal Module Operating Temperature(NMOT)	43±2°C

PACKING CONFIGURATION

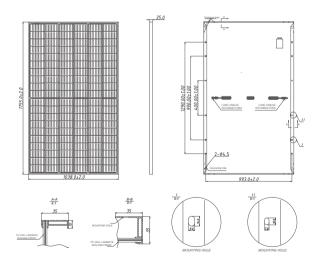
Pieces Per Pallet	31	31(USA)
Pieces Per Container(40'HQ)	845	806

I-V CURVE





TECHNICAL DRAWINGS





The specification and key features described in this datasheet may deviate slightly and are not guaranteed. Due to ongoing innovation, R&D enhancement, NanoPV Solar Inc., reserves the right to make any adjustment to the information described herein at anytime without notice. Please always obtain the most recent version of the datasheet which shall be duly incorporated into the binding contract madeby the parties governing all transactions related to the purchase and sale of the products described herein.