


N.I.F.: ESB-54.627.278 Paseo de los Molinos, 12, Bajo 03660 – NOVELDA (Alicante) SPAIN Tel./Fax: +34 965075767

E-mail: info@solarinnova.net Website: www.solarinnova.net



### PHOTOVOLTAIC SOLAR ENERGY

## POLYCRYSTALLINE MODULES - SI-ESF-M-NE-P-110W





Solar Innova uses the latest materials to manufacture photovoltaic modules. Our modules are ideal for any application that uses the photoelectric effect as a clean energy source because of its minimal chemical pollution and no noise pollution.

The front of the module contains a tempered solar glass with high transmissivity, low reflectivity and low iron content.

These PV modules use high-efficiency polycrystalline silicon cells (the cells are made of several crystals of high purity silicon) to transform the energy of sunlight into electric energy. Each cell is electrically rated to optimize the behavior of the module.

The cell circuit is laminated using EVA (Ethylene-Vinyl Acetate) as a encapsulant in combination with a tempered glass on its front and a plastic polymer (Tedlar) on the back which provides complete protection and seals against environmental agents and electrical insulation.

Its performance is excellent over the entire range of light spectrum, with particularly high yields in low light situations or cloudiness to direct sunlight (diffuse radiation).

The compact, anodized aluminum frame provides an optimal relationship-weight moment of inertia, to obtain greater rigidity and resistance to twisting and bending. It has several holes to attach the module to the support structure and ground if necessary.

The junction boxes with IP65, are made from high temperature resistant plastics and containing terminals, connection terminals and protection diodes (by-pass). These modules are supplied with symmetric lengths of cable, with a diameter of copper section of 4 mm and an extremely low contact resistance, all designed to achieve the minimum voltage drop losses.

Our modules comply with all safety requirements not only flexibility but also double insulation and high resistance to UV rays, all are suitable for use in outdoor applications. The design of these modules makes their integration in both industrial and residential buildings (one of the most emerging sectors in the photovoltaic market), and other infrastructure, simple and aesthetic.

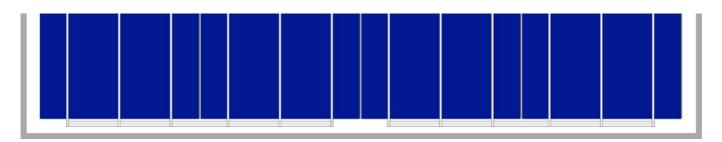
#### **WARRANTIES**

Our manufacturing plants have been prepared in accordance with the ISO 9001:2008, ISO 14001:2004 and OHSAS 18001:2007.

We have quality control divided into three elements:

- √ Regular inspections allow us to guarantee the quality of the raw material.
- √ Quality control in the process of our manufacturing procedures.
- ✓ Quality control of finished products, we conduct through inspections and tests of reliability and performance.

Our PV modules are certified by internationally recognized laboratories and are proof of our strict adherence to international safety standards, long term performance and overall quality of products.





Paseo de los Molinos, 12, Bajo 03660 – NOVELDA (Alicante) SPAIN Tel./Fax: +34 965075767 E-mail: info@solarinnova.net



Website: www.solarinnova.net

# PHOTOVOLTAIC SOLAR ENERGY

## **POLYCRYSTALLINE MODULES - SI-ESF-M-NE-P-110W**

ELECTRICAL CHARACTERISTICS (STC)				
Maximum power (Pmpp)	Wp	110		
Tolerance	Wp	0 ~ + 3.3		
Voltage at maximum power (Vmpp)	Volts	17.60		
Current at maximum power (Impp)	Amperes	6.24		
Open circuit voltage (Voc)	Volts	21.90		
Short circuit current (Isc)	Amperes	6.85		
Maximum system voltage (Vsyst)	Volts	715 (IEC)		
Diodes (By-pass)	Quantity	2		
Maximum series fuse	Amperes	15		
Efficiency (ηm)	%	13.12		
Form Factor	%	≥ 73		

STC:		Irradiance: 1.000 W/m²	ĺ	Module temperature: 25° C		Air quality: 1,5	
------	--	------------------------	---	---------------------------	--	------------------	--

ELECTRICAL CHARACTERISTICS (NOCT)					
Maximum power (Pmpp) Wp 81					
Voltage at maximum power (Vmpp)	Volts	16.02			
Current at maximum power (Impp)	Amperes	5.07			
Open circuit voltage (Voc)	Volts	20.02			
Short circuit current (Isc)	Amperes	5.56			

NOCT:	Irradiance: 800 W/m²		pperature: 20° C	Air quality: 1,5	Wind speed: 1 m/s
	,	(A)		, , , ,	

MECHANICAL CHARACTERISTICS					
Size	Height	1,240 mm	48.8 inches		
	Width	676 mm	26.6 inches		
	Thickness	35 mm	1.38 inches		
Weight	Net	9.8 kg	21.6 lbs		
Structure	Material	Anodized aluminum	n AL6063-T5, minim 15 μm		
Front	Material	High transmissivity	toughened glass		
	Thickness	$3.2 \pm 0.2 \text{ mm}$	0.13 inches		
Cells	Туре	Polycrystalline			
	Quantity	4 x 9 units			
	Size	156 x 130 mm	6 x 5.12 inches		
Serial connection	Quantity	36 units			
Parallel connection	Quantity	1 unit			
Encapsulation	Material	EVA			
	Thickness	$0.50 \pm 0.03 \text{ mm}$	$0.020 \pm 0.0012$ inches		
Back-Sheet	Material	TPT			
	Thickness	$0.32 \pm 0.03  \text{mm}$	$0.013 \pm 0.0012$ inches		
Junction box	Material	PVC			
	Protection	IP65			
	Isolation	Versus humidity an	d inclement weather		
Cables	Туре	Polarized and symn	netric in length		
	Length	900 mm	35.4 inches		
	Thickness	4 mm <sup>2</sup>	0.006 inches <sup>2</sup>		
	Features	Low contact resista	nce		
	reatures	Minimal losses for v	oltage drop		
Connectors	Material	PVC			
	Туре	MC4			
	Protection	IP67			

THERMAL CHARACTERISTICS			
Temperature coefficient of short circuit current a (Icc)	%/º C	+ 0.0825	
Temperature coefficient of open circuit voltage β (Voc)	%/º C	- 0.4049	
Temperature coefficient of maximum power γ (Pmpp)	%/º C	- 0.4336	
Temperature coefficient of current at maximum power (Impp)	%/º C	+ 0.10	
Temperature coefficient of voltage at maximum power (Vmpp)	%/º C	- 0.38	
NOCT (Nominal Operating Cell Temperature)	° C	+ 47 ± 2	



N.I.F.: ESB-54.627.278 Paseo de los Molinos, 12, Bajo 03660 – NOVELDA (Alicante) SPAIN Tel./Fax: +34 965075767



E-mail: info@solarinnova.net Website: www.solarinnova.net

## PHOTOVOLTAIC SOLAR ENERGY

## **POLYCRYSTALLINE MODULES - SI-ESF-M-NE-P-110W**

TOLERANCES				
Working temperature	o C	0 F	- 40 ~ + 85	- 40 ~ + 185
Dielectric Isolation Voltage	Vo	lts	3.000	
Relative humidity	Q	%	0 ~ 100	
Wind resistance	m	ı/s	60	
	kg/m²	Pa	245	2,400
	lbs/	feet <sup>2</sup>	491.56	
Mechanical load-bearing capacity	kg/m²	Pa	551	5,400 (IEC)
	lbs/feet <sup>2</sup>	Pa	75.2	3,600 (UL)
Fire resistance	Cla	ase	С	

MEASUREMENTS PERFORMED IN ACCORDANCE WITH STANDARD TEST METHODS EN 60904-3 AND ASTM E1036, CORRECTED TO STANDARD TEST CONDITIONS (STC)				
Air quality/Spectral distribution	AM	1.5 ASTM G173-03e1 (2,008)		
Luminous intensity/Radiation	W/m <sup>2</sup>	1,000		
Cell temperature	о С	25		

MEASUREMENTS PERFORMED IN SOLAR SIMULATOR				
Class	AAA (according to IEC 60904-4)			
Power measurement uncertainty is within	± 3 %			

STRUCTURAL CHARACTERISTICS				
Cells	High efficiency cells with anti-reflective layer of Silicon Nitride.			
Electric conductors	Electric conductors   Flat Copper (Cu) bath in a Tin (Sn) and Silver (Ag) alloy, which improves weldability.			
Welding	Of cells and drivers in sections for stress relief.			
Laminate Composed of ultra-clear tempered glass on the front, thermostable, EVA encapsulant embed cells and electrical insulation on the rear formed by a tedlar and polyester compound.				
Junction box	Hoses and quick connectors with anti-error. Include bypass diodes, interchangeables thanks to the wiring system has no welds, all electrical contacts are made by pressure, thus avoiding the possibility of cold welding.			

### CHARACTERISTICS OF WORK

- The power of solar cells vary in the output of the production process. The different power specifications of these modules reflect this dispersion.
- Cells during the early months of light exposure, may experience a degradation photonics could decrease the value of the maximum power of the module up to 3 %.
- The cells, in normal, operating conditions, reach a temperature above the standard measurement conditions of the laboratory. The NOCT is a quantitative measure of the increase. NOCT measurement is performed under the following conditions: radiation of  $0.8 \text{ kW/m}^2$ , temperature  $20^{\circ}$  C and wind speed of 1 m/s.
- The electrical data reflects typical values of the modules and laminates as measured at the output terminals at the end of the manufacturing process.

WARRANTIES					
Manufacturing defects Years 12					
Performance	Minimal Rated Power	90 % at 10 years,			
	%/Years	80 % at 25 years.			

CERTIFICATES						
ISO	C€					

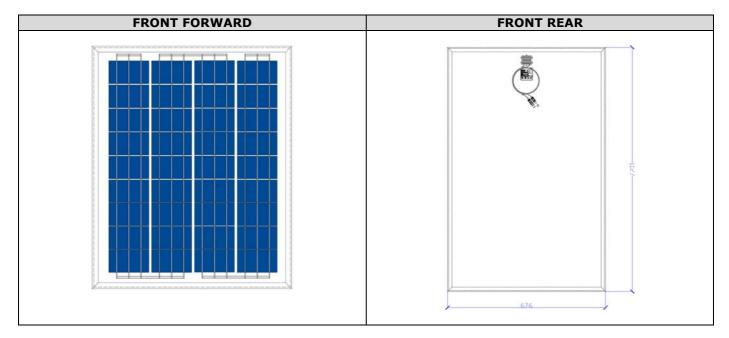


N.I.F.: ESB-54.627.278
Paseo de los Molinos, 12, Bajo
03660 – NOVELDA (Alicante) SPAIN
Tel./Fax: +34 965075767
E-mail: info@solarinnova.net
Website: www.solarinnova.net

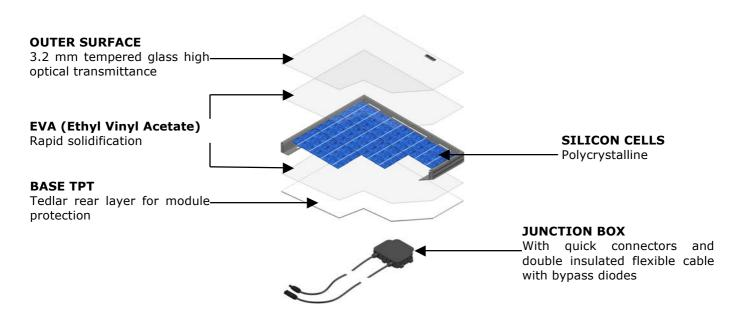


## PHOTOVOLTAIC SOLAR ENERGY

## **POLYCRYSTALLINE MODULES - SI-ESF-M-NE-P-110W**



### **CONSTRUCTION DETAILS**





N.I.F.: ESB-54.627.278 N.I.F.: ESB-34-027.276
Paseo de los Molinos, 12, Bajo
03660 – NOVELDA (Alicante) SPAIN
Tel./Fax: +34 965075767
E-mail: info@solarinnova.net



Website: www.solarinnova.net

# PHOTOVOLTAIC SOLAR ENERGY **POLYCRYSTALLINE MODULES - SI-ESF-M-NE-P-110W**

### **PERFORMANCE**

