







M8

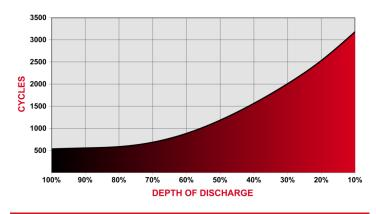
							-		
Series	AGM-S		Warranty			See Warranty Terms			
Volts 8			BCI GC8		GC8				
Cells	4								
Terminal Type			M8						
Included Hardware			Stainless Steel Nuts & Bolts						
Size & Thread			M8						
			Charg	le					
Charge Voltage Range			2.45 V/cell @ 25°C (77°F)						
Float Voltage Range			2.3 V/cell @ 25°C (77°F)						
Recommended Charge Current			35 A						
Maximum Charge Current			50 A						
Self-Discharge Rate			Less than 2% per month at 25°C (77°F)						
Internal Resistance			3.2 mΩ						
			Capac	ity					
Cold Crank Amps (CCA) 0°F / -18			3°C			680			
Capacity Affect by Temperature			40° (10	C 4°F)	25°C (77°F)	0°C (32		-15°C (5°F)	
			1	02%	100%	8	5%	65%	
Hour Ra	ate	Сар	acity /	AMP Ho	our	Cur	rent / A	AMPs	
@ 100 Hour Rate			210 AH			2.10 A			
@ 20 Hour Rate			180 AH			9.0 A			
@ 10 Hour Rate			170 AH			17.0 A			
@ 5 Hour Rate			152 AH			30.4 A			
Cut Off Volta	/oltage Constant Current Discharge								
1.75 VPC	1 hr	2 hr	3 hr	4 hr	5 hr	6 hr	8 hr	10 hr	
	94.4	56	43.9	34.8	29.7	26	20.7	17.2	

Specifications								
ertified System	Weight	34.5 kg	76 lbs					
	Length	26 cm	10.24"					
SAI GLOBAL	Width	18.2 cm	7.17"					
ISO 9001 Quality	Height Inc. Term.	27.2 cm	10.71"					

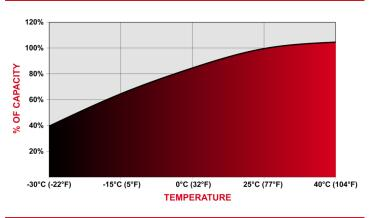
Product measurements & weights are calculated based on sample data. Individual specifications are subject to vary due to the manufacturing process, battery components & electrolyte levels.

Container	ABS			
Cover	ABS			
Handles	Nylon Strap			

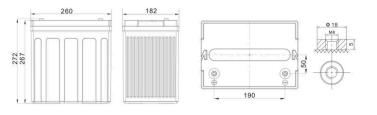
Cycle Life vs. Depth of Discharge







Detailed Illustration



Rev.#1 | August 2021