0322.1416 Swiss Premium

M425-60-t BF GG3

Bifacial glass-glass module / frameless / monocrystalline full-square / translucent



Made in Deitingen (Switzerland)



Meets highest aesthetic requirements



Withstands highest static loads



Safety glass for overhead glazing and facades



Lifespan of over 50 years due to glass-glass technology




Full traceability of all raw materials



Albedo effect: up to 35 % additional yield

Bifacial gain		
Low reflecting surface	e.g. grass, brick	5 - 15 %
Well reflecting surface	e.g. sand, bright gravel or paint	15 - 25 %
Highly reflecting surface	e.g. ice, snow	25 - 35 %

















Electrical data STC		With bifacial gain ¹			
		5 %	10 %	20 %	30 %
Nominal power (Pmpp)	325 Wp	341 Wp	358 Wp	390 Wp	425 Wp
Nominal voltage (Umpp)	33.9 V	33.9 V	33.9 V	33.9 V	34.0 V
Nominal current (Impp)	9.60 A	10.06 A	10.56 A	11.50 A	12.49 A
Open circuit voltage (Uoc)	40.3 V	40.3 V	40.3 V	40.4 V	40.5 V
Short circuit current (Isc)	10.61 A	11.12 A	11.67 A	12.71 A	13.80 A
Module efficiency ²	19.55 %	20.5 %	21.5 %	23.5 %	25.4 %
Power sorting	-0/+5 %				

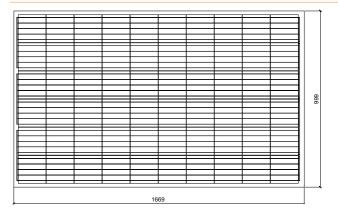
Nominal power (Pmpp)	245 Wp	257 Wp	271 Wp	295 Wp	322 Wp
Nominal voltage (Umpp)	31.4 V	31.4 V	31.4 V	31.4 V	31.5 V
Nominal current (Impp)	7.83 A	8.20 A	8.60 A	9.37 A	10.18 A
Open circuit voltage (Uoc)	37.8 V	37.8 V	37.8 V	37.9 V	38.0 V
Short circuit current (Isc)	8.26 A	8.66 A	9.09 A	9.90 A	10.74 A

⁸⁰⁰ W/m², Measuring tolerances ±5 % (Pmpp); ±10 % (Umpp, Impp)

The state of the s		
	Nominal operating cell temperature (NOCT)	45 ± 2 °C
	Temperature coefficient Uoc	-0.26 %/°C
	Temperature coefficient Isc	+0.031 %/°C
	Temperature coefficient Pmpp	-0.37 %/°C

Operating conditions	
Temperature range	-40 +85 °C
Max. system voltage	1000 V optionally available for 1500 V
Max. reverse current	20 A
Max. string fuse	16 A
Max. wind and snow loads ³	Up to 13'000 N/m ²
Hail resistance	ø 40 mm at 23 m/s Hail protection class 4
Application class (acc. to IEC/EN61730)	А
Fire protection	Top and back layer are made of heat-resistant glass. The component is considered to be non-combustible material as defined by the Cantonal Fire Insurances.
Protection class	II
Standards	IEC/EN 61215, 61730
Salt spray test	IEC/EN 61701 I+II
Ammonium corrosion test	IEC/EN 62716

³ Max. possible forces acting on the module. The maximum values in mounted condition depend on the substructure as well as the installation situation. If the requirements are higher than IEC/EN 61215, a project-specific dimensioning of the mounting system is necessary.

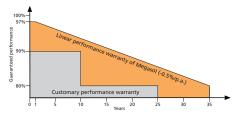


<u>Note:</u> The instructions in the installation manual must be strictly complied with. Further information about approved utilization of products can be found in the installation manual or can be requested from the technical service.

Laminate structure	Glass-glass
Cell type	Mono full-square M3, Bifacial, 5BB
Cell size	158.75 x 158.75 mm
Number of cells (matrix)	60 (6x 10)
Colour between cells	Translucent
Frame	Frameless
Front side	3.2 mm solar glass High-transmission, tempered/toughened, nano-finished/antireflective surface
Encapsulation material	Special EVA (UV+ / IR+) with lowest water vapour permeability
Back side	3.2 mm solar glass Tempered/toughened
Junction box	3 bypass diodes, IP67
Cable cross section	4 mm²
Connectors	MC4 compatible, IP67
Dimensions (LxWxH) ±3.0 mm	1669x999x8 mm
Modular dimensions (LxW)	Depending on the installation situation
Weight	29.5 kg

Quality and warranty

Quality characteristics	PID-free (no potential induced degradation) Yield-optimized low-light performance Full traceability of all raw materials
Product warranty	10 years
Linear performance warranty	35 years



Relative efficiency level in relation to the minimal output (%). At least 97 % of the minimum output during the first year, Afterwards, max. 0.5% degradation per annum. At least 92.5% of the minimum output after 10 years. At least 85% of the minimum output after 25 years. At least 85% of the minimum output after 35 years. At least 80% of the minimum output after 35 years. At least 80% of the minimum output after 25 years. At least 80% of the minimum output after 25 years. At least 80% of the minimum output after Mayarranties according to the respective latest Megasol Warranty Conditions which can be found on www.megasol.ch/warranty.











E-mail: info@megasol.ch +41 62 919 90 90

www.megasol.ch



Megasol partner



STC (Standard Test Conditions): irradiance 1000 W/m², cell temperature 25°C, AM 1.5 Measuring tolerances ±3 % (Pmpp); ±10 % (Umpp, Impp, Uoc, Isc)

¹ Depends on mounting distance and albedo of the substrate ² Incl. proportional power from the back side