AEG

PHOTOVOLTAIC MODULE AS-M602B ULTRA



290-300 Wp 60 MONOCRYSTALLINE CELLS

AEG solar modules combine the most advanced technology with high reliability in manufacture to offer you a product meant for high achievements.



HIGH EFFICIENCY WITH PERC TECHNOLOGY

The AEG solar module AS-M602B ULTRA features PERC coating, which allows you to gain extra efficiency and boost the performances of your solar plant.



ULTRA BLACK, ULTRA PREMIUM

The premium selection of components grants the AEG AS-M602B ULTRA a 'total look' with superior aesthetics and product quality.

COMPREHENSIVELY CERTIFIED

AEG solar modules and production facilities are compliant with the the latest standards to guarantee safety and reliability. Production facilities are certified according to ISO 9001, ISO 14001 and OHSAS 18001. AEG solar products are certified among others by:

YOUR ADVANTAGE AT A GLANCE

Premium solar panel with quality components High efficiency - up to 300 Wp Product compliant with IEC 61215, IEC 61730 12 years Product warranty 25 years linear Power warranty











PHOTOVOLTAIC MODULE AS-M602B ULTRA

ELECTRICAL CHARACTERISTICS AT STC¹

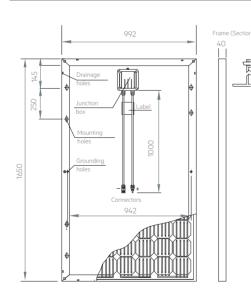
Nominal Power (Pmax) Tolerance on Nominal Power Pmax ² Maximum Power Voltage (Vmp) Maximum Power Current (Imp) Open Circuit Voltage (Voc) Short Circuit Current (Isc) Module Efficiency (η m) Maximum System Voltage	[Wp] [%] [V] [A] [V] [A]	290 0-5 32.19 9.01 39.48 9.49 17.72%	295 0-5 32.40 9.11 39.64 9.59 18.02% 1000	300 0-5 32.61 9.21 39.80 9.69 18.33% 1000
Module Efficiency (η m) Maximum System Voltage Series Fuse Maximum Rating	[V] [A]	17.72% 1000 15	18.02% 1000 15	18.33% 1000 15

MECHANICAL CHARACTERISTICS


Solar cells	60 (6 x 10) monocrystalline silicon, 156 x 156 mm (6") cells
Front glass	3.2 mm (0.13") high-transparency AR coating glass
Backsheet	Black backsheet
Encapsulant	EVA (Ethylene-Vinyl Acetate)
Frame	Anodized aluminum alloy, black
Junction box	IP67 rated, 3 bypass diodes
Cables	UV resistant cable 1000 mm (39.3"), sec.4.0 mm ²
Connectors	MC4 compatible connectors
Dimensions	1650 mm x 992 mm x 35 mm (64.9" x 39.1" x 1.37 ")
Weight	18.2 kg (40.12 lbs)
Maximum load	Wind: 2400 Pa / Snow: 5400 Pa

Ę

TECHNICAL DRAWINGS







AEG

TEMPERATURE CHARACTERISTICS

NOCT	45°C ± 2°C
Pmax Temp. Coefficient (γ)	-0.39 %/°C
Voc Temp. Coefficient (eta)	-0.30 %/°C
lsc Temp.Coefficient (a)	0.06%/°C
Operating temperature	-40°C to + 85°C

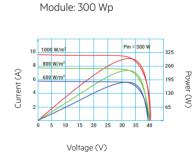
PACKING CONFIGURATION

Packing configuration	31 pcs / pallet
Loading capacity	868 pcs / 40 ft HC

WARRANTIES

Product warranty	12 years
Performance warranty	25 years, linear ²

I-V CURVES / IRRADIANCES



Module demensions in the technical picture are expressed in mm with tolerance +2 mm (+300%)? 1 - Standard TER-Confidence (STC) Unimatence 1000 W/m, 4/m Hass AM - 15, CEI (Progresture 275/CE) Power measurement uncertainty within + 3%. 2 - Petromance Warranty: No less than 97% of the minimum. "Peak Power at STCI'n the first year, power output decline no more than 07% per year thereafter. Fu © Solar Solutions GmbH Specifications in this datasheet are subject to change without notice. Code: AS-M602B-P-MoN1-48B 290-300 version 2019/04.V.2.EN AEG is a registered trademark used under license from AB Electrolux (pub). ter. Full text of the Warranty Te lable at: www.aeg-indu

CONTACT US

Solar Solutions GmbH | Schneckenhofstrasse 19 | 60596 Frankfurt am Main | Germany Tel: +49 69 400 500 810 | Fax: +49 69 400 500 819 | Mail: info@aeg-industrialsolar.de www.aeg-industrialsolar.de