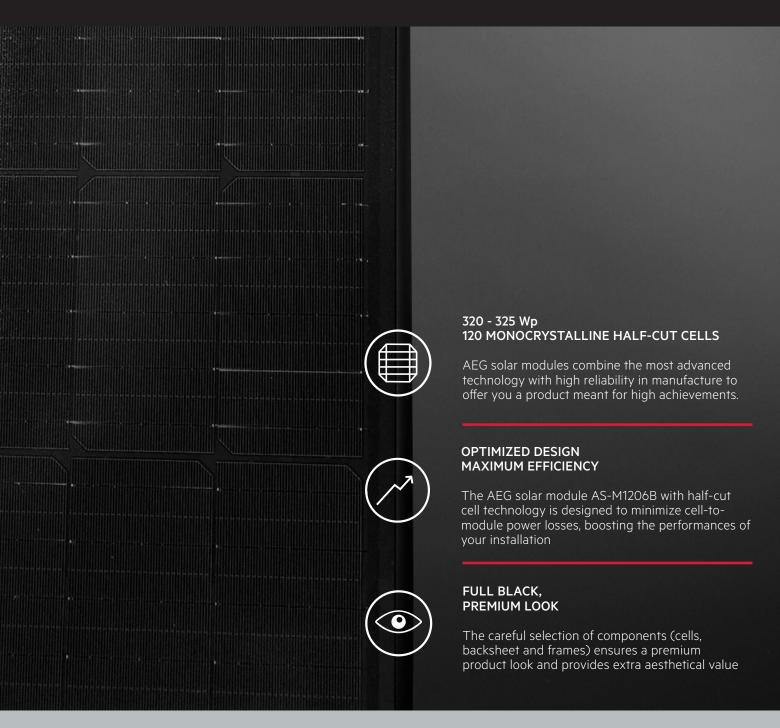


PHOTOVOLTAIC MODULE AS-M1206B



COMPREHENSIVELY CERTIFIED

AEG solar modules and production facilities are compliant with the the latest standards to guarantee safety and reliability. Production facilities are certified according to ISO 9001, ISO 14001 and OHSAS 18001. AEG solar products are certified among others by:

YOUR ADVANTAGE AT A GLANCE

Premium solar panel with quality components High efficiency - up to 325 Wp Product certified IEC 61215, IEC 61730 12 years Product warranty 25 years linear Power warranty







More on: www.aeg-industrialsolar.de



PHOTOVOLTAIC MODULE AS-M1206B

ELECTRICAL CHARACTERISTICS AT STC¹

Nominal Power (Pmax)	[Wp]	320	325
Tolerance on Nominal Power Pmax ²	[Wp]	-0 / +5	-0/+5
Maximum Power Voltage (Vmp)	[V]	33.7	33.9
Maximum Power Current (Imp)	[A]	9.51	9.60
Open Circuit Voltage (Voc)	[V]	40.6	40.8
Short Circuit Current (Isc)	[A]	10.34	10.45
Module Efficiency (η m)		19.4%	19.7%
Maximum System Voltage	[V]	1000	1000
Series Fuse Maximum Rating	[A]	15	15

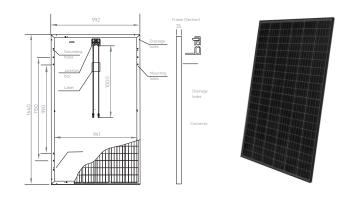
ELECTRICAL CHARACTERISTICS NOCT³

Product type: AS-M1206B-xxx (xxx=320-325)		320	325
Maximum Power (Pmax)	[W]	237	241
Maximum Power Voltage (Vmp)	[V]	31.8	32.0
Maximum Power Current (Imp)	[A]	7.45	7.53
Open Circuit Voltage (Voc)	[V]	38.4	38.6
Short Circuit Current (Isc)	[A]	8.35	8.44

MECHANICAL CHARACTERISTICS

Solar cells	120 monocrystalline silicon, 156.75 x 78.37 mm (half-cut) cells
Front glass	3.2 mm (1.25") high-transparency AR coating glass
Backsheet	Black backsheet
Encapsulant	EVA (Ethylene-Vinyl Acetate)
Frame	Anodized aluminum alloy, black
Junction box	IP67 rated
Cables	UV resistant cable, sec.4.0 mm ²
Connectors	MC4 compatible connectors
Dimensions	1640 mm × 992 mm × 35 mm (64.5" x 39.1" x 1.4")
Weight	18.5 kg (40.8 lbs)
Maximum load	Wind: 2400 Pa / Snow: 5400 Pa

TECHNICAL DRAWINGS



Module dimensions in the technical picture are expressed in mm with tolerance +2 mm (+007V ') 1 - Standard Test Conditions (STC) imadiance 1000 Wim/ Air Mass AM - 15. Cell Temperature 25°C2, Power measurement uncertainty within + 3%. 2 - AEG photoothics modules are classified according to a pincipide of positive power bleance: the Power Output measured at STC of the delivered modules exceeds their assigned Nameplate Nominal Power at STC. ertainty within ± 3%.

2- Acce protokoniac modules are classified according to a principle of positive power loterance. The rower Uurput measured at s LC of the developed modules e within a power clonear range between - 0 by and + 5 W.
3 - Normal Operating Cell Temperature (NOCT) tradiance 800 W/m?, Wind Speed Tim/s, Anheim Temperature 20°C). Power measurement uncertainty within = 4 - No less than 97% of the minimum 'Peak Power at STC's the first year; power output decline no more than 07% per year thereafter). Full text of the Warrahy to Compare the state are subject to change without notice. Code: AS-M12048-S6M158B 320-325 version 201906.VLEN AEG is a registered trademark used under license from AB Electrolux (publ).

TEMPERATURE CHARACTERISTICS

NOCT	44°C ± 2°C
Pmax Temp. Coefficient (γ)	-0.365 %/K
Voc Temp. Coefficient (eta)	-0.275 %/K
lsc Temp.Coefficient (a)	0.063%/K
Operating temperature	-40°C to + 85°C

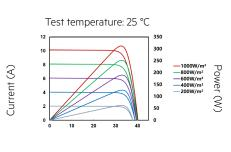
PACKING CONFIGURATION

Packing configuration	30 pcs / pallet
Loading capacity	840 pcs / 40 ft HC

WARRANTIES

Product warranty	12 years
Performance warranty	25 years, linear 4

I-V CURVES / IRRADIANCES



Voltage (V)

CONTACT US

Solar Solutions GmbH | Schneckenhofstrasse 19 | 60596 Frankfurt am Main | Germany Tel: +49 69 400 500 810 | Fax: +49 69 400 500 819 | Mail: info@aeg-industrialsolar.de www.aeg-industrialsolar.de



