# **F-MWT** Series 310-330W

# Mono PERC **Flexible Module**







IEC61215/IEC61730

### **Flexible PV Module**

🗼 Light, Thin Design

1.4mm thickness, 4.3kg weight, leading level in PV industry

# ŝ

#### **BIPV** Application

Further integrate with buildings in terms of shape and installation for **BIPV** application

### **High Reliability**

Conductive back sheet 2D encapsulation without soldering, resulted lower degradation under multiple extreme testing condition

### **Reinsurance Coverage for 25 Years**





# **Insured by LLOYD'S** \_OYD'S

### **Comprehensive Qualifications & Certifications**

- ★ ISO 9001: 2015 Quality Management System
- ★ ISO 14001: 2015 Environment Management System







# **Ultra Flexible**

### Ultra-thin silicon wafers with advanced organic polymer

encapsulation materials, minimum bending radius reach 0.25m

# Ş

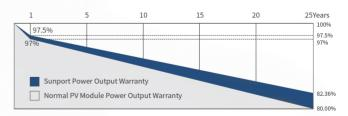
62

### **High Efficiency**

MWT back contact cell and modules with busbar-free design and higher efficiency

#### Lead Free (Pb)





%1st year degradation less than 2.5%, 25 years power output 82.36% guaranteed.

★ ISO 45001: 2018 Occupation Health Safety Management System







### **Electrical Characteristics at Standard Test Conditions(STC)**

Spec/Model	Unit	F-MWT310M60S	F-MWT315M60S	F-MWT320M60S	F-MWT325M60S	F-MWT330M60S *
Max-Power(Pm)	W	310	315	320	325	330
Power Tolerance	W			0~+5		
Max-Power Voltage(Vm)	V	32.8	33.0	33.2	33.4	33.6
Max-Power Current(Im)	А	9.45	9.55	9.64	9.73	9.82
Open-Circuit Voltage(Voc)	V	39.9	40.1	40.3	40.5	40.7
Short-Circuit Current(Isc)	А	9.83	9.90	9.99	10.08	10.2
Effective Module Efficiency(ηm	) %	20.22	20.55	20.88	21.20	21.53
Effective Module Efficiency(ηm				20.88	21.20	21.53

STC: AM=1.5, Irradiation 1000W/m<sup>2</sup>, Module Temperature 25°C \*not certified TUV

### Electrical Characteristics at Nominal Module Operating Temperature (NMOT)

Spec/Model	Unit	F-MWT310M60S	F-MWT315M60S	F-MWT320M60S	F-MWT325M60S	F-MWT330M60S
Max-Power(Pm)	W	232	236	240	244	248
Max-Power Voltage(Vm)	V	30.0	30.2	30.4	30.6	30.8
Max-Power Current(Im)	А	7.73	7.81	7.89	7.97	8.05
Open-Circuit Voltage(Voc)	V	36.5	36.6	36.7	36.8	36.9
Short-Circuit Current(lsc)	А	8.05	8.12	8.20	8.30	8.41

NMOT: Irradiation 800W/m<sup>2</sup>, Ambient temperature 20°C, Wind Speed 1m/s

# **Temperature Coefficient**

Nominal Module Operating Temperature	43±2°C
Temperature coefficient of Pmax	-0.36%/°C
Temperature coefficient of Voc	-0.28%/°C
Temperature coefficient of Isc	0.06%/°C


N NO

Cells teng. + 10 °C. Prop + 336 1 W Cells teng. + 25 °C. Prop + 336 1 W Cells teng. + 25 °C. Prop + 321 4 W Cells teng. + 40 °C. Prop + 353 2 W Cells teng. + 15 °C. Prop + 244 5 W

I-V Curves of SPP320M60S at different cell temperature

# I-V Curve

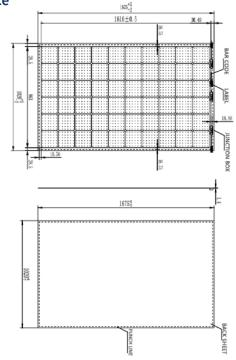
I-V Curves of SPP320M60S at different irradiance



# **Mechanical Characteristics**

Effective Module Dimension(L $\times$ W)	1598.75mmx958.75mm
Module Installation Dimension(L $\times$ W $\times$ H)	1675mmx1020mmx1.4mm
Weight	4.3 kg
Back material	Back Sheet(white, transparent, black)
Cell (quantity / material / type / dimensions)	60(10x6) / Monocrystalline / 158.75mm
Encapsulant	EVA/POE
Frame	None
Junction box(protection degree)	IP68
Cable (length/cross-section area)	Customizable / 4mm <sup>2</sup>
Connector	MC4 Compatible
Mounting Hole	Aperture 5mm

### **Module Size**



# **Operating Conditions**

Max. system voltage	DC1500V(IEC)
Max. series fuse rating	15A
Operating temperature range	-40°C~+85°C
Bending radius	>0.20m

### Package

Container Size	Quantity(pcs)	Quantity(per pallet)
40' HQ	1104	46

🕼 Fly Solartech Solutions srl. All rights reserved. Specifications included in this datasheet are subject to change without notice.