



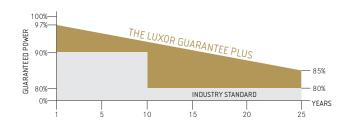






ECO LINE M72/340 - 360 W

Monocrystalline module family





Longlife tested



Selection of components



Cross-linking degree test



Power proofed



Performance surplus of 0 Wp to 6.49 Wp



Impp sorting



Safety provided



Special packing to avoid micro cracks in the cells



German warrantor

Wherever flexibility is especially sought after, this solar module is in top form. With its dimension in a 1:2 ratio, it can always be optimally arranged in every roof covering and open-field installation. Our 72-cell module portrays a positive image with plus tolerances of 0 Wp to 6.49 Wp, through exemplary energy output. This is achieved through high-quality solar cell with highest efficiency at the best possible low light behaviour.

A durable plug-in connection guarantees reliable power contact for every weather. Compatible with current assembly systems through the torsionally stiff and corrosion-free hollow-section frame made of anodised aluminium. Manufactured according to German standards each Luxor solar module is marked by a special level of durability and reliability.

| ELU LINE M72/340 - 360 W | | | | | | | |
|-------------------------------|--|--|--|--|--|--|--|
| Monocrystalline module family | Module type LX - XXXM/156-72+ XXX = Rated power Pmpp | | | | | | |
| Electrical data at STC | | | | | | | |

| Electrical data at STC | | | | | |
|-------------------------------|--------|--------|--------|--------|--------|
| Rated power Pmpp [Wp] | 340.00 | 345.00 | 350.00 | 355.00 | 360.00 |
| Pmpp range to | 346.49 | 351.49 | 356.49 | 361.49 | 366.49 |
| Rated current Impp [A] | 9.11 | 9.17 | 9.23 | 9.29 | 9.35 |
| Rated voltage Vmpp [V] | 37.31 | 37.62 | 37.94 | 38.31 | 38.57 |
| Short-circuit current Isc [A] | 9.66 | 9.71 | 9.75 | 9.80 | 9.85 |
| Open-circuit voltage Uoc [V] | 45.89 | 46.05 | 46.21 | 46.44 | 46.54 |
| Efficiency at STC | 17.52% | 17.78% | 18.05% | 18.34% | 18.58% |
| Efficiency at 200 W/m² | 16.92% | 17.15% | 17.39% | 17.66% | 17.89% |

| Electrical data at NOCT | | | | | |
|-------------------------------|--------|--------|--------|--------|--------|
| Pmpp [Wp] | 251.41 | 254.97 | 258.62 | 262.68 | 266.02 |
| Rated current Impp [A] | 7.29 | 7.34 | 7.38 | 7.43 | 7.48 |
| Rated voltage Vmpp [V] | 34.49 | 34.75 | 35.02 | 35.34 | 35.56 |
| Short-circuit current Isc [A] | 7.73 | 7.76 | 7.80 | 7.84 | 7.88 |
| Open-circuit voltage Uoc [V] | 42.42 | 42.54 | 42.66 | 42.85 | 42.91 |

Specification as per STC (Standard test conditions); irradiance 1000 W/m2 | module temperature 25°C | AM = 1,5 NOCT (nominal operating cell temperature): irradiance 800 W/m2 | wind speed 1 m/sec | temperature 20°C | @45 +/- 2°C | AM = 1,5

Limiting values

| _ | |
|----------------------------------|--|
| Max. system voltage [V] | 1000 V |
| Max. return current [I] | 15 A |
| Operating Temperature | -40 to 85°C |
| Snow-load zone ² | approval up to SLZ 3 (according to DIN 1055) |
| Max. pressure load (static) [Pa] | 5400 |
| Max. dynamic load [Pa] | 2400 |
| | |

Temperature coefficient

| Temperature coefficient | V1 | 1 [] | 1 | ΙſΕ | 1 | -0.30% | /°C | 1 0 06% | /°C | -0.40% | /°C |
|-------------------------|----|------|---|-----|---|--------|-----|---------|-----|--------|-----|
| | | | | | | | | | | | |

Specifications

| ber of cells (matrix) | 6 x 12, three strings in a row I 156 mm x 156 mm |
|---------------------------------------|--|
| ule dimensions (L x W x H)³ Weight | 1956 mm x 992 mm x 40 mm 23,2 kg |
| t-side glass | 3.2 mm hardened solar glass with low iron content |
| ne | stable, anodised aluminium frame in a hollow-section design |
| tion Box | At least IP65 |
| е | 4 mm² solar cable, cable length 1.3 m |
| es | 3 Schottky Diodes 15A/45V |
| nectors | MC4 or equivalent (IP67) |
| test (max. hailstorm) | ø 45 mm ∣ impact velocity 23 m/s ≙ 83 km/h |
| t-side glass ne tion Box e es nectors | 3.2 mm hardened solar glass with low iron content stable, anodised aluminium frame in a hollow-section design At least IP65 4 mm² solar cable, cable length 1.3 m 3 Schottky Diodes 15A/45V MC4 or equivalent (IP67) |

The specifications and average values can vary slightly. What is important is the corresponding data of the individual measure $ment. \ Specifications \ are \ subject \ to \ change \ without \ notice. \ Measurement \ tolerance: \ rated \ power \ +/-\ 3\ \%, \ other \ values \ +/-\ 10\ \%,$ all information in this data sheet corresponds to DIN 50380. A potential light-induced degradation of the power after commissioning is not considered here, other information can be found in the installation guidelines.

- 1 The specific warranty conditions are given under www.luxor-solar.com/download.htm
- 2 For standing installation

Luxor, your specialised company

- 3 Tolerance L/W = \pm /- 3 mm, H = the dimensions given in the order confirmation will be decisive
- 4 Location on request

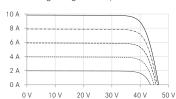
D 🕕 926

Back - / Front -/ Side view³

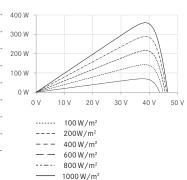
- A: 4 x drainage 10*10 mm
- B: 8 x ventilation aperture 3*7 mm
- C: 8 x mounting hole 4 d = 7 mm
- D: 2 x earthing d = 2 mm

Electrical characteristics

UI-diagram e.g. LX-360M/156-72+



UP-diagram e.g. LX-360M/156-72+



Guidelines: 2006/95/EG-2006/95/EC,89/336/EWG-89/336/EEC,93/68/EWG-93/68/EEC







