LP 60 VH Prepress Technology Baler



The baler

- · Robust design with highest possible reliability.
- · User and service friendly.
- · Optimized bale size and big feed opening.
- Unique pressure control of friction channel by means of two heavy duty pulling cylinders.
- · All exposed zones in high-tensile steel.
- · Press chamber floor in 20 mm high-tensile steel.
- Exchangeable high-tensile steel plates in press chamber and friction channel (option).
- · Friction channel in compact design for reduced wastage.
- · Main press top and bottom with cam design for better sealing.
- $\boldsymbol{\cdot}$ Main press rolling on four heavy-duty wheels guided on wear rails.
- · Main press with sturdy wear blocks on sides and top.
- · Heavy duty bearings for the pre-press shaft.
- Detection system of the pre-press position during operation to secure a safe interlock of inspection hatches and protection covers.

The pre-press technology

- Ensures that the material always produces a constant counter pressure in the main press chamber.
- Up to 50 % lower energy consumption compared to a baler without prepress.
- No knives on the main ram, no risk for material jamming between knives and press plate.
- · All of the press force utilized for material compaction.
- Increased volume capacity of the machine; the number of prepressing operations may be determined depending on the material to be baled.
- · Guarantees an even density throughout the bale = square bales.
- $\boldsymbol{\cdot}$ Makes it possible to bale big size material without using a shredder.
- · Makes it possible to bale most recyclables to dense, square bales.
- · Low service and maintenance costs.

The hydraulics

- · Main drive motor 37, 45 or 55 kW.
- · Oil level control system.
- Oil temperature transmitter oil temperature indicated on control panel screen.
- · Oil cooler.
- · Oil heater (optional).

The strapping

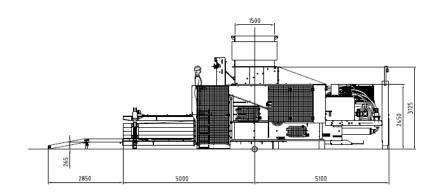
- · Strapping system with five vertical needles.
- Simple and reliable twisting unit with an eccentric drive, service friendly, easy access.
- The number of twistings and twisting force adjustable for an optimized relation between wire consumption and stability of the ready bale.
- Very short pigtails (wire ends) no waste of wire.
- · Wire guiding system for big wire coils.
- An additional strapping unit with three horizontal wires for maximum bale weight when baling PET bottles and other expandable materials (option).

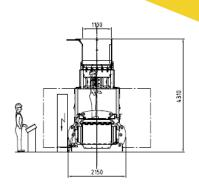
The control system

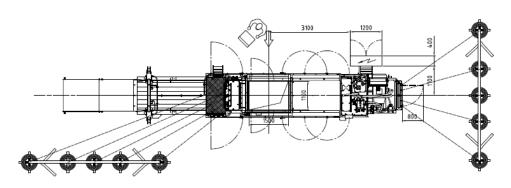
- PREMI 2.0 HMI Interface system with a fixed Internet connection for operation control and monitoring, presetting of 20 baling programmes.
- Easy operation with a I2" colour Touch Screen
- Quick couplings for quick and safe installation
- · A photocell system for baler and conveyor control

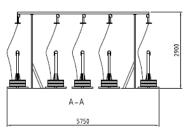
LP 60 VH Dimensions

Presona®









Technical Data		LP 60 VHI	LP 60 VH2	LP 60 VH3
Theoretical volume capacity	m³/h	800	1040	1170
Max volume capacity	m³/h	350	450	520
Weight capacity*	t/h	8 - 19	9 - 25	II - 28
Feed opening L x W	mm	1500 x 1100	1500 x 1100	1500 x 1100
Bale size H x W (Length variable)	mm	750 x II00	750 x 1100	750 - 1100
Bale weight	kg/m³	420 - 570	420 - 570	420 - 570
No. of vertical strapping wires		5	5	5
Press force pre-press	t	25	25	25
Press force main press	t	60	60	60
Specific pressure	N/cm ²	73	73	73
Max oil pressure	Bar	265	265	265
Oil tank capacity	Litres	1000	1000	1000
Electric motor	kW	37	45	55
Oil cooler	kW	3,0 + 0,37	3,0 + 0,37	3,0 + 0,37
Machine weight	t	~ 20	~ 20	~ 20

^{*} At a material pre-bale density of 30 - IOO Kg/m³

Performance rates and bale densities are subject to moisture, material pre-bale densities, feed rate and other variables when baling.

As part of our continuous product development, specifications are subject to change without notice.

Presona AB, PO Box 63, SE-273 22 Tomelilla, Sweden Tel: **+46 (0) 417 19900**

Email: sales@presona.com www.presona.com