Side-EjectHorizontal Baler



Switch
recyclables
without
contamination
and maximize
the value of your
product

Minimize spillage between bales and reduce the need to "double handle" materials

Remove finished bales quickly and automatically to improve efficiency

Front bale tie off saves valuable floor space and eliminates trips behind the baler





RECYCLING SOLUTIONS

Marathon's patented line of Side-Eject Horizontal Balers are uniquely engineered to maximize productivity. They include many features not found on conventional closed-end balers.

Side-Eject Horizontal Baler

- Increased product value by eliminating contamination between bales as the operator changes materials being processed.
- Maximum bale weights with Marathon's Bale Made Indicator, which signals the bale is finished. No time consuming "flag pole" or manual measuring device to compromise bale quality.
- Marathon's exclusive front bale tie-off system allows
 the operator to quickly direct tie wires around the bale
 from the front of the baler. This eliminates the need to go
 behind the baler and loosen hanging wires that drag as a
 bale is made.
- Eliminates spillage commonly found with conventional balers. No need to "double handle" materials being processed.
- Remove each bale from the bale chamber quickly and easily with Marathon's patented Side-Eject feature and Bale Server Island. Unlike conventional balers that require an operator and forklift to free the bale from the end of the bale chamber, Marathon's Side-Eject design provides consistent and complete bale ejection every time



RECYCLING SOLUTIONS




The chute feed hopper with inspection door and interlock switch will accommodate pneumatic, gravity, or conveyor feeding systems



Marathon's advanced power pack is designed so that all the valves are contained in a single manifold, which minimizes the number of hose connections.



Spring loaded container dogs are located on each side of the bale chamber to produce superior spring back control of materials being processed.



Bolt-on adjustable and replaceable shear blades cut material as a bale is made and minimize problems associated with irregular bales sizes. This makes bales easier to tie and stack.



Marathon's Side-Eject Balers feature a hydraulic door latch standard on all models.



The programmable controller allows for customized programs to better meet customer needs. The controller eliminates the need for relays and timers that take up valuable panel space. All electrical components are UL and CUL listed.

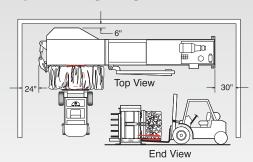
Marathon's Patented Automatic Side Ejection Features Seamless Push Button Operation

Pressure is relieved from the bale in three directions to achieve positive and complete bale ejection from the chamber.

This advanced method of bale ejection begins by activating the "Home" button, which causes the platen to retract to a pre-set location relieving the end force on the bale. The operator then opens the chamber door, which relieves side force and automatically unlocks the hinged upper section of the chamber to relieve vertical force on the bale.

With pressure on the bale effectively relieved from all directions, a hydraulic powered Server Island, located on the floor of the bale chamber, quickly and completely pushes the bale out of the chamber. The Server Island functions as a pallet, eliminating costly construction of permanent guide islands. After the bale is removed with a forklift or pallet jack, the Server Island is retracted—saving valuable space.

Space-saving design



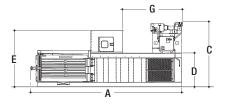
Install Marathon's Side-Eject Baler against a wall or in a tight space. Minimal floor space is needed for operation due to the unique front baler tie-off feature and side-eject design.

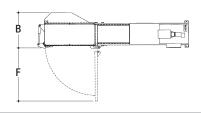


RECYCLING SOLUTIONS

Side Eject Horizontal Baler

Specifications	SE-504842-830	SE-504242-830	SE-503042-830	SE-503042-720	SE-604842-830	SE-504230-950A UBC	SE-503042-950A UBC
Bale Length	72"	72"	72"	72"	72"	60"	60"
	1829mm	1829mm	1829mm	1829mm	1829mm	1524mm	1524mm
Bale Width x Height	48"x42"	42"x42"	30"x42"	30"x42"	48"x42"	42"x30"	30"x42"
	1219mm x 1067mm	1067mm x 1067mm	762mm x 1067mm	762mm x 1067mm	762mm x 1067mm	1067mm x 762mm	762mm x 1067mm
Clear Top Opening	50"x46"	50"x40"	50"x28"	50"x28"	60"x48"	50"x40"	50"x28"
	1270mm x 1168mm	1270mm x 1016mm	1270mm x 711mm	1270mm x 711mm	1524mm x 1219mm	1270mm x 1016mm	1270mm x 711mm
Bale Weight (OCC)	1800-2000 lbs.	1600-1800 lbs.	1300-1500 lbs.	1200-1400 lbs.	Up to 2,000 lbs.	Up to 650 lbs.	Up to 650 lbs.
	817-907 kg	726-817 kg	590-680 kg	544-635 kg	Up to 907 kg	Up to 295 kg	Up to 295 kg
Performance							
Cycle Time (empty)	20 sec.	20 sec.	20 sec.	21 sec.	22 sec.	21 sec.	21 sec
Platen Force	125,700 lbs.	125,700 lbs.	125,700 lbs.	96,200 lbs.	125,700 lbs.	159,000 lbs.	159,000 lbs.
	559.14 kN	559.14 kN	559.14 kN	427.92 kN	559.14 kN	707.26 kN	707.26 kN
Platen Pressure	63.9 psi	73.0 psi	102.2 psi	78.2 psi	64 psi	133 psi	133 psi
	440.6 kPa	503.3 kPa	704.7 kPa	539.2 kPa	440.6 kPa	917 kPa	917 kPa
Penetration	16"	16"	16"	16"	16"	16"	16"
	406mm	406mm	406mm	406mm	406mm	406mm	406mm
Weight	20,300 lbs.	18,600 lbs.	16,000 lbs.	15,900 lbs.	20,900 lbs.	17,000 lbs.	21,000 lbs.
	9208 kg	8437 kg	7257 kg	7212 kg	9480 kg	7711 kg	9526 kg
Electrical Equipment							
Electrical Motor	30 hp	30 hp	30 hp	20 hp	30 hp	50 hp	50 hp
3/60-208/230/460	22.4 kW	22.4 kW	22.4 kW	14.9 kW	22.4 kW	37.3 kW	37.3 kW
Electrical Control Voltage	120 VAC	120 VAC	120 VAC	120 VAC	120 VAC	120 VAC	120 VAC
UL® and CUL® listed							
Hydraulic Equipment							
Pump Type	Vane	Vane	Vane	Vane	Vane	Vane	Vane
Pump Capacity	75 gpm	75 gpm	75 gpm	50 gpm	75 gpm	94 gpm	94 gpm
	284 lit/min	284 lit/min	284 lit/min	189 lit/min	284 lit/min	356 lit/min	356 lit/min
Operating Pressure	2500 psi	2500 psi	2500 psi	2500 psi	2500 psi	2500 psi	2500 psi
	172 bar	172 bar	172 bar	172 bar	172 bar	172 bar	172 bar
Reservoir	150 gal.	150 gal.	150 gal.	150 gal.	150 gal.	200 gal.	200 gal.
	568 lit.	568 lit.	568 lit.	568 lit.	568 lit.	757 lit.	757 lit.
Hydraulic Cylinder (Bore)	8"	8"	8"	7"	8"	9"	9"
	203mm	203mm	203mm	178mm	203mm	229mm	229mm
Hydraulic Cylinder (Rod)	4.5"	4.5"	4.5"	4.5"	4.5"	6"	6"
	114mm	114mm	114mm	114mm	114mm	152mm	152mm
Hydraulic Cylinder (Stroke)	68"	68"	68"	68"	78"	78"	78"
	1727mm	1727mm	1727mm	1727mm	1981mm	1981mm	1981mm





Dimensions	A	В	C	D	E	F	G
SE-504842-830	20'-10" (6350mm)	77" (1956mm)	103 1/2" (2628mm)	55 3/16" (1402mm)	92" (2337mm)	87" (2210mm)	97" (2464mm)
SE-504242-830	20'-10" (6350mm)	71" (1803mm)	103 1/2" (2628mm)	55 3/16" (1402mm)	92" (2337mm)	87" (2210mm)	97" (2464mm)
SE-503042-830	20'-10" (6350mm)	59" (1499mm)	103 1/2" (2628mm)	55 3/16" (1402mm)	92" (2337mm)	87" (2210mm)	97" (2464mm)
SE-503042-720	20'-10" (6350mm)	59" (1499mm)	103 1/2" (2628mm)	55 3/16" (1402mm)	92" (2337mm)	87" (2210mm)	97" (2464mm)
SE-604842-830	22'-5" (6833mm)	77" (1956mm)	103 1/2" (2628mm)	55 3/16" (1402mm)	92" (2337mm)	87" (2184mm)	97" (2464mm)
SE-503042-950A UBC	21'-1" (6426mm)	59" (1499mm)	105" (2667mm)	55" (1397mm)	92" (2337mm)	74" (2184mm)	97" (2464mm)
SE-504230-950A UBC	21'-1" (6426mm)	71" (1803mm)	93" (2362mm)	43" (1092mm)	80" (2032mm)	74" (2184mm)	97" (2464mm)

Rental and Leasing **Programs Available**

For detailed specifications, recommendations, or free economic studies comparing various systems, contact Marathon Customer Care at

1-800-633-8974.

Authorized Dealer:



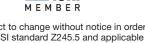
Marathon Equipment Company P.O. Box 1798 Vernon, AL 35592-1798

www.marathonequipment.com

NJPA Contract #060612-ESG











Environmental

Pictures in this literature are illustrative only. Specifications are subject to change without notice in order to accommodate improvements to the equipment. Complies with ANSI standard Z245.5 and applicable OSHA Regulations. Program. Products must be used with safe practice and in accordance with said regulations and standards.