


TECHNICAL SPECIFICATIONS

Double-Shaft Shredder ZD6





General Characteristics:

Type: ZD6

Crushing Chamber: 600x450 mmFeeding Hopper Size: 1000x1000 mm

Number of Rotor Knives: 12 pcs
Knife Thickness: 50 mm
Knife Material: Cr12MoV
Motor Power: 18.5-22 kW
Shaft Speed: 30 rpm
Rotor diameter: 300 mm
Capacity: 200-350 kg/h

Knives:

- Tempered steel type Cr12MoV for stationary and rotor knives.
- Heat-treated to 60 HRC.
- All surfaces are precision grounded.

Control System:

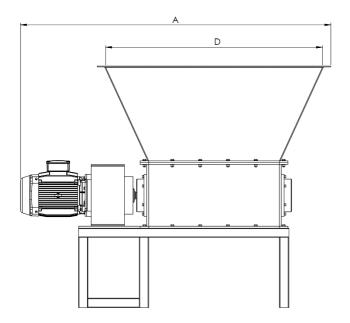
PLC control

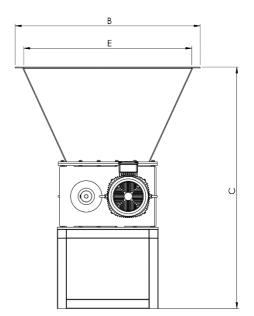






Dimensions:





Α	В	С	D	E	weight
2300 mm	1100 mm	2200 mm	1000 mm	1000 mm	2200 kg

Copyright © 2018 BOMAC Industries. All rights reserved.